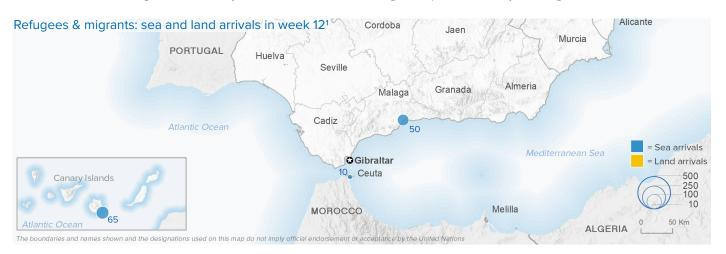


### SPAIN Weekly snapshot - Week 12 (16 - 22 Mar 2020)

The charts below are based on figures from the Ministry of Interior and UNHCR estimates. All figures are provisional and subject to change



# Total Sea and Land 5,358 Arrivals as of 22 Mar 2020<sup>2</sup> Dif. 2019

124
Arrivals Week 12<sup>1</sup>

Dif. last week: -53% Dif. 2019: -45%

Avg. daily arrivals Week 12<sup>1</sup>
Dif. 2019: -45%

255
Avg. weekly arrivals in Mar so far¹
Dif. 2019: +13%

## 4,241 Arrivals as of 22 Mar 2020<sup>2</sup>

-22% Dif. 2019

Sea

Arrivals Week 12<sup>1</sup>
Dif. last week: -43%
Dif. 2019: -3%

Avg. daily arrivals Week 12<sup>1</sup>
Dif. 2019: -3%

Avg. weekly arrivals in Mar so far<sup>1</sup>
Dif. 2019: +66%

#### Land (Ceuta & Melilla)

**1,117**Arrivals as of 22 Mar 2020<sup>2</sup>

-10% Dif. 2019

Arrivals Week 12<sup>1</sup>
Dif. last week: -100%
Dif. 2019: -100%

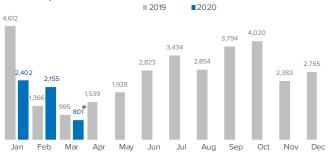
Avg. daily arrivals Week 12<sup>1</sup>
Dif. 2019: -100%

Avg. weekly arrivals in Mar so far<sup>1</sup>
Dif. 2019: -57%

#### Sea and land arrivals during the last five weeks<sup>1</sup>

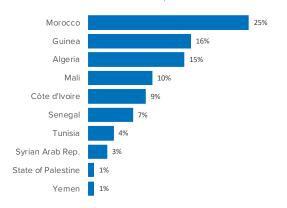


#### Arrivals per month<sup>2</sup>

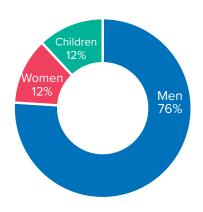


\*as of 22 Mar

Most common nationalities, Jan - Dec 2019<sup>2</sup>



#### Demographic breakdown, Jan - Dec 2019<sup>2</sup>



#### UNHCR / Mar 24 2020