

RRSEE - Asylum Statistics - Summary of key trends observed

As of 31 October 2019

2018-2019 Key figures

10K

New Applications in 2018

9447

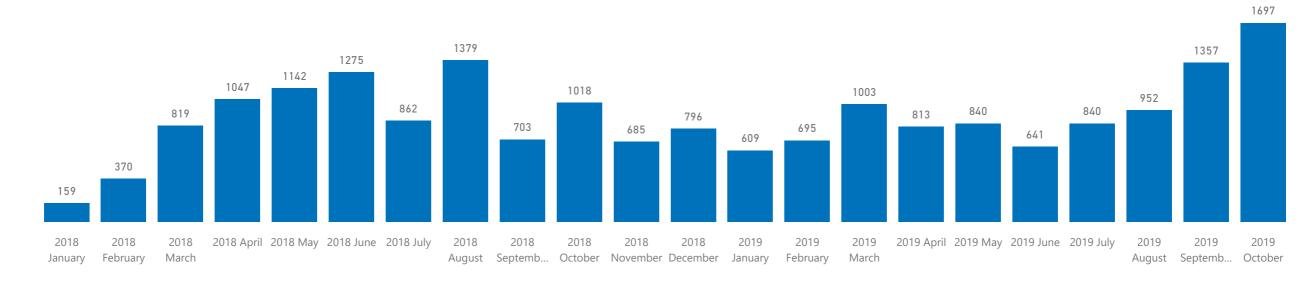
New Applications in 2019

85 Recognized Refugees in 2018

41
Recognized
Refugees in 2019

Monthly applications since 2018

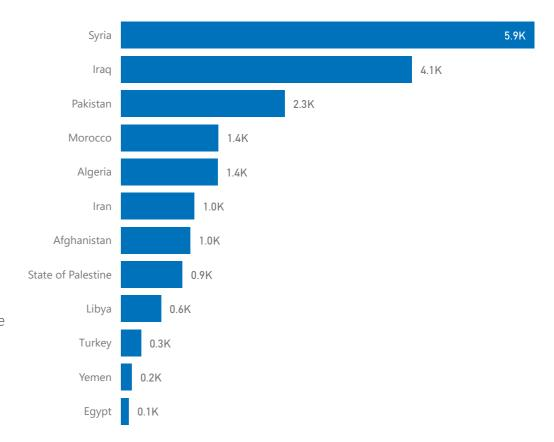
Applications by Year and Month



Summary of key trends observed

- Latest data available to UNHCR RR SEE indicate that the overall number of submitted asylum applications in the South-East Europe (Albania, Bosnia and Herzegovina, Kosovo*, Montenegro, North Macedonia, Serbia) increased by 25% compared to September. This different is mainly due to Bosnia and Herzegovina applications. At the same time the overall number of recorded arrivals has increased by 4.6% in the region compared to September. Lower number of reported intentions to apply for asylum in comparison with the number of applications continues to increase. This would indicate that perceptions of prospective asylum-seekers on integration opportunities, as well as on rather lengthy waiting period for the first instance governmental decisions on asylum are possibly adversely affecting their decisions to pursue asylum avenues in the SEE Region and instead continue to move onwards and abandon their asylumclaims at the very beginning of the asylum application process.
- Latest data reveal different and increasing dynamics when it comes to correlation between the numbers of expressions to seek asylum versus actual numbers of lodged applications. Important to observe is that only 6% of the intentions are converted to actual asylum applications, this proportion is decreasing mainly due to the increasing of number of intentions. It is important to analyse and compare this continuing trend with the relevant data on the asylum decisions and their respective grounds once available, at the end of the year.
- Current asylum processing trend analysis indicate that out of the total of 9447 applications for asylum, only 224 first instance decisions have been reached (only 2.4% of the overall number of applications) in 2019. At the same time, it is important to observe that out of this limited number of decisions, only 18.3% of them correlate to granting the refugee status (only in Montenegro, Serbia and Kosovo*), while 49.5% applications have been rejected.
- The total number of pending decisions recorded stands at above 1359. As the majority of applications have been closed, mainly due to the applicant having absconded the asylum procedure. It is important to note that in November no cases were granted refugee or with subsidiary protection status in the region.
- Age, gender and vulnerability indicate that number of applications by female asylum seekers represents 23.5% of total applications. This is stable compared to September. The September trend analysis indicates some 497 children (only 62 UASC) among applicants. The increased number children applicants (+29%) in October indicate that more families are seeking asylum in the SEE Region and that majority of them originate from Middle East.

Applications in 2018-2019 by country of origin



Kosovo*: Designations of Kosovo* are without prejudice to positions on status, and are in line with the United Nations Security Council Resolution 1244 (1999). Data source: SEE Regional Asylum Statistics and UNHCR data available at https://popstats.unhcr.org. For further information or any questions concerning this factsheet please contact: Gabriel MATHIEU, mathieu@unhcr.org In most cases, data for this factsheet is provided by country level governmental institutions. Retroactive changes in data may occur.

RRSEE - Asylum Statistics - 2019 Trends Analysis

As of 31 October 2019

2019

Key figures

9447
New
Applications
of which:

236
Unaccompanied
or separated
children*

41
Recognized
Refugees

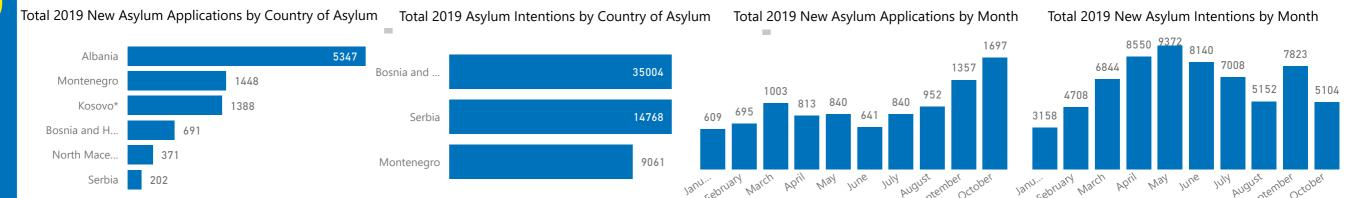
72 Subsidiary Protection

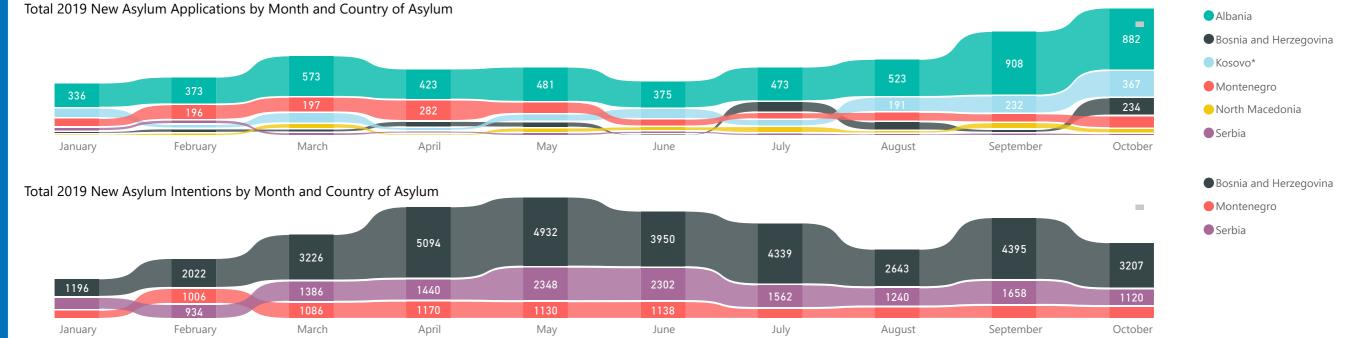
111 Rejected

2911 Closed cases

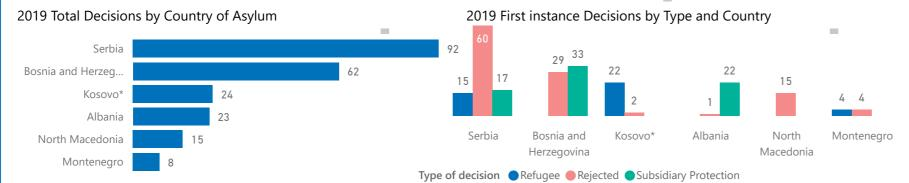
*disaggregated figures by age/gender are not always available

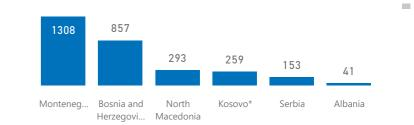
2019 New Applications Regional Trends





2019 First Instance Decisions Trends





2019 Total Otherwise Closed Applications by Country

Kosovo*: Designations of Kosovo* are without prejudice to positions on status, and are in line with the United Nations Security Council Resolution 1244 (1999).

Data source: SEE Regional Asylum Statistics and UNHCR data available at https://popstats.unhcr.org. For further information or any questions concerning this factsheet please contact: Gabriel Mathieu, mathieu@unhcr.org

In most cases, data for this factsheet is provided by country level governmental institutions. Retroactive changes in data may occur.

RRSEE - Asylum Statistics - Monthly Analysis

As of 31 October 2019

October 2019 Key figures*

1697

New Applications





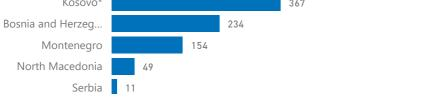
61
Unaccompanied or separated child(ren)

*disaggregated figures by age/gender are not always available

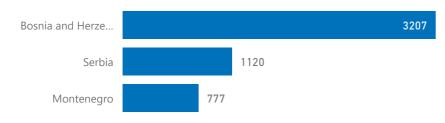
Monthly New Applications



Monthly New Asylum Applications by Country of Asylum



Monthly New Intentions to Seek Asylum by Reporting Country



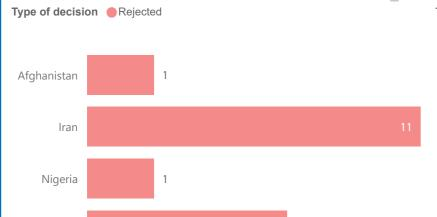
Monthly First Instance Decisions

Monthly Decisions by Type of Decision

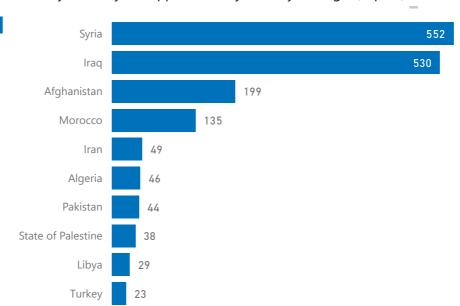


Monthly Type of Decisions by Nationality

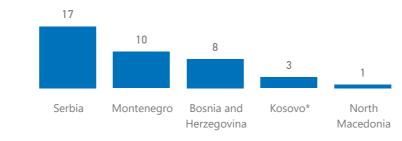
Pakistan



Monthly New Asylum Applications by Country of Origin (Top 10)



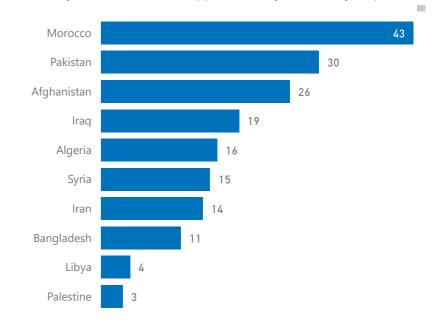
Monthly Interviews by Country of Asylum



Monthly Decisions by Country of Asylum and Type of Decision



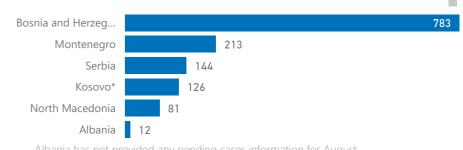
Monthly Otherwise Closed Applications by Nationality (Top 10)



Average Lenght of Procedure (days) by Country



Total Pending Asylum Applications by Country of Asylum



Albania has not provided any pending cases information for August

Kosovo*: Designations of Kosovo* are without prejudice to positions on status, and are in line with the United Nations Security Council Resolution 1244 (1999).

Data source: SEE Regional Asylum Statistics and UNHCR data available at https://popstats.unhcr.org. For further information or any questions concerning this factsheet please contact: Gabriel MATHIEU, mathieu@unhcr.org

In most cases, data for this factsheet is provided by country level governmental institutions. Retroactive changes in data may occur.