

Somalia

1 - 30 September 2019

In September, 31,000 new internal displacements were monitored by the UNHCR-led Protection and Returns Monitoring Network (PRMN). Of the 302,000 new displacements monitored year-todate, drivers include conflict and insecurity (157,000), drought-related (126,000), floods (7,000) and other reasons (12,000).

35,523

refugees & asylum-seekers

As of the reporting month, there were 35,523

Somalia, mainly from Ethiopia (17,485 asylum seekers and 4,127 refugees) and Yemen (49

refugees and asylum-seekers registered in

asylum seekers and 13,243 refugees). 619

Region Ethiopia Yemen

5,990

1,582

848

226

158

33

16

1

0

0

0

5

21,612

Woq. Galbeed

Bari Nugaal

Mudug

Togdheer

Sanaag

Banadir

Middle Shabelle

Lower Shabelle

Lower Juba

Awdal

Sool

Other

TOTAL

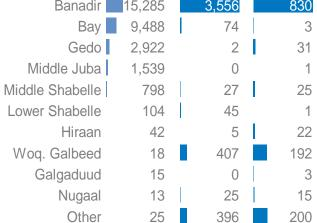
During September, the main driver for new displacement was conflict or insecurity (16,000) affecting many regions. Ongoing military operations continue to lead new displacement within and from Lower Shabelle (11,000) while clan conflicts in Laas Caanood district of Sool region have displaced some 1,000 people in the month.

790,624

refugee returnees (2014 - 2019)

Since December 2014, 90,624 Somali refugees have voluntarily returned to Somalia with UNHCR assistance from different countries of asylum including Kenya, Yemen, Djibouti, Libya, Sudan and Eritrea. In addition, some 38,000 Somalis were monitored as arriving from Yemen since

persons were from other countries including Syria (266), Tanzania (122), Eritrea (100) among others. March 2015. Other Region Kenya Yemen Lower Juba 54.372 17 126 30 Banadir 15,285 830 4 Bay 74 9,488 3 0 2,922 2 31 Gedo 37 0 Middle Juba 1,539 1 0



84,621

4,554

1,449

75,297

7,543

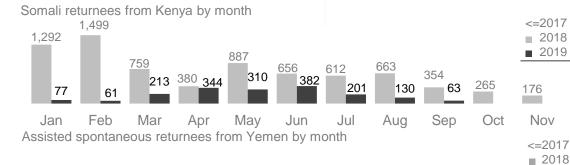
1,781

84,621

Dec

814

2,591



Other

8

0

0

1

0

0

TOTAL

619

136

6,410

2,858

151

6

142

66

189

9

13

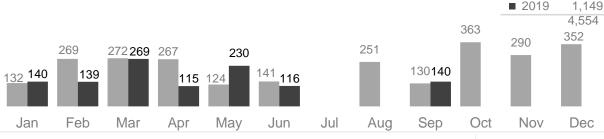
7

4

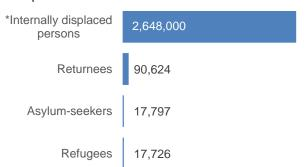
13,292

149

3,288

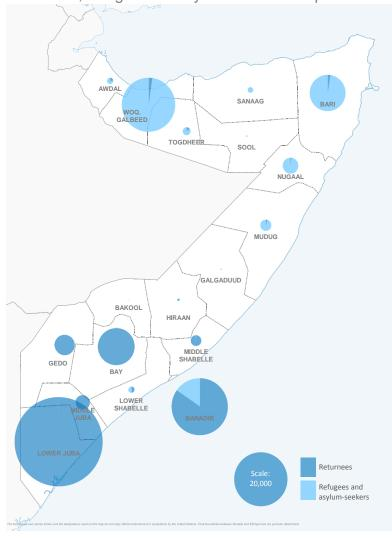


Population of concern

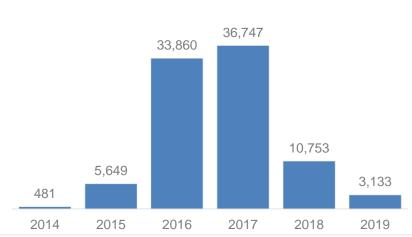


*Estimated internally displaced persons as of 31 July 2018 (Source: Information Management Working Group)

Returnees, refugee and asylum seekers map



Number of returnees (with assistance from UNHCR) since 2014

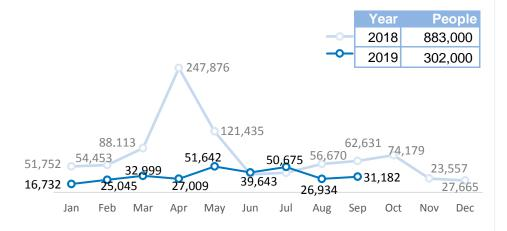


Conflict/Insecurity

Somalia Internal DISPLACEMENT

Displacements monitored by UNHCR Protection and Return Monitoring Network (PRMN)

Monthly internal displacement (2018-2019)



2019 displacement reasons

Conflict/Insecurity	157,000						
Drought related	126,000						
Other	12,000						
Flood	7,000						
Total	302,000						
2019 top arrival regions							
Banadir	79,000						
Bay	35,000						
Bakool	34,000						
Middle Shabelle	18,000						
Galgaduud	16,000						
Lower Juba	16,000						
Sanaag	15,000						
Lower Shabelle	14,000						
Other	75,000						

Total

302,000

September 2019 displacement reasons

16,000

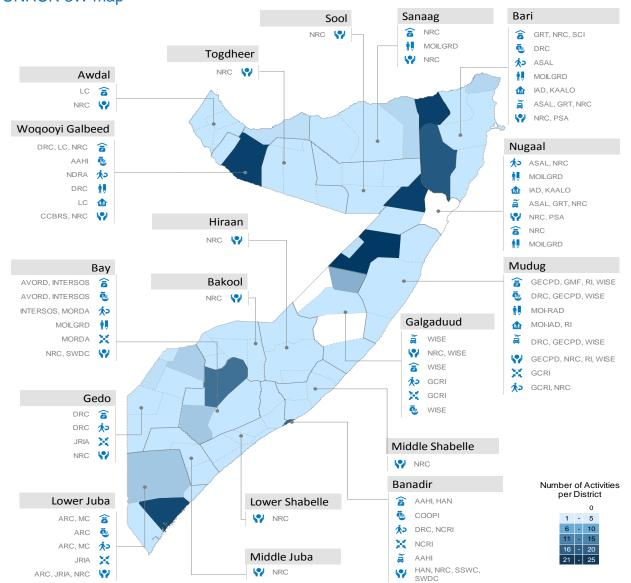
Drought related 14,000 Other 1,000 Flood Total 31,000 September 2019 top arrival regions Banadir 11.000 Bakool 3,000 Bay 3,000 Lower Juba 2,000

Sanaag Bari 2,000 Awdal 2,000 Sool 1,000 Other 5,000 Total 31,000



Somalia

UNHCR 3W map



Number of activities by region and category

			次マ	Ì ■		**	À	
Awdal	1							3
Bakool								5
Banadir	7	3	1			1	1	5
Bari	9	4	1	9	4		4	16
Bay	9	3	1			1		9
Galgaduud							1	9
Gedo	1		1			2		6
Hiraan								3
Juba Dhexe								3
Juba Hoose	11		1			2		12
Mudug	6	2		2	3		3	12
Nugaal	4	2	2	2	4		2	7
Sanaag	1			1				3
Shabelle Dhexe								4
Shabelle Hoose								7
Sool								4
Togdheer								4
Woqooyi Galbeed	6	2	2	1	3			11

	Category	Sub-Category
â	BASIC NEEDS AND ESSENTIAL SERVICES	Water, Transport, Cash Grants, Core Relief Items, Education, Health
** **	LEADERSHIP, COORDINATION AND PARTNERSHIPS	Cluster Coordination - Protection, Shelter, CCCM
À	LOGISTICS AND OPERATIONS SUPPORT	PDM, Warehouse Management, Transport
1	FAVOURABLE PROTECTION ENVIRONMENT	Facility Rehabilitation, Equipment, Peaceful Coexistence
∱	FAIR PROTECTION PROCESSES AND DOCUMENTATION	Registration, Profiling, Civil Documentation
ķο	DURABLE SOLUTIONS	Return Assistance, Transit Center, Counseling
*	SECURITY FROM VIOLENCE AND EXPLOITATION	Legal Protection, SGBV Prevention & Response, Material Assistance, PRMN
	COMMUNITY EMPOWERMENT, SELF RELIANCE AND SELF MANAGEMENT	Cash Grants, Employment, Business, Vocational Training

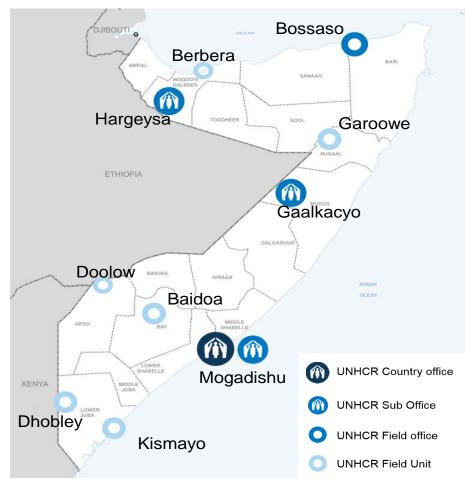
UNHCR Presence

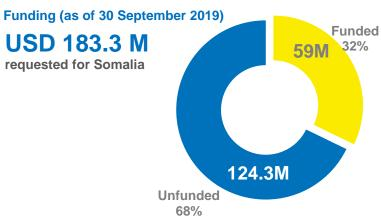
Staff

- 108 National Staff47 International Staff
- 25 Affiliate Workforce

Offices

- 1 Country Office in Mogadishu
- **3** Sub-Offices in Gaalkacyo, Hargeysa and Mogadishu
- 1 Field Office in Bossaso
- 6 Field Units in Baidoa, Dhobley, Garoowe, Kismayo, Berbera and Doolow
- 1 Support Office in Nairobi





UNEARMARKED CONTRIBUTIONS | USD

Sweden 99.8 million | Norway 44.5 million | Netherlands 37.5 million | Private donors Spain 54.5 million | United Kingdom 31.7 million | Germany 26.7 million | Denmark 24.4 million | Private donors Republic of Korea 27.6 million | Switzerland 15.1 million | France 14 million | Private donors Japan 14.2 million | Ireland 10.2 million

Algeria | Argentina | Australia | Austria | Azerbaijan | Belgium | Canada | Costa Rica | Estonia | Iceland | Indonesia | Kuwait | Malta | Monaco | Montenegro | New Zealand | Peru | Philippines | Qatar | Republic of Korea | Russian Federation | Saudi Arabia | Serbia | Singapore | Slovakia | Sri Lanka | Thailand | United Arab Emirates | Uruguay | Private donors

OTHER SOFTLY EARMARKED CONTRIBUTIONS | USD

United States of America 54.3 million | Germany 7.1 million | Canada 4.6 million | Private donors Australia 9.1 million

Contact

Johann Siffointe, Representative, Somalia siffoint@unhcr.org, Cell: +252 616 141 315, Cell: +254 731 688 141

Links

Somalia: Global Focus - Somalia: Information sharing portal - UNHCR Somalia - @UNHCRSom - Facebook: UNHCR Somalia - Somalia internal displacement

UNHCR is grateful for the generous contributions of donors who have directly contributed to the UNHCR Somalia operation in 2019





















Print date: 9 October 2019 Sources: UNHCR, UNDP Author: UNHCR Somalia