Total Active Registered Persons Of Concern

745,110



622,076 83.5%



123,034 16.5%

Standard Age and Gender								
Age	0-4	5-11	12-17	18-35	36-59	60+	Total	%
Female	50,213	74,205	48,349	106,382	68,328	19,082	366,559	49.2%
Male	53,112	78,536	50,969	115,315	66,020	14,599	378,551	50.8%
Total	103,325	152,741	99,318	221,697	134,348	33,681	745,110	100%
	13.9%	20.5%	13.3%	29.8%	18.0%	4.5%		

Processed using **Awaiting Biome Processing** 14%

Biometric Statistics (IRIS)

Origion Country*				
SYR	654,568	87.8%		
IRQ	67,266	9.0%		
YEM	14,730	2.0%		
SUD	6,116	0.8%		
SOM	743	0.1%		
Other**	1,687	0.2%		

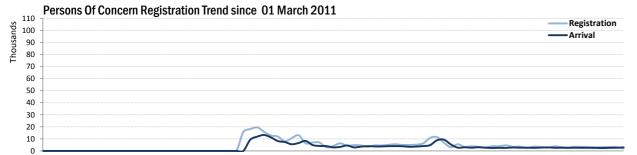
	Registration Trend	
2011	134,990	11.6%
2012	675,234	58.1%
2013	15,699	1.4%
2014	133,013	11.4%
2015	57,260	4.9%
2016	66,655	5.7%
2017	40,879	3.5%
2018	37,993	3.3%
2019	16,776	1.4%

Specific Needs				
Serious medical condition	68,741	9.2%		
Specific legal and physical protection needs	35,388	4.7%		
Child at risk	33,573	4.5%		
Disability	27,867	3.7%		
Single parent	19,236	2.6%		
Woman at risk	16,171	2.2%		
Older person at risk	7,026	0.9%		
Unaccompanied or separated child	2,692	0.4%		
Individuals with Specific Needs	150,986	20.3%		
Total	210,694	28.3%		

^{*} An individual can have more than one specific need

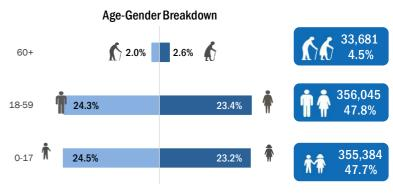
Arrivals				
Pre-2011	26,606	3.6%		
2011	24,557	3.3%		
2012	155,445	20.9%		
2013	260,845	35.0%		
2014	78,608	10.5%		
2015	25,412	3.4%		
2016	34,396	4.6%		
2017	10,829	1.5%		
2018	10,461	1.4%		
2019	1,109	0.1%		

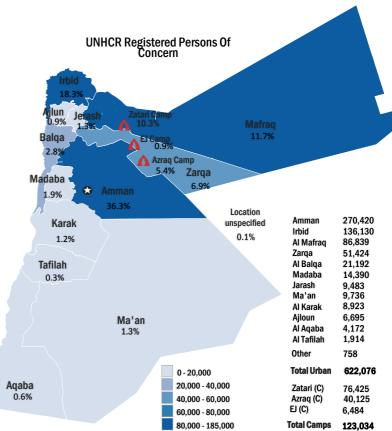
^{*} The new arrivals excludes newborn babies who will be represented under the registration trend.



Apr-12 Aug-12 Dec-12 Apr-13 Aug-13 Dec-13 Apr-14 Aug-14 Dec-14 Apr-15 Aug-15 Dec-15 Apr-16 Aug-16 Dec-16 Apr-17 Aug-17 Dec-17 Apr-18 Aug-18 Dec-18 Apr-19

UNHCR Jordan





^{*} Coloured map only reflects refugees living outside camps.

Interagency Portal: http://data.unhcr.org/Syrianrefugees UNHCR on the web: http://www.unhcr.jo; http://www.unhcr.org UNHCR on Social network: http://www.facebook.com/UNHCRJordan; http://twitter.com/ZaatariCamp

^{*} Total nationalities represented in this report equal to 57 nationality.

^{**} Other nationalities include among others (ARE,LBY,LEB,ETH, RUS....)