Activity Mapping

(as of 30 September 2019)

Key figures

46
Partners

16,197 Activities

A 36 Camps & Settlements

Partner breakdown

24 International partners

20 National partners

2UN

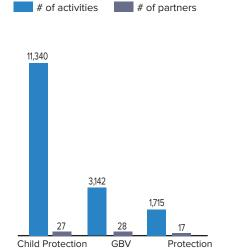
Activity breakdown

14,600Ongoing activities

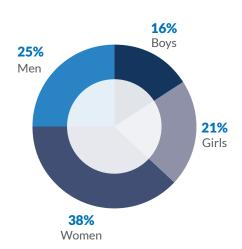
619
Planned activities
(with secured funding)

978Completed activities

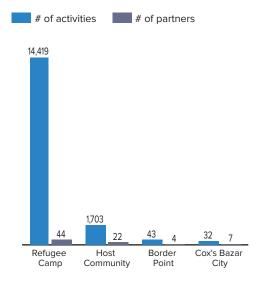
of activities and partners per sub-sector



Age of beneficiaries



of activities and partners per site



Breakdown of beneficiaries per sub-sector

