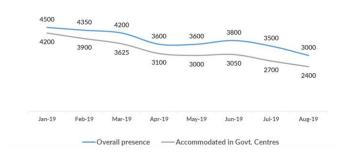


# Serbia

## August 2019

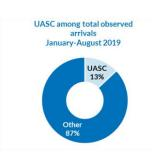
## Asylum-seekers and migrants - presence and shelter



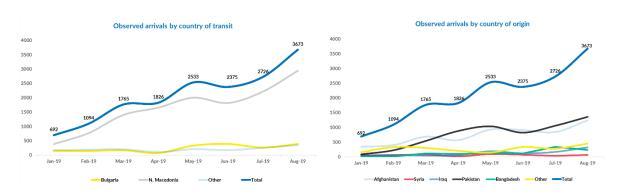


\*To see Site Profiles, please click on the above map

Total (observed) arrivals – August:	3,673
Total (observed) arrivals – July:	2,726
Total (observed) arrivals of unaccompanied/separated children - August:	314 1
Total (observed) arrivals of unaccompanied/separated children - July:	272
Total occupancy of government centres - end August: Total occupancy of government centres - end July:	<b>2,420</b> 2,678
Total presence of refugees/migrants/asylum-seekers – end August: Total presence of refugees/migrants/asylum-seekers – end July:	<b>2,997</b> 3,464



## Observed new arrivals - demographics and country of transit



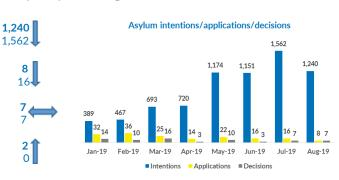
## **Asylum processing**

#### Intentions to seek asylum - August: Intentions to seek asylum - July:

**Applications for asylum submitted - August:** Applications for asylum submitted - July:

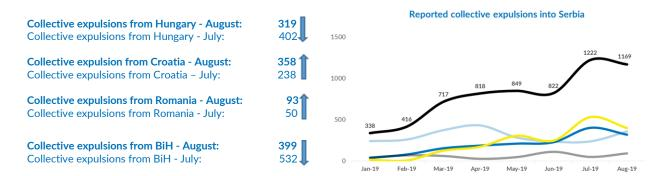
**Substantive first-instance decisions - August:** Substantive first-instance decisions - July:

Positive decisions - August: Positive decisions - July:





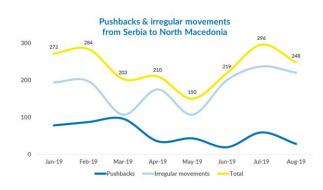
## Reported pushbacks into Serbia



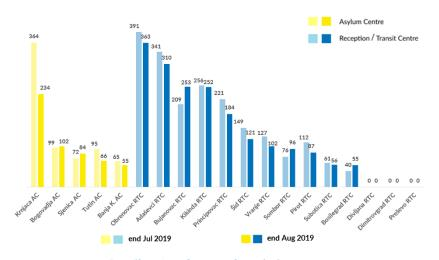
### Reported movements from Serbia to North Macedonia

Irregular movements to N. Macedonia - August:220Irregular movements to N. Macedonia - July:237

Pushbacks to N. Macedonia - August:28Pushbacks to N. Macedonia - July:59



## Occupancy of Asylum and Reception/Transit Centres



## Profile of asylum-seekers/migrants

