

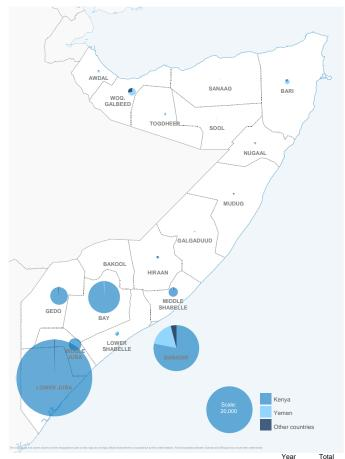


refugee returnees (2014 - 2019)

This figure includes voluntary repatriation from Kenya (84,428) and Assisted Spontaneous returnees from Yemen (4,414) as well as 1,383 returnees from other countries such as Djibouti (801), Libya (394), Sudan (143), Eritrea (34), Pakistan, Gambia, Angola, Cambodia and others. Somali refugees from these or other countries who return spontaneously without assistance from the UNHCR are not included.

Indicative regions of return in Somalia

| Destination | Kenya | | Yemen | | Other | |
|-----------------|--------|--------|-------|-------|-------|-------|
| Lower Juba | 53,796 | | | 17 | | 125 |
| Banadi | r | 15,078 | | 3,462 | | 796 |
| Bay | / | 9,408 | | 74 | 1 | 3 |
| Gedo |) | 2,922 | | 2 | | 30 |
| Middle Juba | 3 | 1,541 | | 0 | 1 | 1 |
| Middle Shabelle | 9 | 798 | | 27 | | 25 |
| Lower Shabelle | 9 | 117 | | 44 | 1 | 1 |
| Hiraar | า | 42 | | 5 | | 22 |
| Woq. Galbeed | ł | 18 | | 395 | | 146 |
| Nugaa | l | 13 | | 24 | | 12 |
| Bar | i | 12 | | 196 | | 25 |
| Awda | I | 0 | | 59 | | 7 |
| Bakoo | I | 1 | | 1 | 1 | 2 |
| Galgaduud | t | 10 | | 0 | 1 | 3 |
| Mudug | 9 | 10 | | 28 | 1 | 10 |
| Sanaa | 9 | 0 | | 8 | | 0 |
| Soc | I | 0 | | 12 | | 0 |
| Togdhee | r | 2 | | 60 | 1 | 2 |
| Othe | r | 660 | | 0 | | 173 |
| TOTAL | _ | 84,428 | 4 | 4,414 | | 1,383 |



84,428 refugee returnees from Kenya (2014 - 2019)

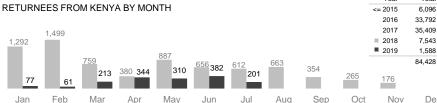
Data on destinations for returnees from Kenya is generally based on the place of initial return. In the case of arrivals by road convoy in 2017, the final destination declared on arrival is used.

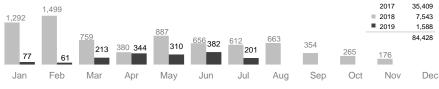


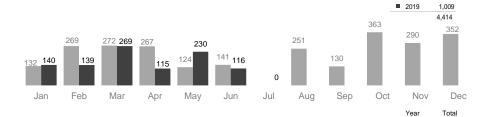
In addition to the 4,414 Assisted Spontaneous Returns since 2017, some approximately 42,000 Somalis were monitored as arriving from Yemen since March 2015.

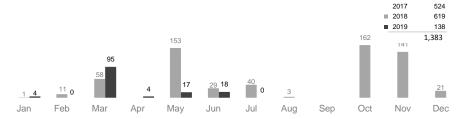
refugee returnees from other countries (2015 - 2019)

Returns from other countries include Djibouti (801), Libya (394), Sudan (143), Eritrea (34), Pakistan, Gambia, Angola, Cambodia and others.









UNHCR is grateful for the generous contributions of donors who have directly contributed to the UNHCR Somalia operation in 2019











ASR RETURNEES FROM YEMEN BY MONTH

RETURNEES FROM OTHER COUNTRIES BY MONTH





Year

2017

2015

2016

■ 2018

Total

814

34 68

2,591