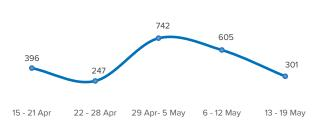
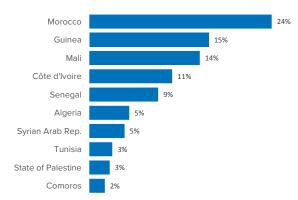


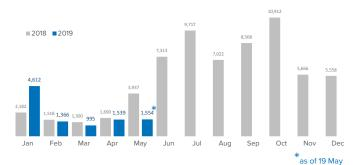
Sea and land arrivals during the last five weeks ¹



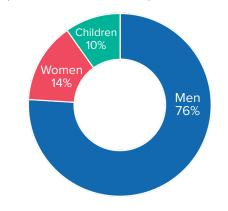
Most common nationalities, Jan - Apr 2019²



Arrivals per month ²



Demographic breakdown, Jan - Apr 2019²



UNHCR / May 21 2019

Source: UNHCR Spain data portal

¹Proportion of arrivals is based on UNHCR estimates from data collected in the field. ²Based on figures from the Spanish Ministry of Interior and UNHCR estimates.