Activity Mapping

(as of 31 March 2019)

Key figures



4,893 Activities

A 36 Location

Partner breakdown

20 International partners

16
National partners

2

Activity breakdown

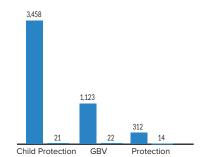
4,441
Ongoing activities

131
Planned activities
(with secured funding)

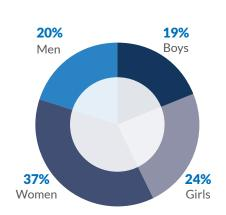
321Completed activities

of activities and partners per sub-sector





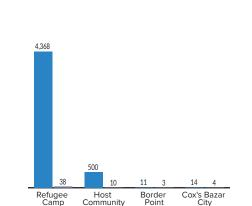
Breakdown of beneficiaries



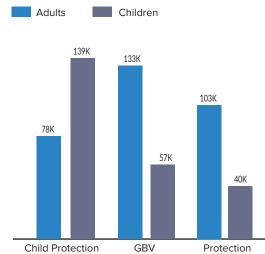
of activities and partners per site

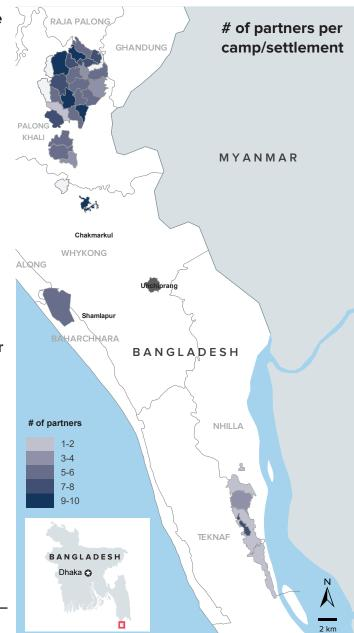
of partners

of activities



Age of beneficiaries per sub-sector





The boundaries and names shown and the designations used on this map do not imply official endorsement or acceptance by the United Nations.