

Somalia

1 - 28 February 2019

In February, 24,000 new displacements were monitored by the UNHCR-led Protection and Returns Monitoring Network (PRMN), an increase of 7,000 people compared to last month. Most of the displacements occurred due to evictions in Davniile district. Banadir region. In 2018, an estimated 883,000 were internally displaced due to conflicts, floods and drought according to PRMN.

refugees & asylum-seekers

Eritrea (90) among others.

TOTAL

20,077

12,640

As of February 2019, there were 33,270 refugees and asylum-seekers registered in Somalia, mainly from Ethiopia (16,083 asylum seekers and 3,994 refugees) and Yemen (49 asylum seekers and 12,591 refugees). 553 persons were from other countries including Syria (222), Tanzania (119),

Overall, there are an estimated 2.6 million internally displaced people in Somalia.

Since 2014, over 123,000 people have voluntarily returned to Somalia from twelve countries of asylum including Kenya, Yemen, Djibouti, Libya, Tunisia and Eritrea.

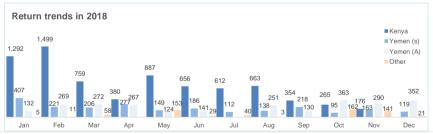
Somali spontaneous refugee returnees continue to return to Somalia through different border locations.

refugee returnees (2014 - 2019)

24,702

In total 124,702 Somali refugees have voluntarily
returned to Somalia since December 2014 from
twelve countries of asylum including Kenya,
Yemen, Djibouti, Libya, Tunisia and Eritrea. Of
those, UNHCR has provided assistance to 82,978
voluntary returnees from Kenya and 3,684
assisted spontaneous returns from Yemen since
2014 and 2017 respectively.

Destination Ethiopia Yemen Other Destination Kenya Yemen Woq. Galbeed 5,940 360 Lower Juba 1,721 Bari 2.976 22 7.124 Banadir 14,825 15,831 127 Banadir 655 3,391 Bay 9,318 1.129 Togdheer 227 141 36 Gedo 2,922 292 Sanaag 126 0 Middle Juba 1,541 8 Awdal 31 175 8 Middle Shabelle 798 524 Nugaal 7 1 0 Lower Shabelle 117 1,722 Mudua 3 0 0 Hiraan 42 497 Sool 0 6 Woq. Galbeed 18 2,081 Middle Shabelle 0 Λ 0 Nugaal 13 333 Lower Shabelle 0 2 0 Bari 12 1,854 Lower Juba 0 0 0 Other 35 1,183 Other 0 4 Unreg. Yemen 13,300

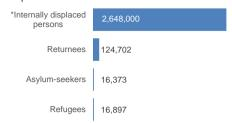


553

TOTAL

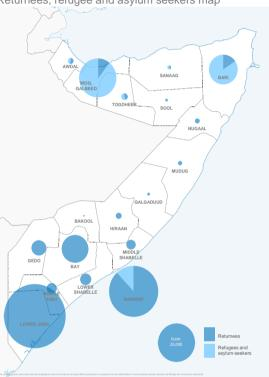
82.978

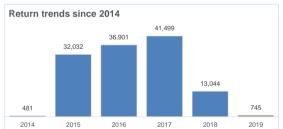
Population of concern



*Estimated internally displaced persons as of 31 July 2018 (Source: Information Management Working Group)

Returnees, refugee and asylum seekers map





Somalia Internal DISPLACEMENT

nts Monitored by UNHCR Protection and Return Monioring Network (PRMN)

Monthly internal displacement (2017-2019)



2019 displacement reasons

Conflict/Insecurity	15,000
Drought related	22,000
Other	4,000
Total	41,000

40,475

2019 destination regions

Banadir	8,300
Bakool	5,000
Bay	4,600
Lower Juba	4,000
Mudug	3,100
Bari	2,800
Middle Shabelle	2,300
Hiraan	1,700
Other	8,900
Total	41,000

February 2019 displacement reasons

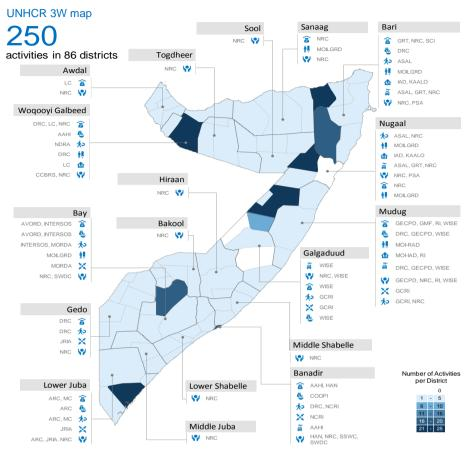
Total	24,000
Other	2,301
Drought related	13,000
Conflict/Insecurity	9,000

February 2019 destination regions

obludity 2010 door	ination rogic
Banadir	4,500
Bakool	4,100
Middle Shabelle	2,200
Bay	2,200
Lower Juba	2,100
Bari	1,600
Mudug	1,500
Sool	1,000
Other	4,800
Total	24.000



Somalia



	~		•		_		-	
	a	2	Д̈́Э	₩ 💆		*	A	Y
Awdal	1							3
Bakool								5
Banadir	7	3	1			1	1	5
Bari	9	4	1	9	4		4	16
Bay	9	3	1			1		9
Galgaduud							1	9
Gedo	1		1			2		6
Hiraan								3
Juba Dhexe								3
Juba Hoose	11		1			2		12
Mudug	6	2		2	3		3	12
Nugaal	4	2	2	2	4		2	7
Sanaag	1			1				3
Shabelle Dhexe								4
Shabelle Hoose								7
Sool								4
Togdheer								4
Woqooyi Galbeed	6	2	2	1	3			11

	Category	Sub-Category
â	BASIC NEEDS AND ESSENTIAL SERVICES	Water, Transport, Cash Grants, Core Relief Items, Education, Health
×	LEADERSHIP, COORDINATION AND PARTNERSHIPS	Cluster Coordination - Protection, Shelter, CCCM
ã	LOGISTICS AND OPERATIONS SUPPORT	PDM, Warehouse Management, Transport
d	FAVOURABLE PROTECTION ENVIRONMENT	Facility Rehabilitation, Equipment, Peaceful Coexistence
i 🖣	FAIR PROTECTION PROCESSES AND DOCUMENTATION	Registration, Profiling, Civil Documentation
ķο	DURABLE SOLUTIONS	Return Assistance, Transit Center, Counseling
•	SECURITY FROM VIOLENCE AND EXPLOITATION	Legal Protection, SGBV Prevention & Response, Material Assistance, PRMN
ē,	COMMUNITY EMPOWERMENT, SELF	Cash Grants, Employment, Business, Vocational Training

UNHCR Presence

Staff

109 National Staff

34 International staff19 Affiliate workforce

Offices

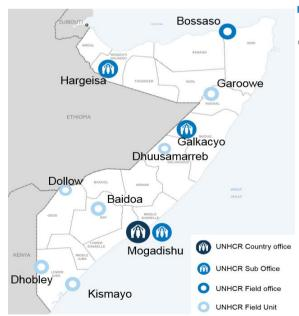
1 Country office in Mogadishu 3 Sub-offices in Galkacyo,

Hargeysa and Mogadishu

1 Field office in Bossaso

6 Field Units in Baidoa, Dhobley, Garoowe, Kismayo Luuq and Dollow

1 Support office in Nairobi



Funding (as of 25 February)

USD 183.1 M requested for Somalia

Funded
7%

171.1M Unfunded

UNEARMARKED CONTRIBUTIONS | USD

Sweden 90.4 million | Norway 44.5 million | Netherlands 37.5 million | United Kingdom 31.7 million | Germany 26.7 million | Denmark 24.4 million | Switzerland 15.1 million | Private donors Spain 12.8 million

Contact

Caroline Van Buren, Representative, Somalia vanburen@unhcr.org, Cell: +252 616 141 315, Cell: +254 731 688 141

Links

Somalia: Global Focus - Somalia: Information sharing portal - UNHCR Somalia - @UNHCRSom - Facebook: UNHCR Somalia - Somalia internal displacement