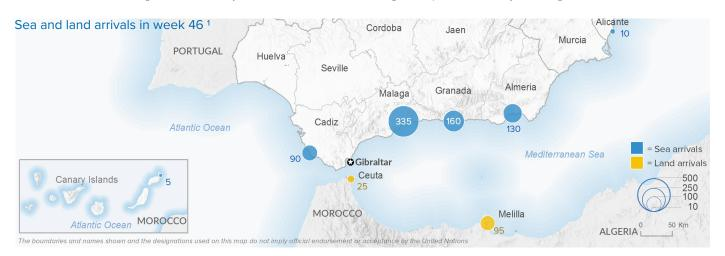


SPAIN Weekly snapshot - Week 46 (12 - 18 Nov 2018)

The charts below are based on figures from the Ministry of Interior and UNHCR estimates. All figures are provisional and subject to change



Total Sea and Land 1

56,187 Arrivals as of 18 Nov 2018

Dif. 2017

850 arrivals Week 46 Dif. last week: -39% Dif. 2017: -22%

avg. daily arrivals Week 46 Dif. 2017: -22%

982 avg. weekly arrivals in Nov so far Dif. 2017: -10% **50,081**Arrivals as of

Dif. 2017

arrivals Week 46 Dif. last week: -41% Dif. 2017: -25%

Sea 1

104 avg. daily arrivals Week 46 Dif. 2017: -25%

839 avg. weekly arrivals in Nov so far Dif. 2017: -14%

Land (Ceuta & Melilla) 1

6,106 Arrivals as of

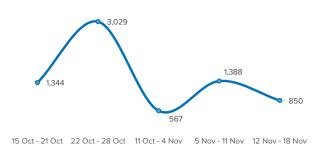
+10% Dif. 2017

119 arrivals Week 46 Dif. last week: -14% Dif. 2017: -1%

17 avg. daily arrivals Week 46 Dif. 2017: 0%

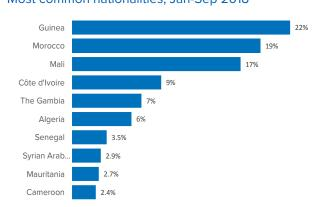
143 avg. weekly arrivals in Nov so far Dif. 2017: +20%

Sea and land arrivals during the last five weeks ²





Most common nationalities, Jan-Sep 2018 ²



Demographic breakdown, Jan-Sep 2018 ²

