

60+

Camp

25%

Out of Camp

75%

#### SUDAN: POPULATION DASHBOARD

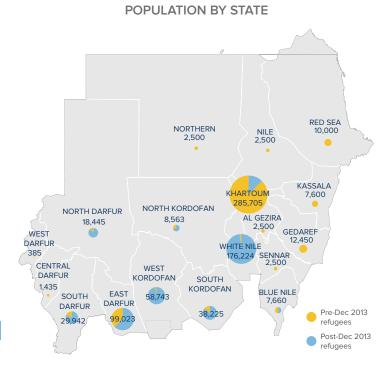
## **Refugees from South Sudan**

as of 31 October 2018

Total number of refugees\* 764,400 Pre-Dec 2013 refugees Post-Dec 2013 refugees Total arrivals in 2018 30.420 Total arrivals in Oct 2018

\*Additional sources estimate a total of 1.3 million South Sudanese refugees in Sudan; however, data require verification.

AGE-GENDER BREAKDOWN \*\* Age (years) 0-4 8% 5-11 13% 12-17 8% 18-59 22% 17%



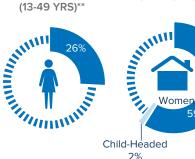
REPRODUCTIVE-

# POPULATION DISTRIBUTION REGISTRATION PROGRESS CHILDREN (6-17 YRS) \*\* AGED WOMEN/GIRLS



6-13 yrs) (14-17 yrs)

SCHOOL- AGED

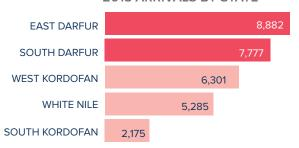


**HOUSEHOLD** 

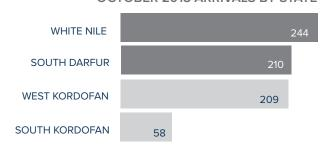
**DISTRIBUTION\*\*** 

\*\*Population distribution statistics are based on biometrically registered individuals only

#### 2018 ARRIVALS BY STATE



### **OCTOBER 2018 ARRIVALS BY STATE**



#### **MONTHLY ARRIVAL TRENDS (2015-2018)**

