3RP 2018-19 | REGIONAL REFUGEE AND RESILIENCE PLAN QUARTERLY UPDATE: 3RP ACHIEVEMENTS JUNE 2018

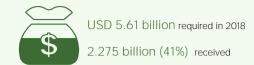


KEY FIGURES



5.3 million Syrian Refugees expected by end-2018

5.6 million currently registered



3RP Financial Summary Q2 2018								
	Egypt	Iraq	Jordan	Lebanon*	Turkey	Total		
Requirements	\$138.7m	\$226.8m	\$1.04 billion	\$2.29 billon	\$1.74 billion	\$5.6 billion**		
Received	\$16.9m	\$60.2m	\$373.9m	\$598.7m	\$1.22 billion	\$2.275 billion		
% Funded	12%	27%	36%	26%	70%	41%		

^{*} The financial information for Lebanon does not include carryover funding.

ACHIEVEMENTS*



33,739 girls and boys who are receiving specialized child protection services

72,077 persons receiving Sexual and Gender-Based Violence (SGBV) response services





\$251m or 40% received Requirements: \$623m



2,332,690 individuals who receive food assistance (cash, voucher or in-kind)

5,145 individuals receiving food & agricultural livelihoods **FOOD SECURITY** support






\$344m or 45% received Requirements: \$767m



1,202,905 children (5-17 years, girls and boys) enrolled in formal general education

> 1,345 classrooms constructed, established or rehabilitated







1,336,396 consultations for target population in primary health care services

217 health facilities supported **HEALTH & NUTRITION**





\$141m or 39% received Requirements: \$359m

343

144 800

762,966

107 468



BASIC NEEDS

38,628 households receiving core relief items in-kind

443,419 households receiving unconditional, sectorspecific or emergency cash assistance



\$837m or 53% received Requirements: \$1.567m



3,727 households outside of camps receiving assistance for shelter and shelter upgrades

15,814 households in camps receiving assistance for shelter and shelter upgrades

10%	37.011
	- , -



\$46m or 33% received Requirements: \$139m



364,769 people with access to adequate quantity of safe water through temporary provision

168,956 people with access to appropriate sanitation facilities and services

79%	459,550
14%	1 192 000



\$61m or 19% received Requirements: \$315m



& LIVELIHOODS

6,414 individuals employed or self-employed, including short term (cash for work and seasonal labour) and long

SOCIAL COHESION 29,197 individuals supported to access to employment (training, internships, job placement and language courses)

5 %	119,295
9%	327,753



\$181m or 24% received Requirements: \$741m

^{**} Total Requirements include some \$165 million for regional -level activities.

^{*} Sector funding not include Carryover funding received in 2017 which is not reflected as well in the overall amount received for 2018.
**Q2 figure has been adjusted to not include the USD120,133,522 amount of carryover that was previously included in Q1 but has since been removed (as it was accounted for last year as funding received.

3RP 2018-19 | REGIONAL REFUGEE AND RESILIENCE PLAN QUARTERLY UPDATE: JUNE 2018 PROTECTION DASHBOARD

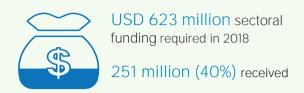


KEY FIGURES



5.3 million Syrian Refugees expected by end-2018

5.6 million currently registered



POPULATION REACHED



ACHIEVEMENTS



3RP 2018-19 | REGIONAL REFUGEE AND RESILIENCE PLAN QUARTERLY UPDATE: JUNE 2018 FOOD SECURITY DASHBOARD



KEY FIGURES



5.3 million Syrian Refugees expected by end-2018

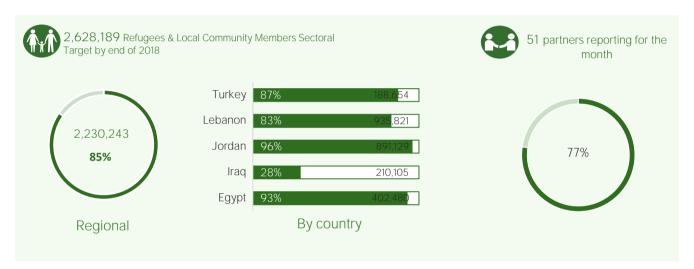
5.6 million currently registered



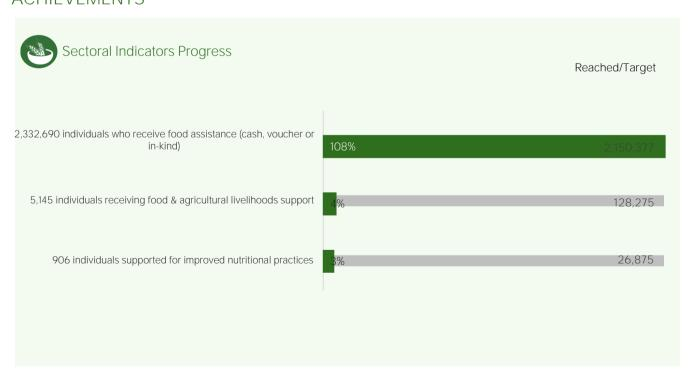
USD 767 million sectoral funding required in 2018

344 million (45%) received

POPULATION REACHED



ACHIEVEMENTS



3RP 2018-19 | REGIONAL REFUGEE AND RESILIENCE PLAN **OUARTERLY UPDATE: JUNE 2018 EDUCATION DASHBOARD**



KEY FIGURES



5.3 million Syrian Refugees expected by end-2018

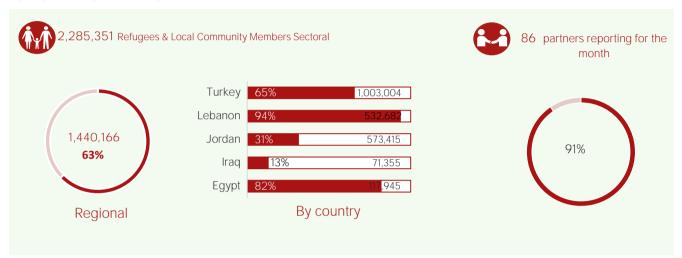
5.6 million currently registered



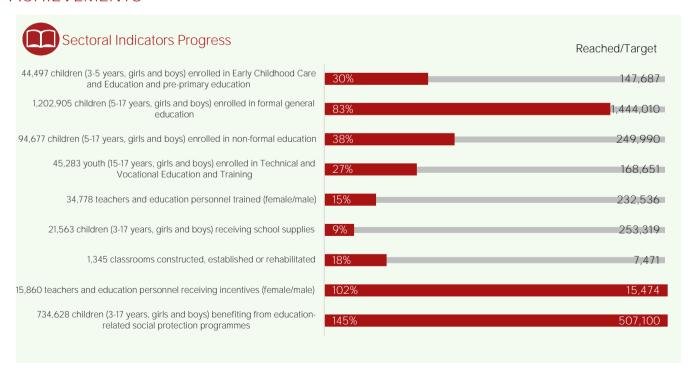
USD 873 million sectoral funding required in 2018

248 million (28%)* received

POPULATION REACHED



ACHIEVEMENTS **



^{*}Q2 figure has been adjusted to not include the USD120,133,522 amount of carryover that was previously included in Q1 but has since been removed (as it was accounted for last year as funding received).

** The achievement in June 2018 is a result of the intervention conducted for the 2017/18 school year (September 2017- June 2018).

3RP 2018-19 | REGIONAL REFUGEE AND RESILIENCE PLAN QUARTERLY UPDATE: JUNE 2018 HEALTH DASHBOARD

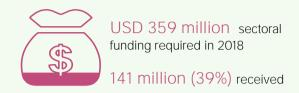


KEY FIGURES



5.3 million Syrian Refugees expected by end-2018

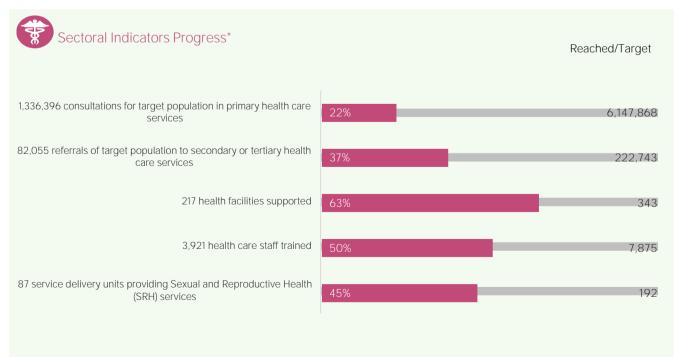
5.6 million currently registered



POPULATION REACHED



ACHIEVEMENTS



^{*} Progress data not yet received for Turkey in June 2018

3RP 2018-19 | REGIONAL REFUGEE AND RESILIENCE PLAN QUARTERLY UPDATE: JUNE 2018 BASIC NEEDS DASHBOARD



KEY FIGURES



5.3 million Syrian Refugees expected by end-2018

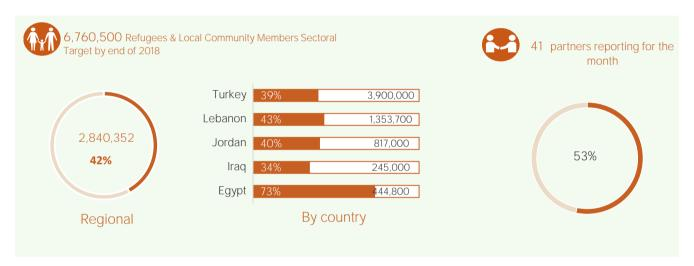
5.6 million currently registered



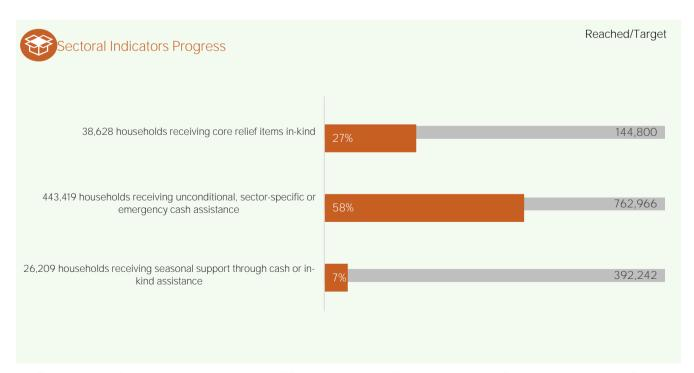
USD 1,567 million sectoral funding required in 2018

837 million (53%) received

POPULATION REACHED



ACHIEVEMENTS



3RP 2018-19 | REGIONAL REFUGEE AND RESILIENCE PLAN QUARTERLY UPDATE: JUNE 2018 SHELTER DASHBOARD



KEY FIGURES



5.3 million Syrian Refugees expected by end-2018

5.6 million currently registered



USD 139 million sectoral funding required in 2018

46 million (33%) received

POPULATION REACHED



ACHIEVEMENTS



3RP 2018-19 | REGIONAL REFUGEE AND RESILIENCE PLAN QUARTERLY UPDATE: JUNE 2018 WASH DASHBOARD



KFY FIGURES

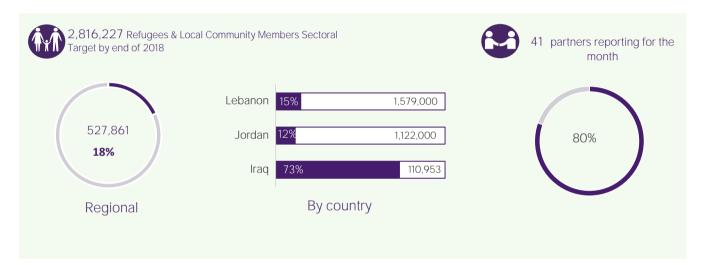


5.3 million Syrian Refugees expected by end-2018

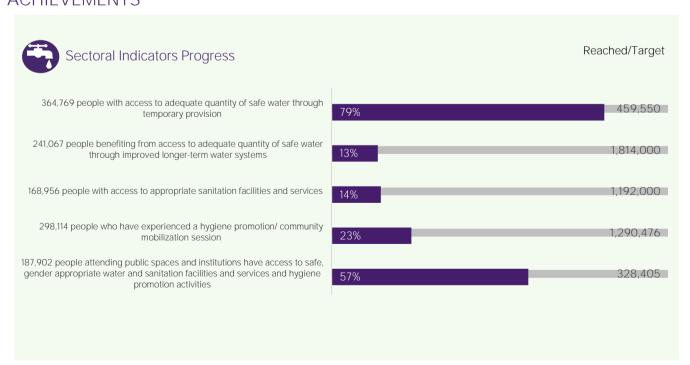
5.6 million currently registered



POPULATION REACHED



ACHIEVEMENTS



3RP 2018-19 | REGIONAL REFUGEE AND RESILIENCE PLAN QUARTERLY UPDATE: JUNE 2018 LIVELIHOOD DASHBOARD



KEY FIGURES



5.3 million Syrian Refugees expected by end-2018

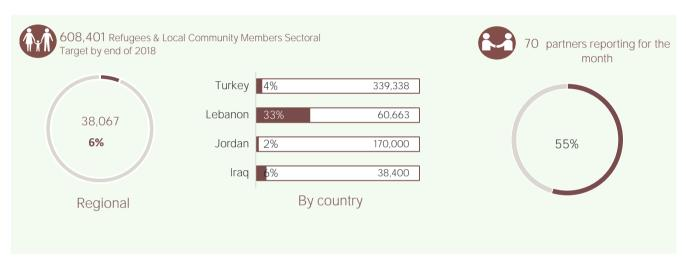
5.6 million currently registered



USD 741 million sectoral funding required in 2018

181 million (24%) received

POPULATION REACHED



ACHIEVEMENTS

