# **Activity Mapping**

(as of 31 July 2018)

# **Key figures**







#### Partner breakdown

International partners

National partners

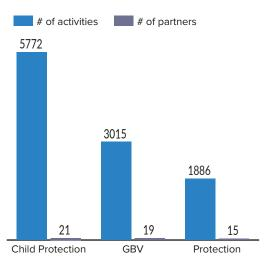
#### **Activity breakdown**

8,934

(with secured funding)

Completed activities

#### # of activities and partners per sub-sector



Breakdown of beneficiaries

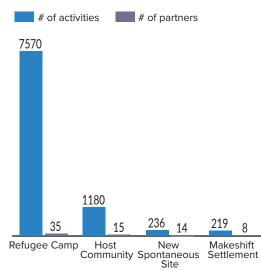
36%

Girls

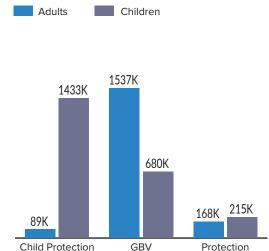
5%

Men

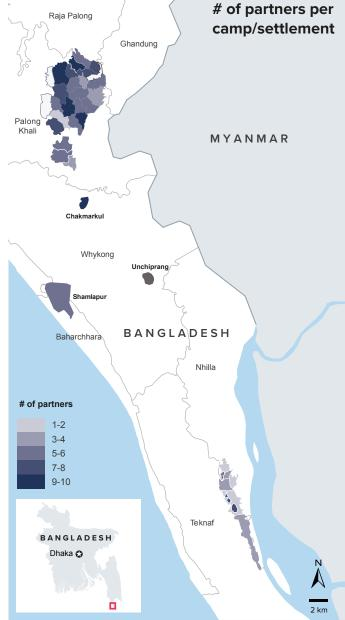
### # of activities and partners per site



## Age of beneficiaries per sub-sector







The boundaries and names shown and the designations used on this map do not imply official endorsement or acceptance by the United Nations.

20%

Boys

39%

Women