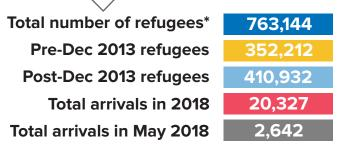


SUDAN: POPULATION DASHBOARD

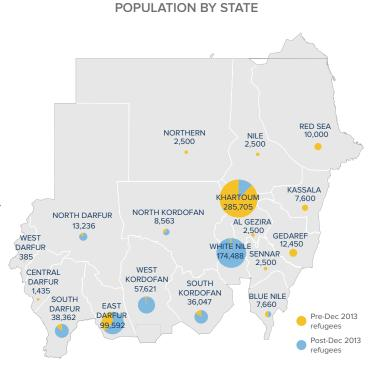
Refugees from South Sudan

as of 31 May 2018



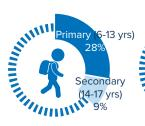
*Additional sources estimate a total of 1.3 million South Sudanese refugees in Sudan; however, data require verification.

AGE-GENDER BREAKDOWN ** Age (years) Male Female 0-4 8% 8% 5-11 13% 13% 12-17 8% 8% 18-59 16% 22%



POPULATION DISTRIBUTION REGISTRATION PROGRESS CHILDREN (6-17 YRS) ** AGED WOMEN/GIRLS

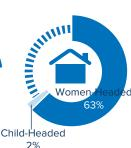




SCHOOL- AGED



REPRODUCTIVE-



HOUSEHOLD

DISTRIBUTION**

**Population distribution statistics are based on biometrically registered individuals only

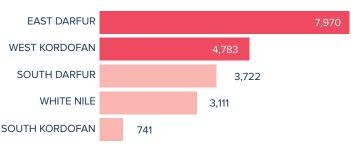
Camp

24%

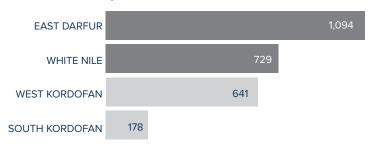
Out of Camp

76%

2018 ARRIVALS BY STATE



May 2018 ARRIVALS BY STATE



MONTHLY ARRIVAL TRENDS (2015-2018)

