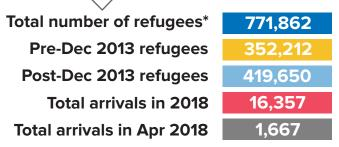
SUDAN: POPULATION DASHBOARD

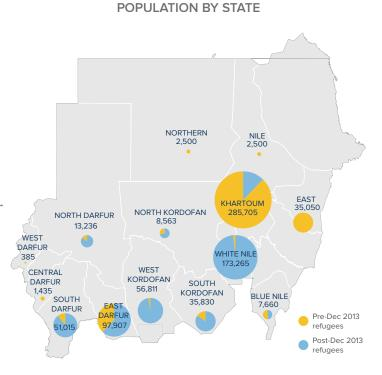
Refugees from South Sudan

as of 15 Apr 2018



*Additional sources estimate a total of 1.3 million South Sudanese refugees in Sudan; however, data requires verification.

AGE-GENDER BREAKDOWN ** Male Female Age (years) 0-4 10% 5-11 13% 12-17 8% 8% 18-59 14% 21% 60+

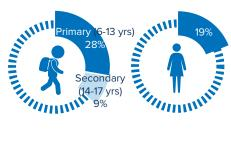


REPRODUCTIVE-

(13-49 YRS)**







SCHOOL- AGED



HOUSEHOLD

DISTRIBUTION**

**Population distribution statistics are based on biometrically registered individuals only

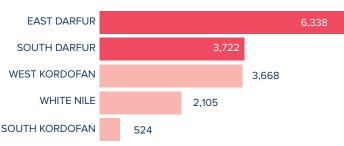
Camp

23%

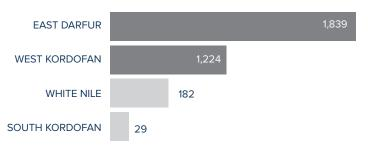
Out of Camp

77%

2018 ARRIVALS BY STATE



March 2018 ARRIVALS BY STATE



MONTHLY ARRIVAL TRENDS (2015-2018)

