



Risk type

265

OUTCOME 4: Provide boys and girls at risk and survivors of violence, exploitation and abuse with access to an improved and equitable prevention and response.

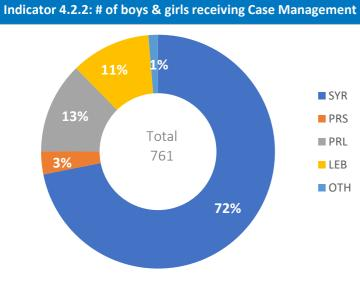
Output 4.2: Holistic and integrated CP services offered to boys and girls at risk and survivors of violence, abuse and exploitation.

Information management: Vicken Ashkarian, vashkarian@unicef.org

Disaggregations

761

Cohorts 761



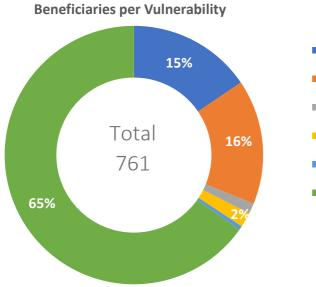
Aggregated per sex		Aggregated per age groups*		
Male	Female	0 - 5	6 - 11	12 - 17
68.7%	31.3%	14.6%	39.7%	45.7%
* Disaggregation by age excludes data from UNICEF Pal. Prog.				F Pal. Prog.

	250 —								
SYR	200 —								
PRS									
PRL	150 —								
LEB									
ОТН	100 —	_							_
	50 —								
	0 —	Akkar	North	Baalbek-Hermel	Bekaa	Beirut	Mount Lebanon	Nabatiye	South

Governorates							
Akkar	North	B-H	Bekaa	Beirut	ML	Nabatiye	South
76	115	117	60	56	206	45	86

Partners: Himaya, Intersos, Makhzoumi Foundation, MAP, OWS, SCI, TdH - It, TDH-Lausanne.

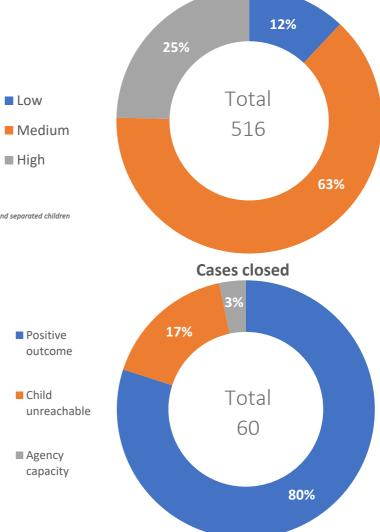
Indicator 4.2.2: # of boys & girls receiving Case Management





* UASC=Unaccompanied and separated children

Child

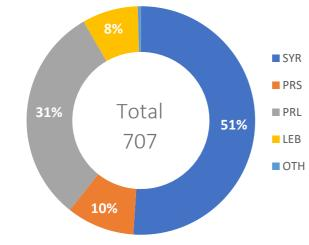


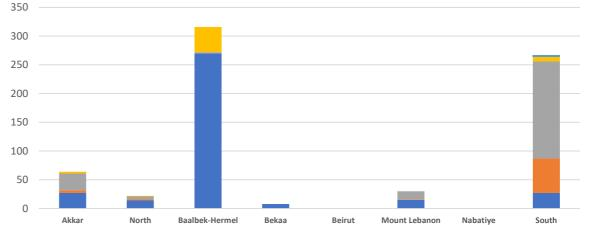
Beneficiaries per Risk Level

Beneficiaries per Risk Type 140 121 120 100 75 80 54 60 40 27 20 0 Physical abuse/violence Exploitation Emotional abuse Neglect

Indicator 4.2.3: # of boys & girls assisted through CP Focused PSS services

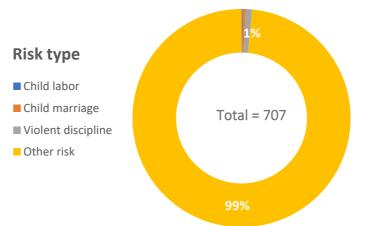
Disaggregations					
Cohorts	Sex	Age*	Risk type		
707 707 366 11					





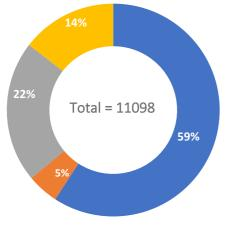
Aggregated per sex		Aggregated per age groups*			
Male	Female	0 - 5	6 - 11	12 - 17	
44.0%	56.0%	0.3%	77.0%	22.7%	
* Disaggregation by age excludes data from UNICEF Pal. Prog.				F Pal. Prog.	

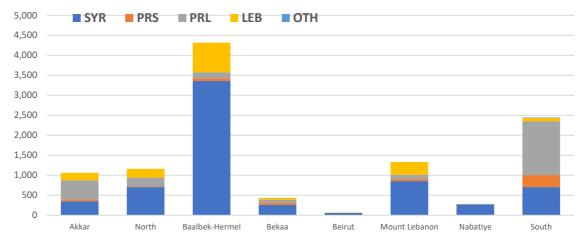
	Governorates						
Akkar	North	B-H	Bekaa	Beirut	ML	Nabatiye	South
64	22	316	8	0	30	0	267




Partners: DRC/LRC, Intersos, MAP, SCI, TdH - It, UNRWA.

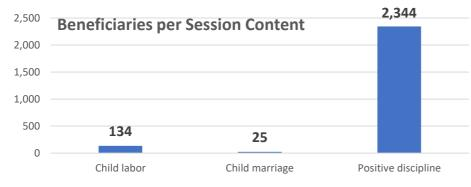
Indicator 4.3.2: # of boys & girls engaged in community-based Child Protection activities	Disaggregati	ons
	Cohorts	Sex
	11098	11098



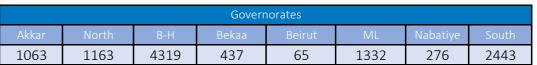


Aggregated per sex		Aggregated per age groups*		
Male	Female	0 - 5	6 - 11	12 - 17
45.0%	55.0%	25.9%	65.2%	8.9%





Output 4.3: Vulnerable children, families and communities supported to promote practices that protect them.



Partners:

ARCPA, DRC/LRC, Intersos, IR, Makhzoumi Foundation, MAP, SIF, TdH - It, WVI, YNCA.

Indicator 4.3.3: Caregivers engaged in community-based CP activities

Support	Groups	Parenting Skills		
Cohorts	Sex	Cohorts	Sex	
3104	3104	38	38	

PRL LEB

Mount Lebanon

248

15%

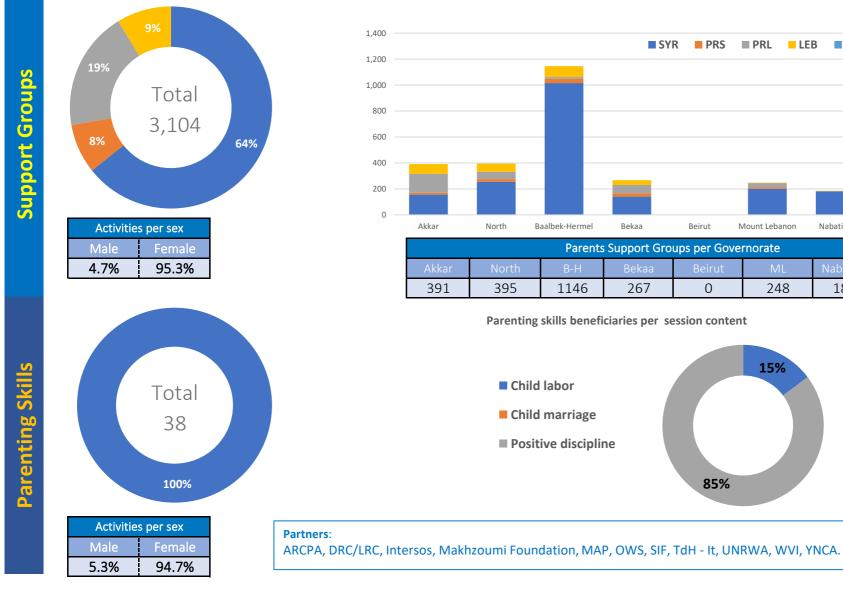
OTH

Nabatiye

185

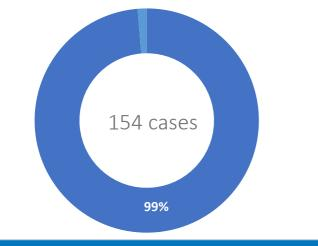
South

472



CHILD LABOR in Case Management and in Focused psychosocial support

CASE MANAGEMENT



SYR	
PRS	

PRL

LEB

Dis	Disaggregations				
Cohorts	Sex	Age			
154	154	157			

Child labor in CM per age group					
0 to 5 6 to 11 12 to 1					
0	48	109			

	Child labor in CM per Governorate							
OTH	Akkar	North	B-H	Bekaa	Beirut	ML	Nabatiye	South
	5	31	7	4	39	54	12	2

Disaggregations						
Cohorts Sex Age						
1	1	1				

Activities per sex		Child labor	in F-PSS per	age group
Male	Female	0 to 5	6 to 11	12 to 17
0.0%	100.0%	0	0	1

1 case	
100%	

SYR	
PRS	

PRL

LE	В

■ OTH	Child labor in F-PSS per Governorate							
	Akkar	North	B-H	Bekaa	Beirut	ML	Nabatiye	South
	0	0	0	1	0	0	0	0

FOCUSED PSYCHOSOCIAL SUPPORT





OUTCOME 4: Provide boys and girls at risk and survivors of violence, exploitation and abuse with access to an improved and equitable prevention and response.

