Report	UNHCR Mauritania - Mali Situation							
28-Feb-18	Currently Active	People	53,512		Families	14,329		
		Increases	C)ecreases				
		New Registration and new birth	Reactivated/ Reopened	Resettlement Departure	Voluntary Repatriation Assisted	Own Departure (Return/3rd Country)	Inactivated (No Contact)	Other Closure (Death Withdrawal
2014		3,103	3,623	-		-	16,426	6,859
2015		2,271	5,512	-	348	-	2,839	1,342
2016		6,010	1,305	-	1,926	-	515	8,407
2017		8,905	1,946	-	713		6,204	722
	2018							
	January	1,363	1,147				1,096	17
Fast facts	February	1,925	499					64
	March							
* 1096 persons inactivated (No show during BIMS exercise)	April May							
	June							
	July August							
	September							
	October							
	November							
	December							
	Total 2018	3,288	1,646	-	-		1,096	81

Demography and place of origin of currently active persons in Mbera Camp

5-11

6,825

6,451

13,276

53,512

12-17

3,703

3,536

7,239

100%

0-4

5,156

5,191

10,347

UNHCR Status

Individuals		
Female	29,038	
Male	24,474	
Total Persons	53,512	
Avg. case size	3.7	

54.3%

45.7%

52.7% 17.7%

89.7%

6.6% 3.4% 0.1% 0.1%

0.0%

0.1%

44.1%

20.2% 3.9%

4.5% 10.5% 16.0% Age

Female

Male

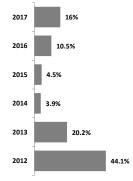
Total

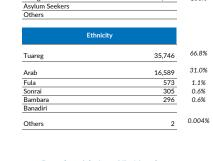
Refugees

Cases	
Total Cases	14,329
Female-Headed	7,552
Single males	1,333
Region of ori	gin
Timbuktu	47,976
Mopti	3,531
Segou	1,845
Gao	56
Bamako	54
Kidal	16
Sikasso	34
	53,512

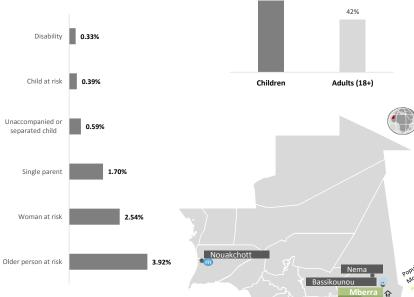
Year of Arrival				
23,588				
10,789				
2,109				
2,405				
5,613				
8,540				











Mauritania -UNHCR SO Bassikounou March 2018

100% 0% Islam Others (Include NA) 53,512

Religious Background

60+

1,267

1,152

2,419

18-59

12,087

8,144

20,231

Age

