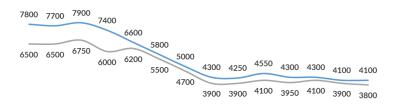


# Serbia

# February 2018

## New refugees, asylum-seekers and migrants - presence and shelter



Jan-17 Feb-17 Mar-17 Apr-17 May-17 Jun-17 Jul-17 Aug-17 Sep-17 Oct-17 Nov-17 Dec-17 Jan-18 Feb-18

—Overall presence —Accommodated in Govt. Centres

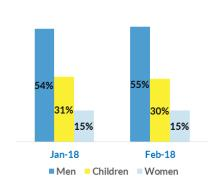


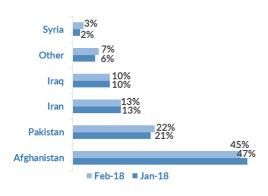
Total (observed) arrivals - February: Total (observed) arrivals - January:	<b>254</b> 300		UASC among total observed arrivals Jan 2017 - Feb 2018
Total (observed) arrivals of unaccompanied/separated children - February: Total (observed) arrivals of unaccompanied/separated children - January:	<b>27</b> 37		Other 89%
Total occupancy of government centres - end February: Total occupancy of government centres - end January:	<b>3,800</b> 3,900		
Total presence of refugees/migrants/asylum-seekers – end February: Total presence of refugees/migrants/asylum-seekers – end January:	<b>4,100</b> 4.100	$\Longrightarrow$	

## Occupancy of Asylum, Reception and Transit Centres - end January



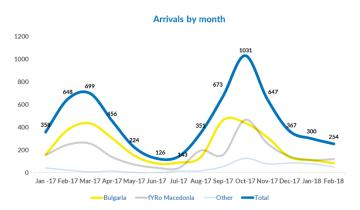
# Profile of refugees/migrants/asylum-seekers

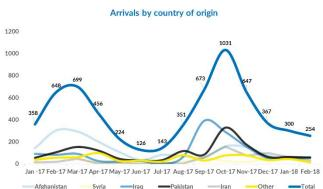






#### Observed new arrivals - demographics and country of transit



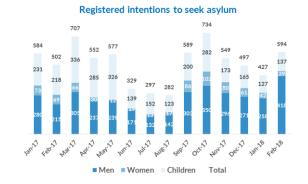


## **Asylum processing**

**Applications for asylum submitted - February:** Applications for asylum submitted - January:

**Substantive first-instance decisions - February:** Substantive first-instance decisions - January:

**Positive decisions - February:** Positive decisions - January:



#### **Observed pushbacks**

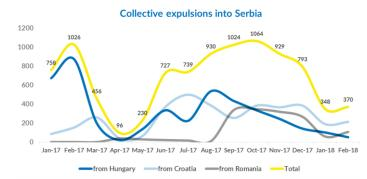
1200

Collective expulsions from Hungary - February: Collective expulsions from Hungary - January:

**Collective expulsion from Croatia - February:** Collective expulsions from Croatia - January:

**Collective expulsions from Romania - February:** Collective expulsions from Romania - January:

106 58



Pushbacks from Serbia to fYR Macedonia

**Pushbacks from Serbia - February:** Pushbacks from Serbia - January:

144 121

