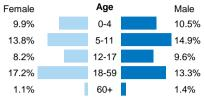
# Somali returnees from Kenya at 31 January 2018





#### Age, gender composition

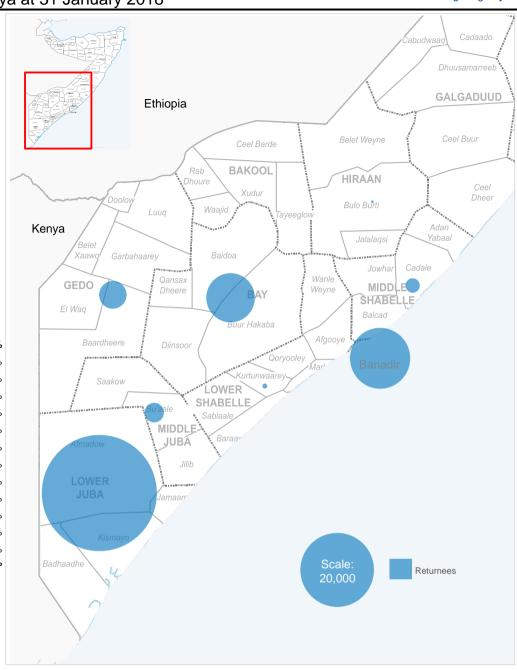


Women and children combined represent 85% of all returnees to date

### Somali returnees by destination

Region	Individuals		%
Lower Juba		48,981	64%
Banadir		13,510	18%
Bay		8,841	12%
Gedo		2,861	4%
Middle Juba		1,436	2%
Mid Shabelle		787	1%
Lower Shabelle		101	0%
Hiraan		32	0%
Bari		12	0%
Nugaal		12	0%
Woq. Galbeed		7	0%
Other		9	0%
TOTAL		76,589	100%

Data on destinations for returnees from Kenya are generally based on the place of initial return. In the case of arrivals by road convoy in 2017, the final destination declared on arrival is used.



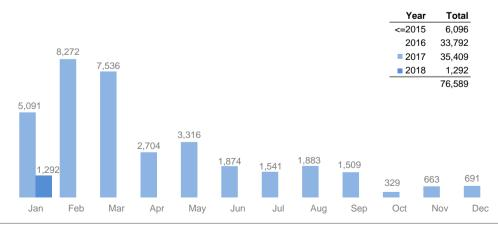
# Returnee Special Needs 2014-2018

Disability		1,324	
Separated Child		1,0 <mark>9</mark> 6	
Elderly		440	
Serious Medical Condition		274	
Women at Risk		196	
Child at Risk		101	
Single Parent		92	
Legal/Physical Protection		49	
SGBV		18	
Other		43	
Grand Total	;	3,633	
Not all special needs are captured as some of the			

persons did not report their specific needs to the

registration team

# Returnees from Kenya by month



UNHCR is grateful for the generous contributions of donors who have directly contributed to the UNHCR Somalia operation in 2018









