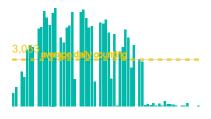


OVERVIEW

UNHCR launched the Family with a unique identifier, the Family vulnerabilities and specific needs to harmonize assistance. It will also be a useful baseline data for

PROGRESS

Daily progress



Geographical coverage



KEY FIGURES*

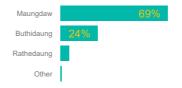


ed before 25 August 629,122 arrived after 25 August

of the families have a

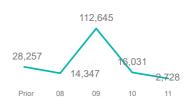
Arrivals by place of





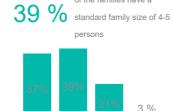
Date of Arrival



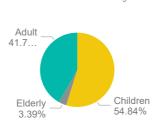


*Family counting does not include the 33,538 refugees from Myanmar in Kutupalong and Nayapara who have already been individually accounted for.

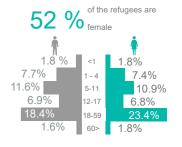
Age distribution Family size



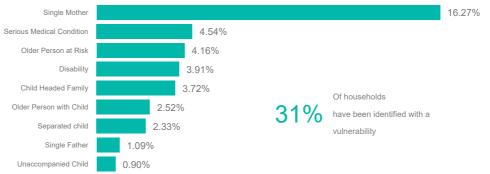




Demography

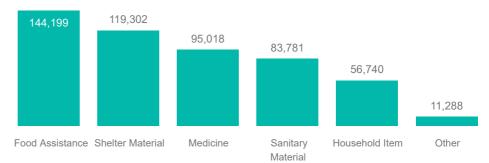


BREAKDOWN OF IDENTIFIED VULNERABILITIES*



^{*}Figures are the percentage of total families with at least one person with the specific need. More than one specific need may be present within one family

Number of Families Receiving Assistance**



^{**}Figures are as self-reported by refugees and may not reflect actual assistance distributed

Creation date: 10 December 2017 Sources: UNHCR Feedback: bgdcoim@unhcr.org