FACT SHEET - FAMILY COUNTING

5 971

10

2 537

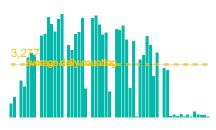
11

OVERVIEW

UNHCR launched the Family Counting exercise on 4 October 2017. A team of over 100 staff is families and issuing them a card with a unique identifier, the Family Counting Number The family counting helps to identify among the refugee population and also be a useful baseline data for density per locations.

PROGRESS

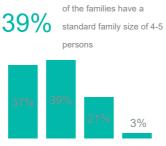
Daily progress



Geographical coverage



KEY FIGURES* Arrivals by place of Date of Arrival origin 173,659 of the counted families arrived 84% 69% of the Rohingya refugees comes from Maungdaw Township since August 2017 112,562 751,768 Maungdaw Buthidaung 124,088 28,248 Rathedaung arrived before 25 August 14,341 627,680 Other Prior arrived after 25 August 08 09 *Family counting does not include 33,538 refugees from Myanmar in Kutupalong and Nayapara who have already been individually accounted for Age distribution Family size

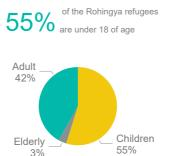


6 - 8

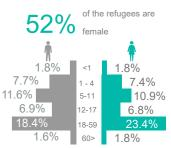
8+

1 - 3

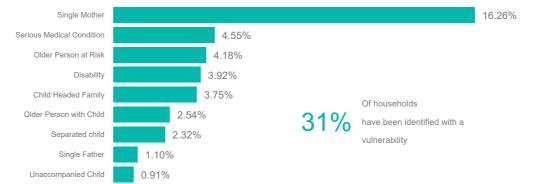
4 - 5



Demography

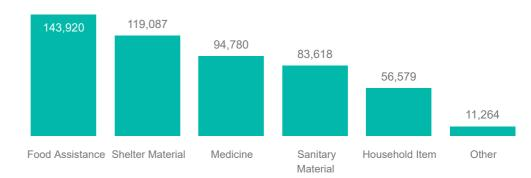


BREAKDOWN OF IDENTIFIED VULNERABILITIES*



*Figures are the percentage of total families with at least one person in the family with the specific need. More than one specific need may be present within one

ASSISTANCE RECEIVED**



**Figures are as self-reported by refugees and may not reflect actual assistance distributed

family