







High Return Commun Profile	nity		Kaz Aziz Khan, Qarghayi, Laghman									
HRA Coo	de			41			Comp	letion Percentag	je		100%	
Country 93 Afghanistan Province 9307 Laghman						District 930703 Qarghayi UN Region E East				East		
1. DEMOGRAPHIC AND SOCIAL PROFILE												

NB: Figures and values in the profile only represent the population surveyed in household survey, not the total Afghanistan population, unless stated otherwise.

## Summary

Kas Aziz Khan Township is one of five Land Allocation Schemes (LAS) in the Eastern Region. Located 27 km to the west of Jalalabad City, the village is home to around 1,700 families (10,200 individuals) of which 665 families (3,990 individuals) returned from Pakistan in 2002.

Of the 678 households surveyed in Kas Aziz Khan, 335 (49%) were local community households, 284 (42%) were returnee households and 59 (9%) were IDP households. The households encompass a combined total of 6,328 individuals with a gender ratio of 1.1 males for every female.

The average household size was revealed by the survey to be 9.5 persons among returnees, 9.3 persons among the local community and 9.0 persons among IDPs. Children (0-17 years) represent 59% of the average household size across all three groups with a gender ratio of 1.1 boys for every girl.

The elderly (aged 60+) were found to constitute 6% of the IDP population, 4% of the local community population and 2% of the returnee population. Less than 2% of the population reported to be widowed with six times as many widows as widowers.

	1.1 1	ype of h	ousehol	d (HH)				1.2 House	ehold siz	ze and co	ompositi	on		
-		<i>.</i>		. ,		-	Size of	Numbe	r of Hous	seholds	Numbe	r of Indi	viduals	
							Household	LC	Ret	IDP	LC	Ret	IDP	
	8.7%						1 - 3 persons	20	19	5	55	54	12	
	0.170						4 - 6 persons	68	54	7	356	288	38	
						(- 005)	7 - 9 persons	104	75	25	830	606	205	
				_ocal Cor	nmunity	(n=335)	10 - 12 pers	77	91	12	831	978	126	
		49.49	P∕ ■ F	Returnee	(n-284)		13 - 15 pers	46	27	7	649	387	97	
	n=678	43.4	/0 _1	Columbo	(11=204)		16+ persons	20	18	3	386	377	53	
41.9%			/ 💴	DP (n=59	9)		Total	335	284	59	3,107	2,690	531	
								Averag	je housel	nold size	9.3	9.5	9.0	
							Average nu	mber of c	hildren ((	)-17)/HH	5.5	5.6	5.3	
							Average nu	umber of e	elderly (6	0+) / HH	0.4	0.2	0.5	
									% childre	en (0-17)	59.4%	59.3%	58.9%	
									% elde	rly (60+)	4.0%	2.5%	6.0%	
	1.3 Age d	istributio	on by HH	type: M	ale		1.4 Age distribution by HH type: Female							
			qe Grou							qe Grou				
Male	0-4	5-11	12-17	18-59	60+	Total	Female	0-4	5-11	12-17	18-59	60+	Total	
1.0	302	402	247	553	85	1,589	1.0	289	387	218	586	38	1,518	
LC	19.0%	25.3%	15.5%	34.8%	5.3%	100%	LC	19.0%	25.5%	14.4%	38.6%	2.5%	100%	
D. (	250	341	257	531	47	1,426	D. (	225	335	186	498	20	1,264	
Ret	17.5% 23.9% 18.0% 37.2% 3.3% <b>100</b>						Ret	17.8%	26.5%	14.7%	39.4%	1.6%	100%	
	IDP 42 76			90	20	269	IDP	53	63	38	96	12	262	
IDP	IDP 15.6% 28.3% 15	15.2%	33.5%	7.4%	100%	IDP	20.2%	24.0%	14.5%	36.6%	4.6%	100%		
Total	Total 594 819	545	1,174	152	3,284	Total	567	785	442	1,180	70	3,044		
rotar	18.1%	24.9%	16.6%	35.7%	4.6%	100%	lotal	18.6%	25.8%	14.5%	38.8%	2.3%	100%	





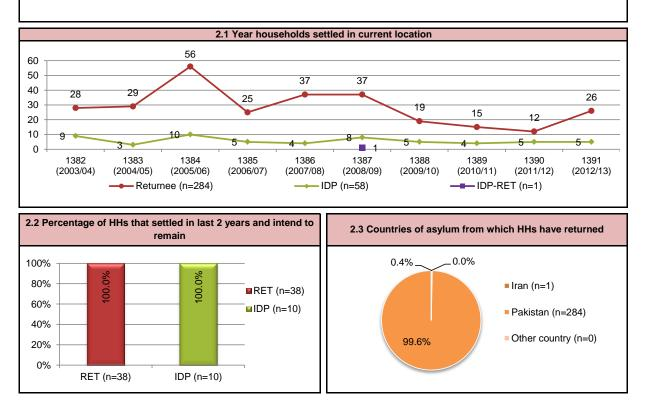
Com	eturn Area munity ofile	Ka	nz Az	iz K	(han, Q	argl	nayi	, Lag	hma	an	Date generate dd / mm / yyy <u>30/09/2012</u>	
HRA	A Code			41			Comp	letion Perce	ntage			100%
Country	93 Afgh	anistan	Province	9307	Laghman	District	930703	Qarghay	i UN	Region	Е	East
			1	.5 Marit	al status of male	es by HH	type (pe	rcentage)				
80% 70% 60% 50% 40% 20% 80% 50% 10% Married Never married, but Never married, not engaged Never married, not Widowed												
			1.0	6 Marita	al status of fema	les bv Hl	H type (pe	ercentage)				
70% 60% 50% 40% 30% 20% 10% 0%	%9: 8: Marrie	32.8%	Never m	1.7%	but Never m	earried, n paged		2%	3.4%	■Local C ■ Return ■ IDP (n=	ee (n	







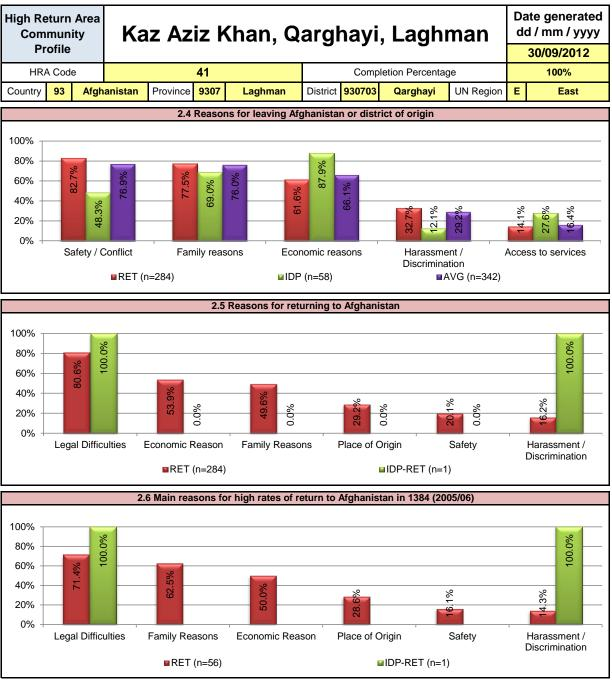
UNHCR	Baseline Surv	vey of Refugee	High Return	ee Areas	in Afgha	nista	an
High Return Area Community		iz Khan, Q	arghayi	, Lagh	man		e generated / mm / yyyy
Profile						3	0/09/2012
HRA Code	ge		100%				
Country 93 Afg	hanistan Province	9307 Laghman	District 930703	Qarghayi	UN Region	Е	East
		2. MIGRAT	ION PROFILE				
HRA with 56 ref witnessed the lar (2005/06), on av Since 1384 (2005) Of returnee and I 80.0% of IDP hous stated that they in All returnee hous they did so for sa stated economic harassment/discr Among IDP hous reasons for havin conflict reasons a Four-fifths of hou main reasons of	urnee household gest number of II erage, approxima i/06), an average DP households the seholds stated the tend to remain in eholds had sough afety reasons due reasons. A further imination. eholds, 87.9% citt ng fled their distr and over one-quar seholds stated the returning back to return. A further o	the year 1384 (2005 Is choosing to set DP arrivals with 10 ately 24 returnee h 5 IDP households p hat have settled in the tat they did so volur the area. ht asylum in either e to conflict. Over the er, 32.7% of return red economic reaso icts of origin. Appr ther stated access to hat legal difficulties to Afghanistan. Furt	tle in Kas Azi IDP households ouseholds per per year have c Afghanistan in ntarily. Of these Pakistan (99.3 three-quarters hee households ons and over two- poservices as ha and over two- her, 49.5% sta	z Khan. Als ds choosing year have hosen to set the last two all of return %) or Iran ( also cited fa s stated tha vo-thirds cite quarter also aving influen quarter cited tad family r	so, the yea to settle in chosen to ttle in Kas A years, 97.4 nee and all 0.4%) with amily reaso it they soug d family reaso cited safe ced their de d economic easons as	ar 13. HRA settle viziz K % of of IDI 82.7% ns ar ght as asons ty reas ecisio reas havir	<ul> <li>84 (2005/06)</li> <li>A. Since 1384</li> <li>a in the area.</li> <li>b in the area.</li> <li>b in to move.</li> </ul>















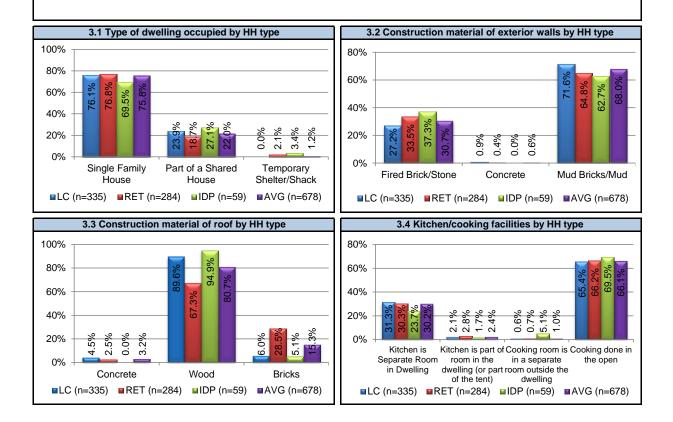
High Return Area Community Profile Kaz Aziz Khan, Qarghayi, Laghmai								nan	d	ate generated d / mm / yyyy 30/09/2012			
HRA	A Code	e			41			Comp	letion Percentag	je		100%	
Country 93 Afghanistan Province 9307 Laghman						Laghman	District	930703	Qarghayi	UN Region	Е	East	
	3. HOUSING STATUS PROFILE												

### Summary 3 1

Survey findings reveal that 77% of returnee households, 76% of local community households and 69% of IDP households currently occupy single family homes with the vast majority of remaining households across all three groups occupying part of a shared house. A further 3% of IDP households and 2% of returnee households were found to be living in temporary shelters or shacks. In the region of two-thirds of all dwellings were reported to be mud-brick or mud constructions with fired brick or stone being the main construction material of the vast majority of the remainder. Wood was reported to be the main construction material of the roofs of 95% of IDP dwellings, 90% of local community dwellings and 67% of returnee dwellings.

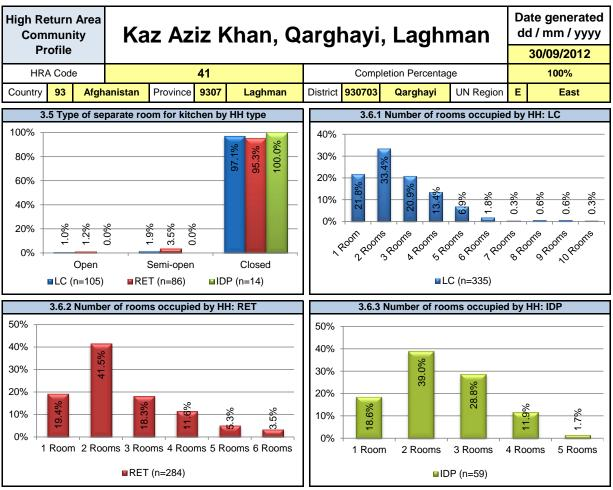
Two-room dwellings were revealed to be the most common dwelling type across the three groups with 42% of returnee households, 39% of IDP households and 33% of local community households occupying such dwellings. Single-room dwellings were the second most common dwelling type among local community households (22%) and returnee households (19%). Three-room dwellings were revealed to be the second most common dwelling type among IDP households (29%).

With regard to cooking facilities, 31% of local community households, 30% of returnee households and 24% of IDP households have a separate kitchen within the home. However, the majority of IDP households (69%), returnee households (66%) and local community households (65%) do their cooking in the open.















High Re Com	mun	ity		z Az	iz k	(han, Q	argl	nayi	, Laghı	man		ate generated d / mm / yyyy	
Pr	Profile											30/09/2012	
HRA	A Cod	e			41			Comp	letion Percentag	je		100%	
Country	93	Afgh	anistan	Province	9307	Laghman	District	930703	Qarghayi	UN Region	Е	East	
	4. WATER, ELECTRICITY, FUEL AND SANITATION												

## <u>Summary</u>

**Water**: Hand pump is the main source of water for 75.8% of local community households, 88.0% of returnee households and 72.9% of IDP households and it is located on average approximately 6 minutes away from local community and 7 minutes away from both returnee and IDP households. Open well also provides drinking water for 22.7% of local community households, 27.1% of returnee households and 23.7% of IDP households located on average 4 minutes away from both local community and returnee and 2 minutes away from both local community and returnee and 2 minutes away from both local community and returnee and 2 minutes away from both local community and returnee and 2 minutes away from IDP households.

**Electricity**: Of the 678 households surveyed, a total of 527 (77.7%) reported to have had access to an electricity supply in the 30 days prior to being surveyed. Solar power was the most important source of electricity for over 90% of all three household types. Proportionally more returnee households (8.1%) have access to battery compared to local community households (1.1%) and IDP households (2.4%). A further 0.7% of local community households have access to government generator.

**Fuel**: During the winter months, bushes, twigs/branches and straw are more used by 55.9% of IDP households compared to 39.4% of returnee households and 40.4% of local community households. On the other hand, more returnee households (46.8%) have no heating in the house compared to local community households (32.6%) and IDP households (30.5%). A further 15.9% of local community households, 7.7% of returnee and 6.8% of IDP households use animal dung for heating. Furthermore, 7.8% of local community, 5.3% of returnee and 5.1% of IDP households use firewood for heating in the dwelling.

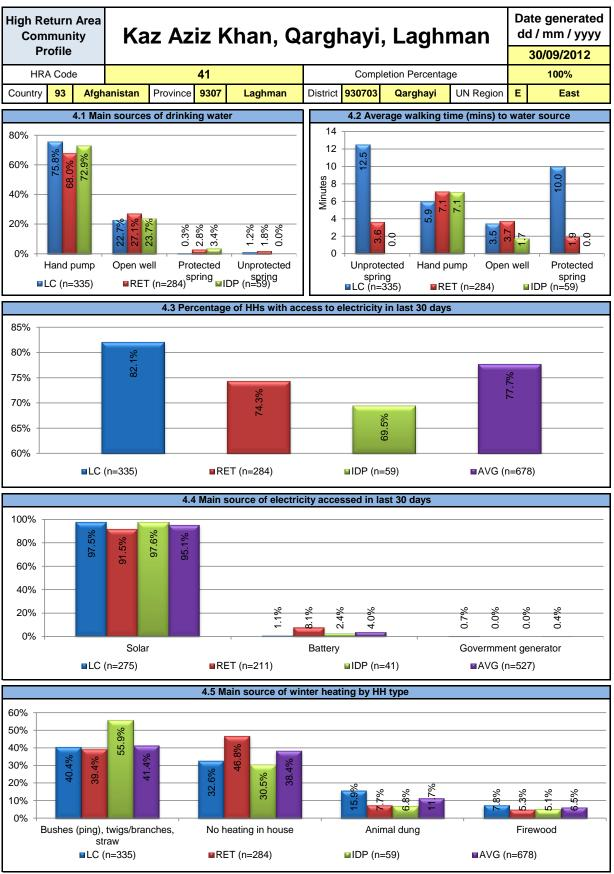
The main source of cooking fuel in past 30 days for local community (58.8%), returnee households (60.9%) and IDP households (76.3%) is bushes (ping), twigs/branches and straw. Proportionally, more local community households (22.1%) use animal dung for cooking compared to IDP households (6.8%) and returnee households (10.9%). A further, 11.5% of local community, 18.3% of returnee and 13.6% of IDP households use firewood. Gas is also used by 7.2% of local community, 9.9% of returnee and 3.4% of IDP households.

**Sanitation**: 74.3% of local community, 82.0% of returnee and 59.3% of IDP households have access to a traditional covered latrine. Proportionally, more IDP households (37.3%) use open field, bushes or sahrahi as their toilet compared to local community households (23.3%) and returnee households (16.2%). The other most important types of toilet are flush latrine and open pit.

Surveyors took note of whether any garbage or pools of stagnant water were observed in close proximity to the households they interviewed. 55.1% of local community households, 75.4% of returnee households and 45.8% of IDP households didn't have any garbage near their dwellings. A further, 36.2% of local community households, 21.1% of returnee households and 50.8% of IDP households had little garbage near their dwellings. Moreover, 8.7% of local community, 3.5% of returnee and 3.4% of IDP households had a lot of garbage near their dwellings. Also, over 93% of all three households didn't have any stagnant water near their dwellings. Approximately 7% of three household types had little stagnant water near their dwellings. A further, 3.9% of local community and 1.4% of returnee households had a lot of stagnant water near their dwellings.

















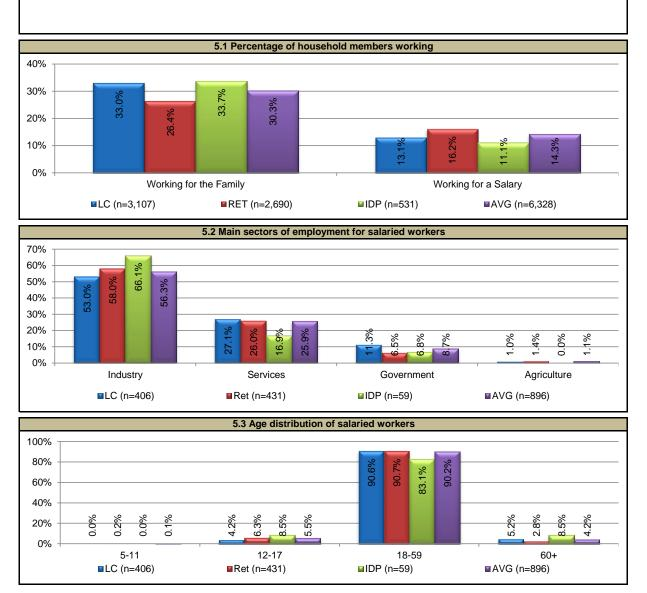


High Re Com Pr		ity		z Az	iz K	(han, Q	argl	nayi	, Laghı	nan	do	te generated d / mm / yyyy 30/09/2012
HRA	A Code	Э			41			Comp	letion Percentag	je		100%
Country	93	Afgh	anistan	Province	9307	Laghman	District 930703 Qarghayi UN Regi					East
	5 LABOUR & LIVELIHOODS											

## <u>Summary</u>

According to survey findings, 33.7% of IDPs, 33.0% of local community members and 26.4% of returnees are engaged in work for the family. Of those working for the family, 77.9% of returnees, 69.3% of IDPs and 65.7% of local community members are female. A further 16.2% of returnees, 13.1% of local community members and 11.1% of IDPs reported to be working for a salary, with males accounting for over 98.0% in each group. Industry represents the main employment sector for 66.1% of salaried IDPs, 58.0% of returnees and 53.0% of local community members. Proportionally more local community members (27.1%) are working in the service sector compared with returnee (26.0%) and IDP (16.9%) counterparts. Local community members (11.3%) were also more likely to be working in the government sector than both IDPs (6.8%) and returnees (6.5%). Only 1.4% of returnees and 1.0% of local community members reported to be working in agriculture.

Among those aged 12-17 years, 27 returnees, 17 local community members and five IDPs reported to be working. One returnee child aged 5-11 years was also reported to be in work.









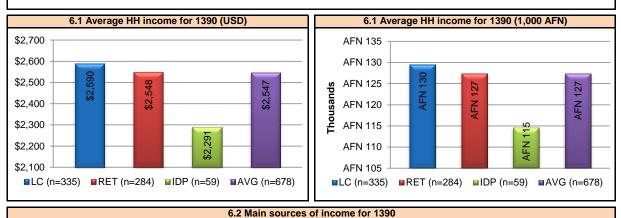
High Re Com Pr				z Az	iz k	(han, Q	argl	nayi	, Laghı	man	do	te generated d / mm / yyyy 30/09/2012
HRA	A Code	e			41			Comp	letion Percentag	je		100%
Country	93	Afgh	anistan	Province	9307	Laghman	District 930703 Qarghayi UN Regi					East
	6. HOUSEHOLD INCOME, DEBT, ASSETS AND EXPENDITURES											

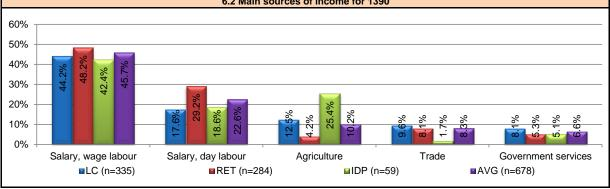
**Income:** Average household income in 1390 was USD 2,590 among local community households, USD 2,548 among returnee households and USD 2,291 among IDP households. Wage labour was the primary source of income for 48.2% of returnee households, 44.2% of local community households and 42.4% of IDP households. Proportionally more returnee households (29.2%) relied upon day labour than did IDP (18.6%) and local community (17.6%) households. Similarly, agriculture was a significant source of income for IDP households (25.4%) compared with local community (12.5%) and returnee (4.2%) households.

Average household debt was revealed to be USD 1,622 among returnee households, USD 1,572 among local community households and USD 1,425 among IDP households.

**Expenditure:** Average household expenditure in the month prior to being surveyed was USD 206 among returnee households, USD 200 among local community households and USD 170 among IDP households. Food supplies constituted the bulk (73.0%-78.0%) of monthly household expenditure for all three groups.

**Assets:** With regard to ownership of key household assets, 76.4% of returnee households, 71.2% of IDP households and 67.5% of local community households own a stove/gas balloon. A mobile telephone is owned by 92.2% of local community households, 91.9% of returnee households and 86.4% of IDP households. In the region of half of all households own a radio. Proportionally more IDP households (32.3%) own a bicycle than do returnee (28.9%) and local community (22.4%) households, and are also more likely to own a motorcycle. A car is owned by 11.0% of local community households, 6.3% of returnee households and 1.7% of IDP households.











**UN**OPS



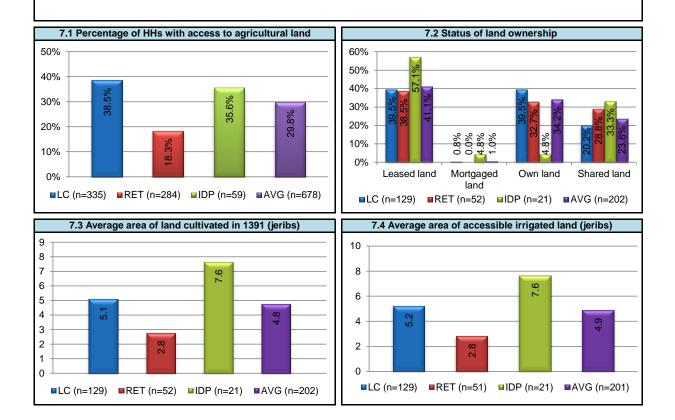


High Re Comi Pre				z Az	nan	do	ate generated d / mm / yyyy 30/09/2012					
	Frome										30/09/2012	
HRA	Code	Э			41			Comp	letion Percentag	je		100%
Country	93	Afgh	anistan	Province	9307	Laghman	District	930703	Qarghayi	UN Region	Е	East
	7. AGRICULTURE & LIVESTOCK											

## <u>Summary</u>

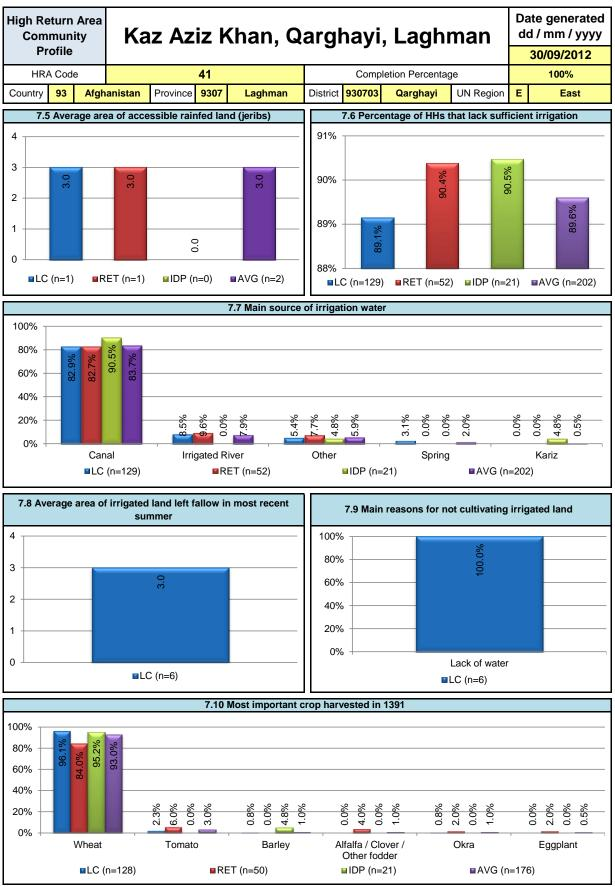
**Agriculture:** Of surveyed households, 38.5% of local community households, 35.6% of IDP households and 18.3% of returnee households have access to agricultural land. In 1391, on average, 7.6 jeribs of land were cultivated by IDP households, 5.1 jeribs by local community households and 2.8 jeribs by returnee households with access to agricultural land. The main reason for not cultivating more land was a lack of water. Wheat was the most important crop for 96.1% of local community households, 95.2% of IDP households and 84.0% of returnee households. Of the 678 households surveyed, only six local community households and one IDP household have access to a garden plot.

**Livestock:** Some form of livestock is owned by 67.8% of IDP households, 64.2% of local community households and 37.0% of returnee households. Among households that do, cows are owned by 90.2% of local community households, 82.5% of IDP households and 66.7% of returnee households. In the region of half of all households own chickens. A larger proportion of local community households (54.0%) own cattle than do IDP (45.0%) and returnee households (31.4%). Local community households (18.6%) and returnee households (14.3%) were significantly more like to own oxen than IDP households (2.5%). Similarly, IDP (12.5%) and local community (12.1%) households were more likely to own sheep than returnee households (8.6%). Comparable proportions (14.0%-18.0%) in all three groups own goats.





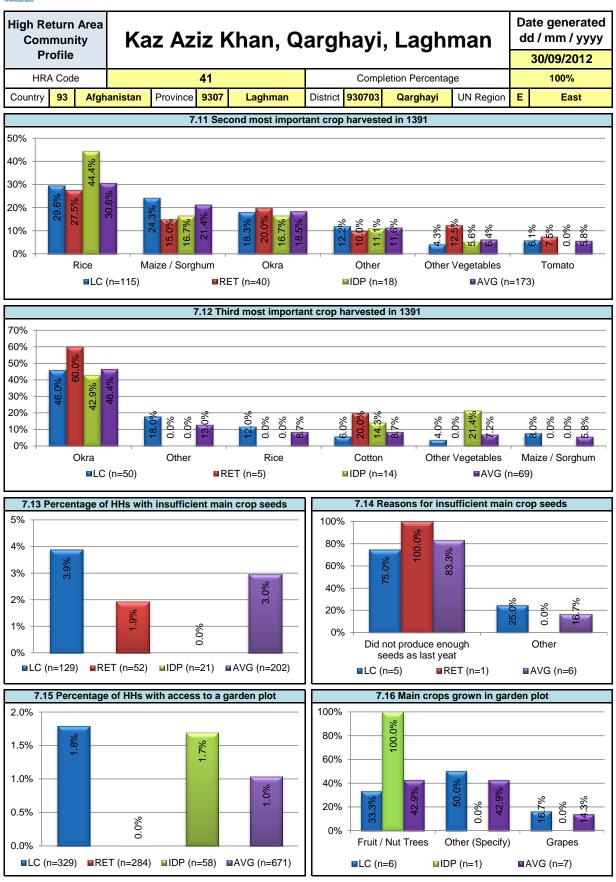




**UN**OPS

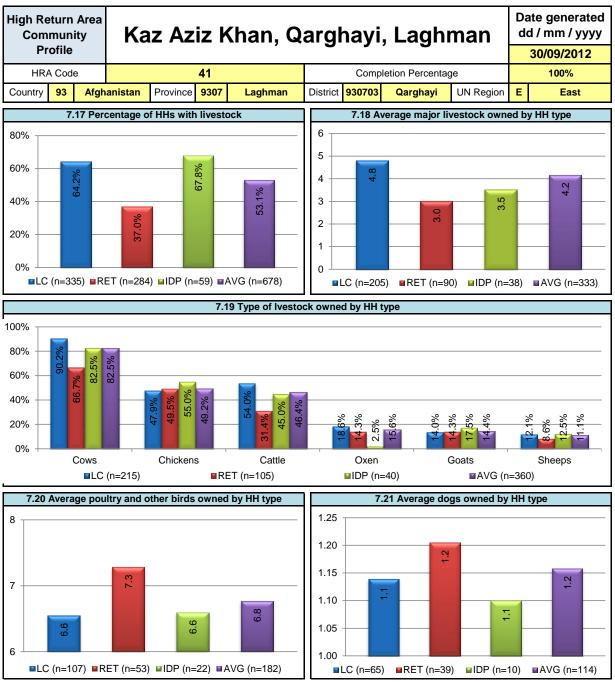






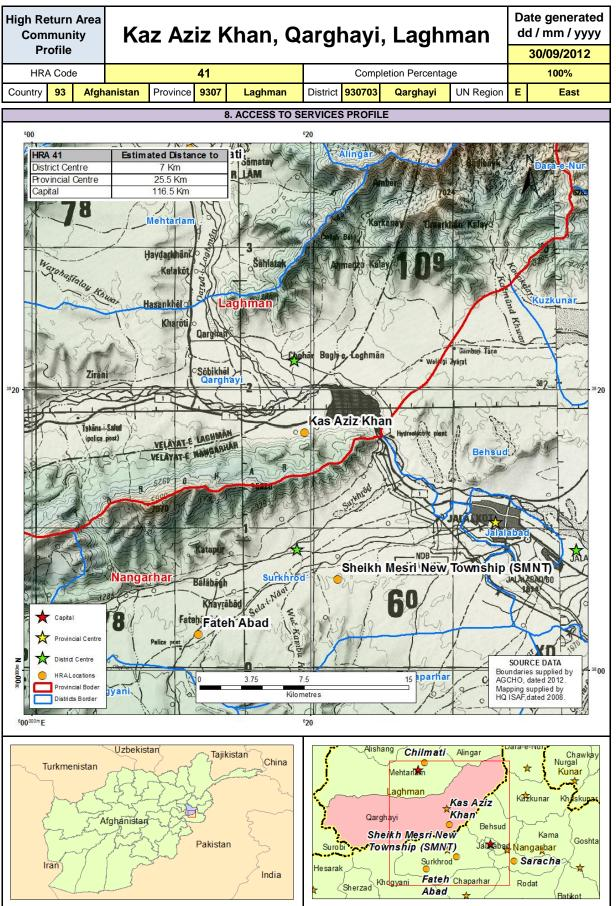












# **UN**OPS





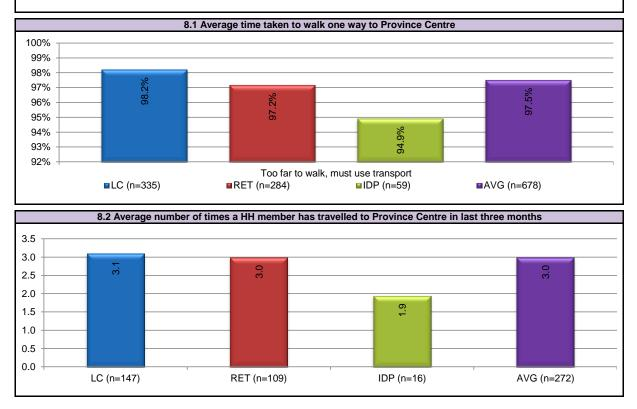
High Return Communi Profile		Ka	z Az	iz K	(han, Q	argl	nayi	, Laghr	nan	do	te generated d / mm / yyyy 30/09/2012
HRA Code	•			41			Comp	letion Percentag	е		100%
Country 93	Afgh	anistan	Province	9307	Laghman	District	930703	Qarghayi	UN Region	Е	East
8. ACCESS TO SERVICES PROFILE											

Over 90% of all three household types stated that the Provincial Centre is too far to walk to. In the last three months, the main reasons for travelling to the Provincial Centre for all three household types were to visit a government office or to work. Moreover, over two-quarters (53.1%) of local community and over two-quarters (54.9%) of returnee households stated that the nearest police station is 15-60 minutes away while over two-quarters (54.2%) of IDP households stated that the nearest police station is less than 15 minutes away.

(71.3%) of local community households, 71.1% of returnee and 67.8% of IDP households stated that public health centre is 15-60 minutes away. For the vast majority in all three community groups, the nearest private health clinic is 15-60 minutes away and too far to walk. The nearest hospital is too far to walk for all household types.

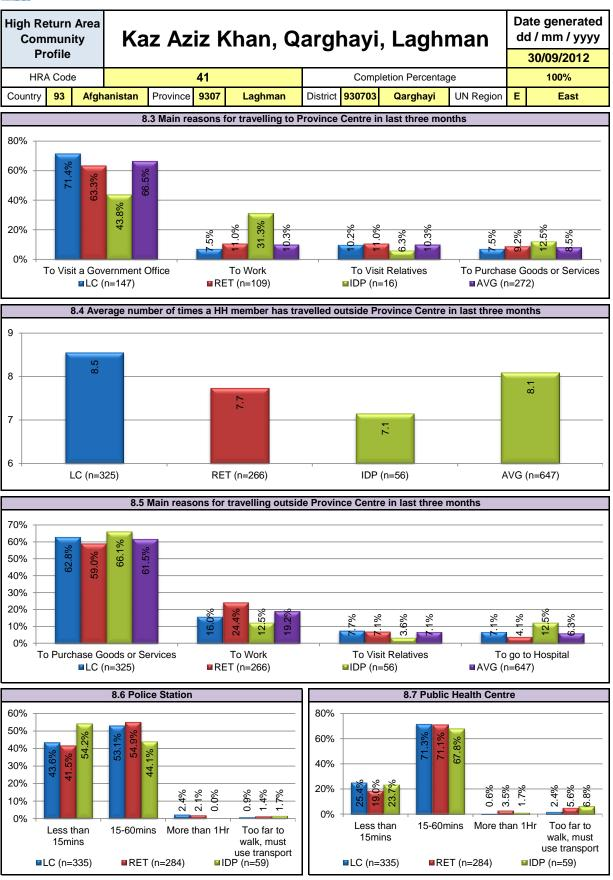
Vast majority of all three household types stated their employment area is less than 15 minutes away. Over 80% of all three household types stated their access to transport is less than 15 minutes away.

The nearest primary, secondary and high schools for boys and girls among all three household types are located 15-60 minutes far.



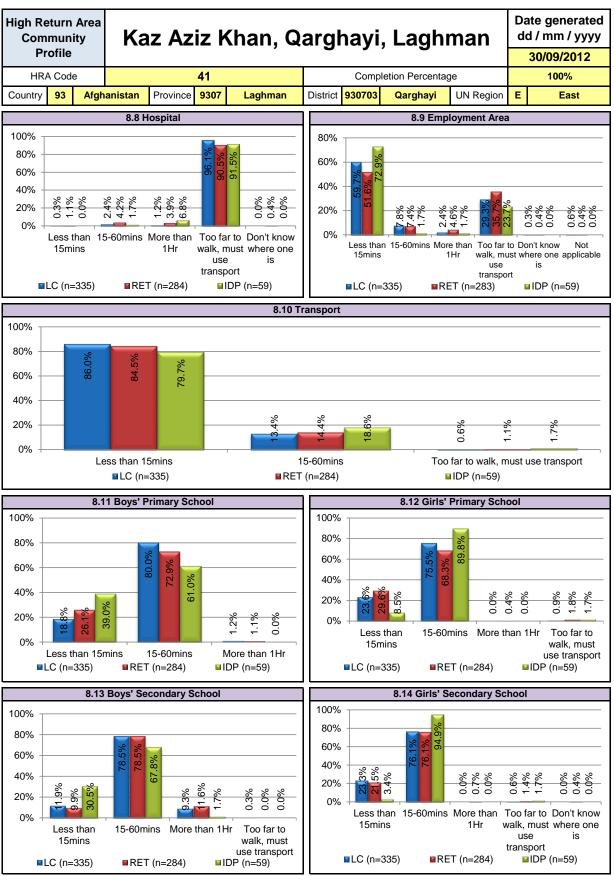
















High Return Area Community	Kaz Azi	z Khan, Q	arghayi	, Laghr	man	_	generated nm / yyyy
Profile			0,	, U		30/0	09/2012
HRA Code	4	41	Comp	pletion Percentag	je		100%
Country 93 Afgh	anistan Province	9307 Laghman	District 930703	Qarghayi	UN Region	Е	East
8	.15 Boys' High Schoo	ol		8.16 Girls	' High Schoo	ol	
100% 80% 60% 40% 20% C 0% Less than 15mins LC (n=335)	15-60mins More th ■ RET (n=284)		100% 80% 60% 40% 20% 0% Less t 15m ■LC (n=	than 15-60mins	1Hr v	valk, must use transport	% %       ö ö ö       Don't know       where one       is       (n=59)
		8.17 Drinki	ng Water Source				
100% 80% 60% 40%	94.4% 96.6%						
20%		5.7% 4.9% 3.4%	0.0	0.4%	0.0	0.4%	0.0%
	nan 15mins	15-60mins	More than 1Hr Not applicable				
	■LC (n=335)	∎ RI	■RET (n=284) ■IDP (n=59)				







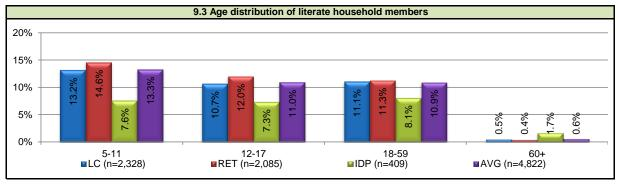
High Return Area Community Profile Kaz Aziz Khan, Q								nayi	, Laghi	man	Date generated dd / mm / yyyy 30/09/2012			
HRA	Code	)			41			Comp	letion Percentag	je		100%		
Country	93	Afgh	anistan	Province	9307	Laghman	District	930703	Qarghayi	UN Region	Е	East		

Among those aged five years and over, 35.5% of the local community, 38.4% of returnees and 24.7% of IDPs reported to be literate. Of these, 51.2% of local community males, 54.2% of returnee males and 36.7% of IDP males reported to be literate. Similarly, 18.6% of local community females, 20.5% of returnee females and 11.3% of IDP females reported to be literate.

Among adults aged eighteen years and over, 91.2% of local community males, 90.0% of returnee males and 90.9% of IDP males did not achieve any school grade. Similarly, over 98% females across local community and returnee households and all females of returnee households had not achieved any school grade.

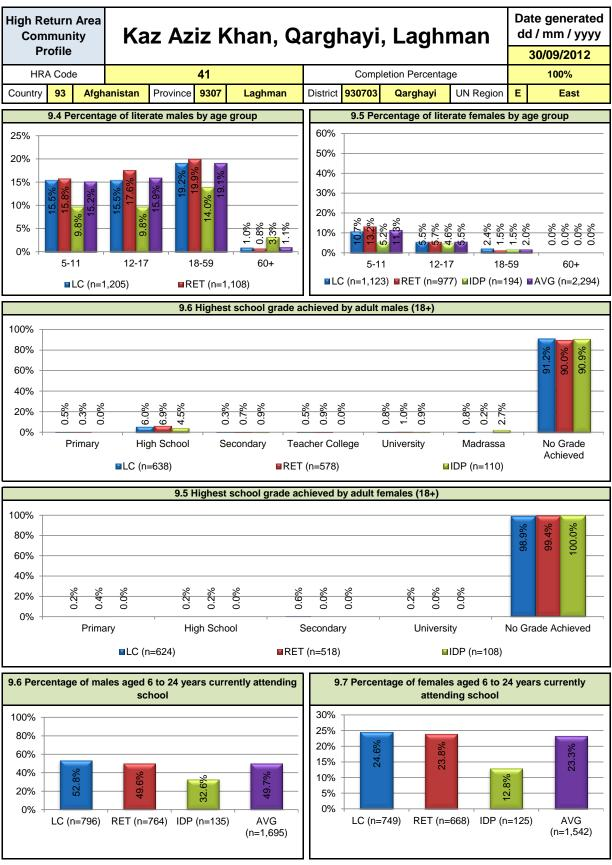
Among males aged 6 to 24 years, 52.8% of local community males, 49.6% of returnee males and 32.6% of IDPs males reported to be currently attending school. Among females aged 6 to 24 years, 24.6% of local community females, 23.8% of returnee females and 12.8% of IDP females reported to be currently attending school. The main reason for not attending school given by those aged 6 to 24 years across all three groups was because family didn't allow them. Furthermore, 17.7% of local community members, 18.8% of returnee members and 22.5% of IDP members of those aged 6 to 24 years stated that they cannot attend school because they didn't like school or didn't learn enough. A further, 11.5% of those aged 6 to 24 years across all three groups didn't attend school because child needed to work to help family.

9.1	Male litera	cy rate with	iin each ag	e group by	y househo	old type	9.	2 Female li	teracy rate	within each type	age grou	p by hous	sehold
	Male		Age Gr	oup		Total		Female		Age Gr	oup		Total
	Male	5-11	12-17	18-59	60+	TOLAI		remaie	5-11	12-17	18-59	60+	Total
	Total	323	246	551	85	1205		Total	287	215	583	38	1123
С	Yes	187	187	231	12	617	Ľ	Yes	120	62	27	0	209
	%	57.9%	76.0%	41.9%	14.1%	51.2%		%	41.8%	28.8%	4.6%	0.0%	18.6%
	Total	273	257	531	47	1108	_	Total	276	186	496	19	977
ШШ	Yes	175	195	221	9	600	ШХ	Yes	129	56	15	0	200
ш	%	64.1%	75.9%	41.6%	19.1%	54.2%	Ľ.	%	46.7%	30.1%	3.0%	0.0%	20.5%
	Total	64	41	90	20	215	_	Total	48	38	96	12	194
ЧŪ	Yes	21	21	30	7	79	ЧD	Yes	10	9	3	0	22
_	%	32.8%	51.2%	33.3%	35.0%	36.7%	_	%	20.8%	23.7%	3.1%	0.0%	11.3%
Γ.	Total	660	544	1172	152	2528		Total	611	439	1175	69	2294
ALL	Yes	383	403	482	28	1296	ALL	Yes	259	127	45	0	431
1	%	58.0%	74.1%	41.1%	18.4%	51.3%	4	%	42.4%	28.9%	3.8%	0.0%	18.8%



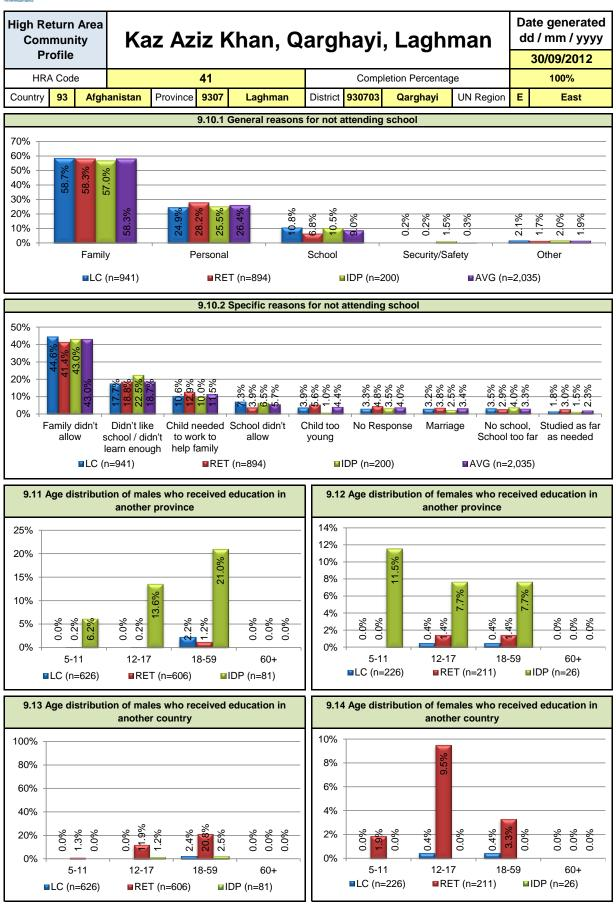
















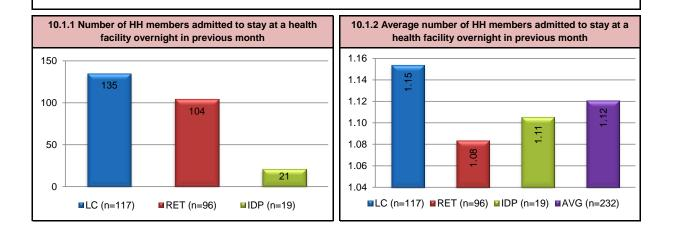


High Re Com	mun	ity		z Az	nan	Date generated dd / mm / yyyy								
Profile										30/09/2012				
HRA	A Cod	е			41			Comp	letion Percentag	je	100%			
Country	93	Afgh	anistan	Province	9307	Laghman	District	930703	Qarghayi	UN Region	E East			
	10. HEALTH PROFILE													

34.9% of local community households, 33.8% of returnee and 32.2% of IDP households had between one and two household members admitted to a health facility as an inpatient over the course of the previous month. 65.7% of local community, 72.9% of returnee and 72.9 of IDP households also had at least one member receive care from a health provider, a pharmacy or traditional healer without having to stay overnight. The private health facility was visited most by all three household groups, followed by the Regional Hospital and comprehensive health centre. The most common reasons for seeking medical treatment by local community households were infectious problems (36.5%), respiratory problems (18.3%), digestive problems (18.0%) and pregnancy problems (4.3%). Similarly, for returnee households the most common reasons were infectious problems (35.5%), respiratory problems (19.5%), and treatment of digestive problems (11.0%). Among IDP households, the main reasons for seeking medical treatment were infectious diseases (34.4%), digestive problems (14.1%), and treatment of respiratory problems (12.5%).

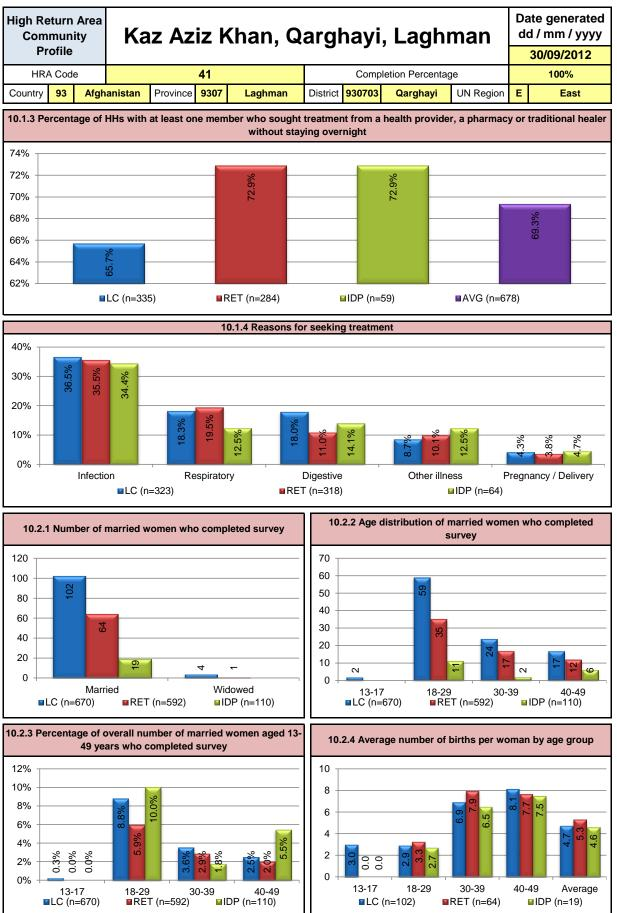
Of the 1,372 females aged 13-49 years that were included in the survey, a total of 185 were reported to be married among local community households (n=102), returnee households (n=64) and IDP households (n=19). Based on this data, the average number of births stands at 4.7 for local community females, 5.3 for returnee females and 4.6 for IDP females. Correspondingly, the average number of infant/child deaths is 0.3 for local community females, 0.5 for returnee females and 0.2 for IDP females. Of the 172 females aged 13-49 years that have given birth, 70.3% of local community females, 90.5% of returnee and 66.7% of IDP females received antenatal care during their last pregnancy with an average of 4.09 antenatal care visits per mother, and 13.7% had the assistance of a midwife during delivery.

With regard to children under the age of five, 90.5% of local community children, 85.2% of returnee children and 84.0% of IDP children have been registered with the civil authorities. Over the course of the previous month, 94.7% of local community under-fives, 81.1% of returnee under-fives and 96.0% of IDP under-fives have received a Vitamin A capsule, and 11.1% of local community children, 21.3% of returnee children and 4.0% of IDP children have suffered from diarrhea. Furthermore, 1.6% of local community children, 11.5% of returnee children, and 4.0% of IDP children have a persistent cough.





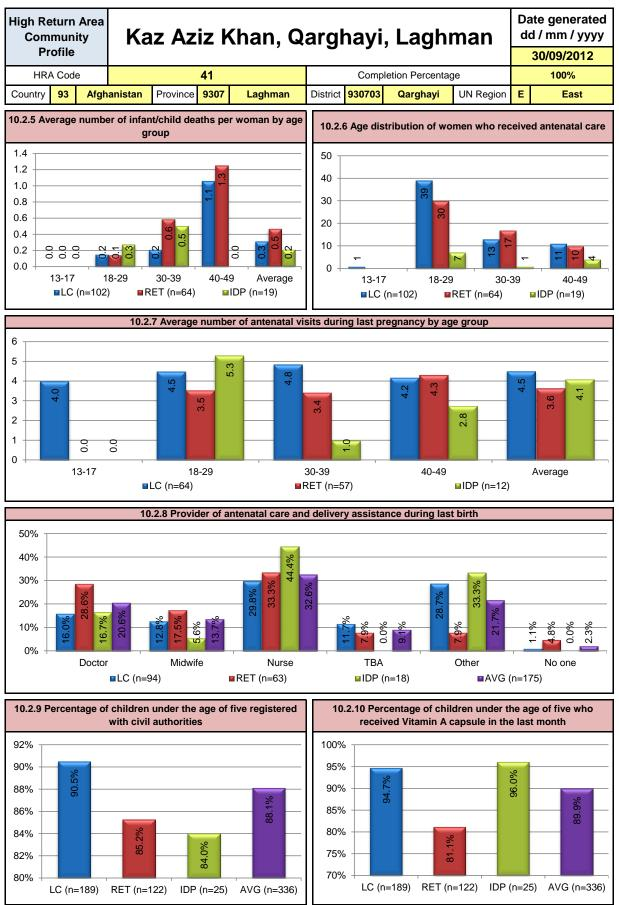
















High Retu Comm	unity	Ka	z Az	iz k	(han, Q	argl	hayi,	Lagh	man	Date generated dd / mm / yyyy		
Prof	file				•	U		U		;	30/09/2012	
HRA (	Code			41			Comple	etion Percenta	ge		100%	
Country	93 Afgh	anistan	Province	9307	Laghman	District	930703	Qarghayi	UN Region	Е	East	
25% 20% 15% 10% 5% 0%	-		the last m	•	f five who had	10.2.1 14% 12% 10% 8% 6% 4% 2% 0%	LC (n=	Cough in	the last mor	-	f five who had a	
10.2.13 Pe			in the last		f five who had							

LC (n=189)

RET (n=122) IDP (n=25) AVG (n=336)





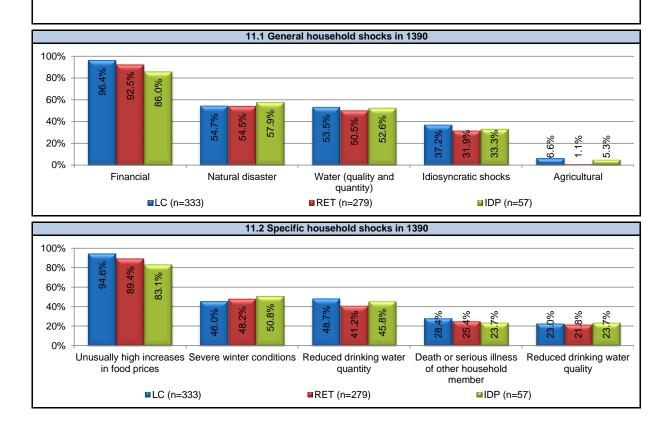


High Re Com	muni			z Az	iz k	Khan, Q	argl	nayi	, Laghı	nan					
Profile 30/09									30/09/2012						
HRA	HRA Code 41						Completion Percentage					100%			
Country	93	Afgh	anistan	Province	9307	Laghman	District	930703	Qarghayi	UN Region	Е	E East			
-	11. HOUSEHOLD SHOCKS AND COPING STRATEGIES														

Among local community households, 94.6% have experienced unusually high increases in food prices. Over two-fifths (46.0%) of local community households have been affected by severe winter conditions, twoquarters (48.7%) by reduced drinking water quantity, over one-quarter (28.4%) by death or serious illness of other household member and one-quarter 23.0% by reduced drinking water quality. 95.8% of local community households have responded by decreasing expenditures. A further, two-fifths (39.7%) of local community households received help from others in the community, 29.3% reduced quantity of diet, 29.0% reduced quality of diet and one-quarter (23.9%) took loans in order to cope with shocks faced.

Among returnee households, 89.4% have experienced unusually high increases in food prices. Over two-fifths (48.2%) of returnee households have been affected by severe winter conditions, two-fifths (41.2%) by reduced drinking water quantity, one-quarter (25.4%) by death or serious illness of other household member and one-fifths 21.8% by reduced drinking water quality. 90.5% of returnee households have responded by decreasing expenditures. A further, one-third (33.1%) of returnee households received help from others in the community, 32.0% reduced quantity of diet, over one-third (34.5%) reduced quality of diet and 35.2% took loans in order to cope with shocks faced.

Among IDP households, 83.1% have experienced unusually high increases in food prices. Two-quarters (50.8%) of IDP households have been affected by severe winter conditions, two-fifths (45.8%) by reduced drinking water quantity, one-quarter (23.7%) by death or serious illness of other household member and reduced drinking water quality. 84.7% of IDP households have responded by decreasing expenditures. A further, approximately one-third (30.5%) of IDP households received help from others in the community, over one-third (37.3%) reduced quantity of diet, over one-fifth (22.0%) reduced quality of diet and 28.8% took loans in order to cope with shocks faced.









High Return Area Community Profile	Ka		ate generated d / mm / yyyy 30/09/2012								
HRA Code		41		Cor	pletion Percenta	ige		100%			
Country 93 Afgh	anistan	Province 9307	Laghman	District 93070	3 Qarghayi	UN Region	Е	East			
11.3 General coping strategies employed in response to household shocks in 1390											
100% 80% 60% 40% 20% Reduced expenditure Food reduction (quality or Loans, credits, Help from community Illness or drug addiction											
	LC (r	quantity n=333)	,	mortgaging T (n=279)		∎IDP (n=57)					
	11.4 Sp	pecific coping stra	ategies employed	d in response to	household sho	ocks in 1390					
100% 80% 60% 40% 20% 0% Decreased ex	xpenditure	Received he others in the cc		C c c c c c c c c c c c c c c c c c c c	t Reduced qua	No.	23.9%	المعرفة معرفة م Fook loans			
	∎LC (n			Г (n=279)		∎IDP (n=57)					







High Re Com	muni			z Az	iz k	(han, Q	argl	nayi	, Laghı	nan		ite generated d / mm / yyyy	
Profile											30/09/2012		
HRA	A Code	e			41			Comp	letion Percentag	je	100%		
Country 93 Afghanistan Province 9307 Laghman						Laghman	District	930703	Qarghayi	UN Region	Е	East	
	12. PROTECTION PROFILE												

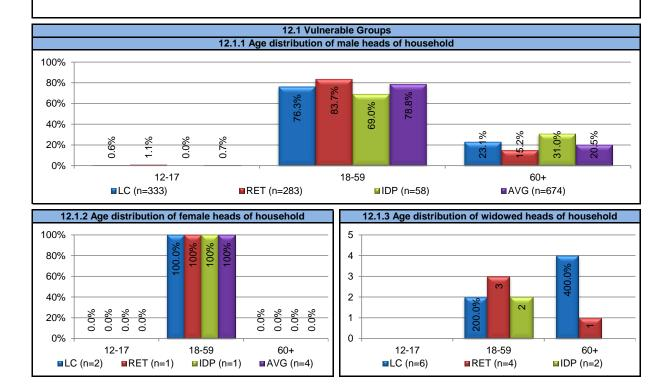
Of the 678 households surveyed, 78.8% had an adult male aged 18-59 years as head of household. The head of household of two local community households and three returnee households were a male aged 12-17 years. Moreover, two local community households, one returnee household and one IDP household have an adult female aged 18-59 years as head of household. A total of 138 households had an elderly (aged 60+) head of household of whom none were female. Six local community households, four returnee households and two IDP household were headed by a widow or widower.

Four local community males and 11 females, one returnee male and eight females and one IDP male and one female aged 13-17 years was reported to be married. Among married adults, a total of 66 local community females, 36 returnee and six IDP females reported to have been under-18 years of age at the time of marriage.

12.7% of local community, 4.7% of returnee households and 10.5% of IDP households contained more than one wife.

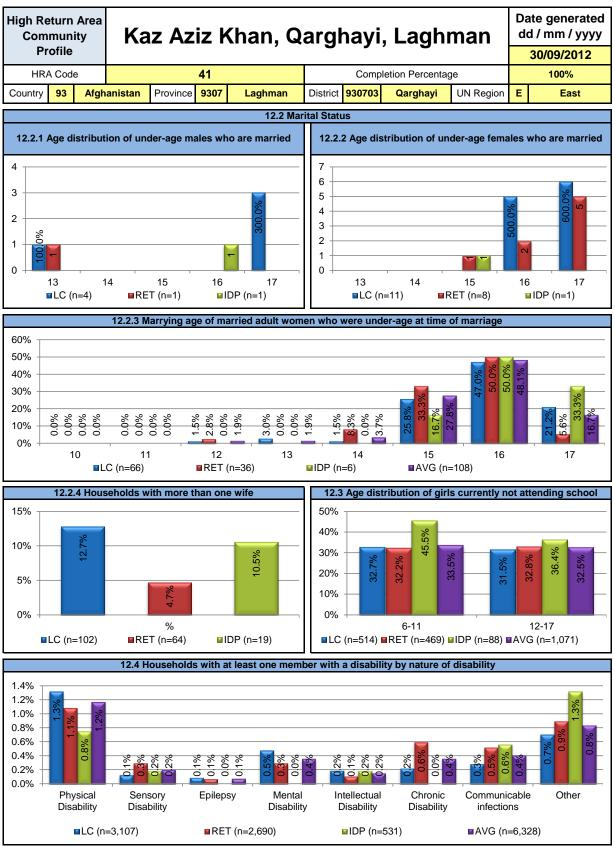
The survey found 227 people living with a disability of which 48.9% were male. The most common disabilities were reported to be either physical (32.6%) or communicable infections (11.5%) in nature. 57.9% of disabled local community, 67.3% of disabled returnees and 62.5% of disabled IDPs were adults aged 18-59 years. 15.9% of disabled people in local community households, 7.6% of disabled people in returnee households and 18.8% of disabled people in IDP households were aged 60 years and over.

Of the 1,071 females aged 6-17 years, 81.8% of IDP females, 64.2% of local community females and 65.0% of returnee females are currently not attending school.









INOPS 🖉





High Re Com	mun	ity		z Az	man	Date generated dd / mm / yyyy						
Profile										30/09/2012		
HRA	A Cod	е			41			Comp	letion Percentag	je		100%
Country 93 Afghanistan Province 9307 Laghman District 930703 Qarghayi UN Region							E East					
	13. Child Labour											

Among households surveyed, a total of 50 children were reported to be working and include 17 children aged 12-17 years among local community households, 1 child aged 5-11 years and 27 children aged 12-17 years among returnee families, and 5 children aged 12-17 years among IDP families.

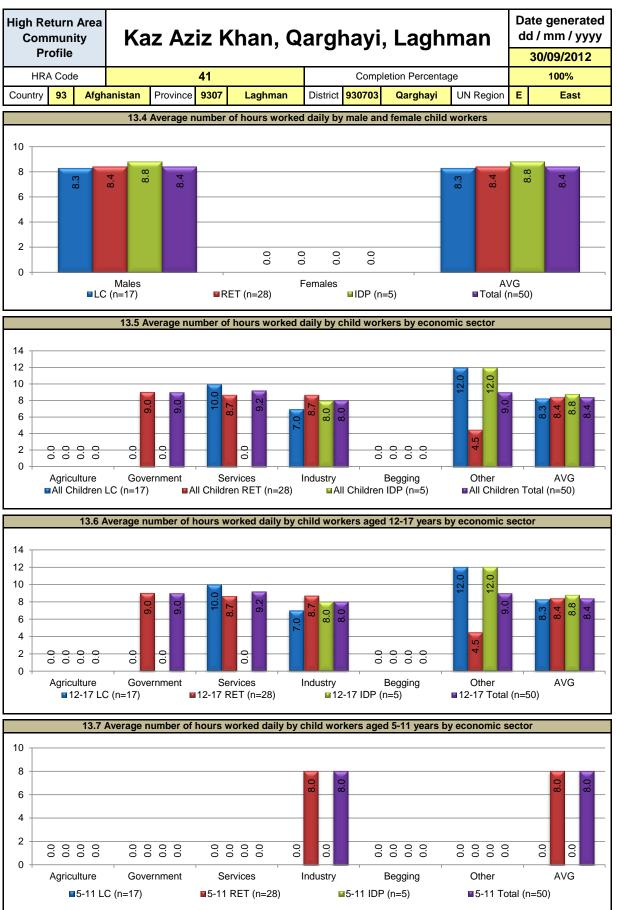
Child workers belonging to local community households were reported to be working on average of 8.3 hours per day with 47.1% of them were reported to be day labourers and 35.3% were self-employed. Child workers belonging to returnee households were reported to be working an average of 8.4 hours per day with 53.6% of returnee child workers reported to be day labourers and 21.4% were both salaried workers and self-employed. Child workers of IDP families work an average of 8.8 hours per day and 80.0% were reported to be day labourers and 20.0% were salaried workers.

Vast majority of children of local community and returnee households and all of IDP housheolds were engaged in industry sector. The second most common sector for child workers among local community and returnee households is services sector.

			13.1 Dist	ribution	of child	workers	by age a	and gend	ler				
100%													
10070							%	%	%0				
							100.0%	96.4% 100.0%	98.0				
50%							10	6 5	0				
%0.0	3.6% 0.0%						3	0.0%	%	8			
	3.6% 0.0%	2.0% 0.0% 0.0% 0.0%									0.0	0.0	0.0
0%						1		1 40 4		1		40.47	
	Male 5-11 LC (n=17)		<b>D</b>	Female ET (n=28			™ IDP (r	ale 12-17		Tot	Female al (n=50)	e 12-17	
					5)			1=5)			ai (n=50)		
		13.	2 Distrib	ution of	male chi	ld worke	ers by ag	ge and se	ector				
Children Moles		Day La	abourer	Salaried	Worker	Self-En	nployed	Own B	usiness	Unpaid	I Family	To	otal
Children Males	Age Group	Number	%	Number	%	Number	%	Number	%	Number	%	Number	%
	5-11	0	#DIV/0!	0	#DIV/0!	0	#DIV/0!	0	#DIV/0!	0	#DIV/0!	0	#DIV/0!
LC ( <i>n=0</i> )	12-17	8	47%	3	18%	6	35%	0	0%	0	0%	17	100%
	Total Children	8	47%	3	18%	6	35%	0	0%	0	0%	Tota         Number       0       #         17       17       1         27       28       #         0       #       5       5         1       27       28       #         0       #       5       5         1       1       27       28         0       #       5       5         1       49       5       5         5       5       5       5         1       49       50       5         Number       0       #         0       #       0       1         0       0       #       0       1         0       0       0       0       0         0       0       0       0       0	100%
	5-11	1	100%	0	0%	0	0%	0	0%	0	0%	1	100%
RET <i>(n=</i> 26)	12-17	14	52%	6	22%	6	22%	1	4%	0	0%	le 12-17 ) Number ! 0 17 17 17 17 27 28 ! 0 5 5 5 1 49 50	100%
	Total Children	15	54%	6	21%	6	21%	1	4%	0	0%	28	100%
	5-11	0	#DIV/0!	0	#DIV/0!	0	#DIV/0!	0	#DIV/0!	0	#DIV/0!	-	#DIV/0!
IDP <i>(n=</i> 22)	12-17	4	80%	1	20%	0	0%	0	0%	0	0%	-	100%
	Total Children	4	80%	1	20%	0	0%	0	0%	0	0%	5	100%
	5-11	1	100%	0	0%	0	0%	0	0%	0	0%	-	100%
Total (n=48)	12-17	26	53%	10	20%	12	24%	1	2%	0	0%	49	100%
	Total Children	27	54%	10	20%	12	24%	1	2%	0	0%	50	100%
		13.3	Distribu	ition of f	emale ch	hild work	ers by a	ge and s	ector				
Children Females	Age Group	Day La	abourer	Salaried	Worker	Self-En	nployed	Own B	usiness	Unpaid	I Family	To	otal
Children Females	Age Gloup	Number	%	Number		Number	%	Number	%	Number	%	Number	
	5-11	0	#DIV/0!	0	#DIV/0!	0	#DIV/0!	0	#DIV/0!	0	#DIV/0!	0	#DIV/0!
LC (n=0)	12-17	0	0%	0	0%	0	0%	0	0%	0	0%	0	0%
	Total Children	0	0%	0	0%	0	0%	0	0%	0	0%	0	0%
	5-11	0	0%	0	0%	0	0%	0	0%	0	0%	0	0%
RET <i>(n=</i> 26)	12-17	0	0%	0	0%	0	0%	0	0%	0	0%	-	0%
	Total Children	0	0%	0	0%	0	0%	0	0%	0	0%	-	0%
	5-11	0	#DIV/0!	0	#DIV/0!	0	#DIV/0!	0	#DIV/0!	0	#DIV/0!	-	#DIV/0!
IDP <i>(n=22)</i>	12-17	0	0%	0	0%	0	0%	0	0%	0	0%	-	0%
	Total Children	0	0%	0	0%	0	0%	0	0%	0	0%	-	0%
	5-11	0	0%	0	0%	0	0%	0	0%	0	0%	-	0%
Total <i>(n=48)</i>	12-17	0	0%	0	0%	0	0%	0	0%	0	0%	-	0%
	Total Children	0	0%	0	0%	0	0%	0	0%	0	0%	0	0%



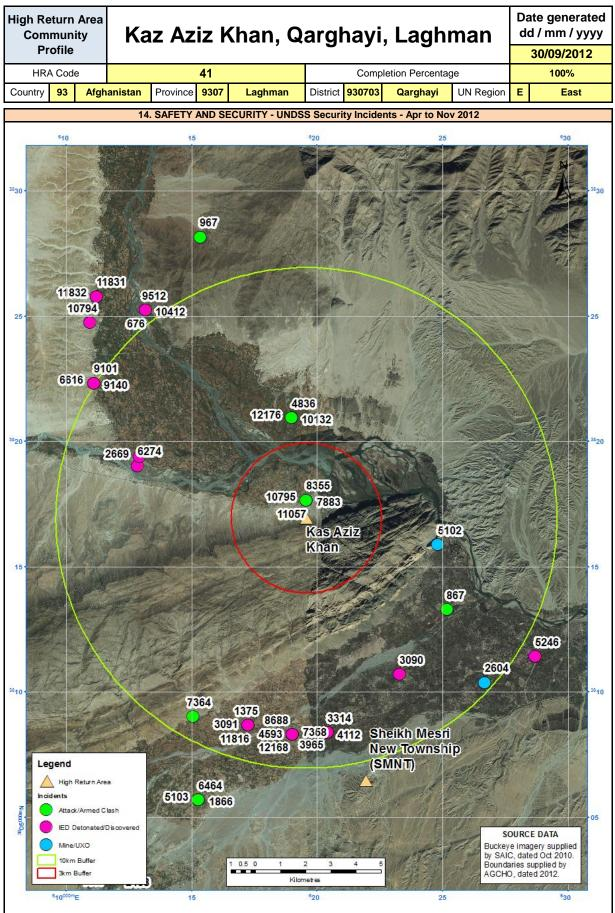






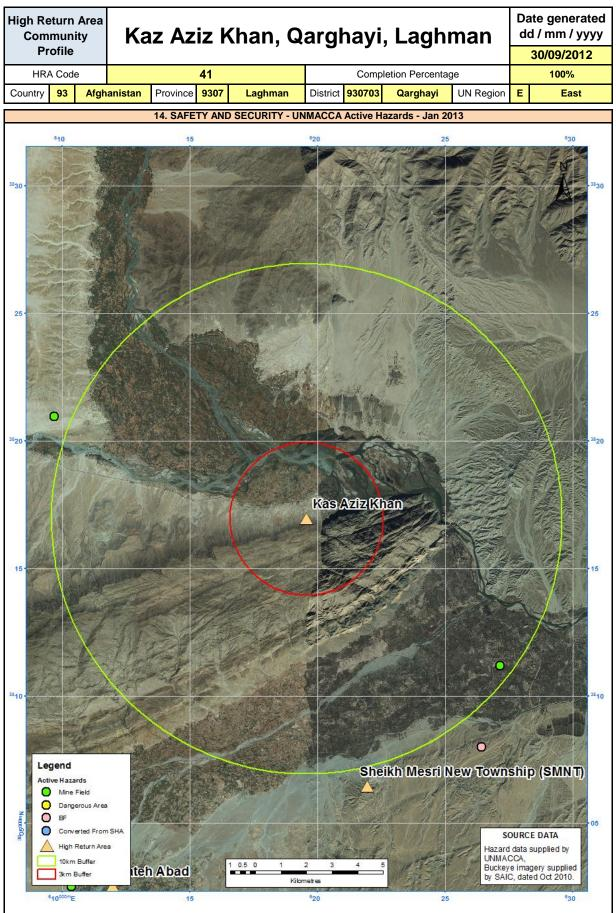
















UNHCR E	Baseline Survey o	of Refugee	High Return	ee Areas i	in Afgha	nista	in	
High Return Area Community	Kaz Aziz ł	Khan, Q	arghayi	, Laghi	man		e gene / mm /	
Profile						3	0/09/2	012
HRA Code	41	1		etion Percentag	,		100%	
Country 93 Afgh	anistan Province 9307	Laghman	District 930703	Qarghayi	UN Region	E	Ea	st
		14. SAFETY	AND SECURITY					
Summary The security situat all three groups.	ion in the district was	described as	"moderately se	cure" by 95.	0% or mor	e of h	ouseh	olds in
personal safety ar fearing for their sat On the subject of	fety, almost all house nd security or that of fety compared with ref policing in the district,	their family, v arnee (1.8%)	vith proportiona and local comm	Ily more IDI nunity (0.9%)	P (6.8%) h ) househol	ouseł ds.	nolds "	'never"
	cholds surveyed in K perienced some form						ree re	turnee
		14. Safety	and Security					
	14.1	Views on securi	ty situation in the o	district				
100% 80% 60% 40% 20% & % 0% Very se	<u>م</u>	secure Not se	% % % 2 0 0 2 0 0 2 0 0 2 0 2 0 2 0 2	% % 0 0 Moderately ir	o o lDP (n=59)	% O Very	% 0. 0. 0. 0. 0. 0. 0. 0. 0. 0. 0. 0. 0.	æ
	14.2 Frequency of	fear for person	al safety and secu	rity or that of fa	amily			
	14.2 Frequency of		al salety and secul	ity of that of ta	анну			
100% 80% 60% 40% 20%	8% 94.9% 96.1%	93.2%	% % % %	~~~~~~~~~~~~~~~~~~~~~~~~~~~~~~~~~~~~~~~	~~~~~~~~~~~~~~~~~~~~~~~~~~~~~~~~~~~~~~~	%	~~~~~~~~~~~~~~~~~~~~~~~~~~~~~~~~~~~~~~~	%
	.9		4.2% 2.1% 0.0%	0.0%	0.0%	0.0%		0.0%
Nev	er Sometin ■LC (n=335)		Rarely et (n=284)	Mostly	/ IDP (n=59)		Often	
	14.	3 Satisfaction w	ith police in the dis	strict				
100% 80% 60% 40%	96.4%	96.6%	0 0 0					
20% × 20% ×			0.0%	1.2%	0.0%	0.3%		0.0%
Very sa	tisfied Moderately s LC (n=335)		Not satisfied et (n=284)	Moderately dis	satisfied IDP (n=59)	Very o	dissatisf	ied

