

KEY FIGURES

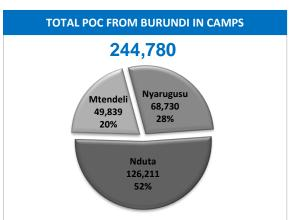


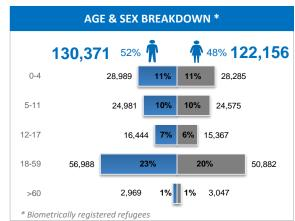
348.019 Total POC in Tanzania

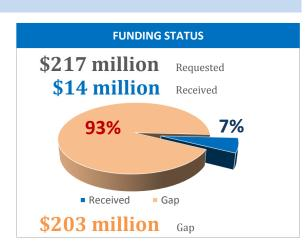
315,681 Total POC in camps

276.692 Total POC from Burundi

Refugees from Burundi 241,755 biometrically registered







PROTECTION

of individuals who received MSR support (PSS, legal, medical and

3.650 Target:

Current:

Gap/Target: 60%

safety)

Gap/Target:

Target:

Current:

Gap/Target:

75% Target:

% of children aged 15-18 enrolled

50%

95%

EDUCATION

65% Current:

14%

in secondary education

① Target borderline (≥75% of the target)

% of children aged 6-14 yrs enrolled in primary education

1,000 population/month

HEALTH

Crude Mortality Rate (CMR) - per

0.7 Target:

0.2 Current:

Gap/Target: No gap

WASH

litres of safe drinking water per persons per day

20 Target:

Current: 18

10% Gap/Target:

FOOD

% of refugees receiving timely monthly food assistance

100% Target:

Current: 97%

Gap/Target: 3%

SHELTER

% of households living in adequate dwellings (Transitional Shelters)

38% Target:

34% Current:

Gap/Target: 11%

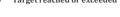
% of at risk children identified screened and registered

100% Target:

Gap/Target:

99.8% 🔎 Current:

Target reached or exceeded









0.2%















Under 5 Mortality Rate (U5MR) per 1,000 population/month

1.5 Target:

Current:

Gap/Target: No gap

Target not met (<75% of the target)

CENTRAL

EMERGENCY

% of households with family latrines

40% Target:

Current:

16% Gap/Target:

% of required food quantity distributed (2,100 kcal)

100% Target:

Current:

11% Gap/Target:

of educational facilities

constructed or improved

153 Target:

133 Current:

13% Gap/Target:

UNHCR gratefully acknowledges generous support from following partners in Nduta Camp:





Tanzania









Save the

This document is prepared by For more information, contact tankb@unhcr.org or visit: https://data2.unhcr.org/en/situations/burundi/location/2034