PRESENTATION

RRRP INDICATORS MONITORING TANZANIA

20 July, 2016 UNHCR, Kibondo Sub Office

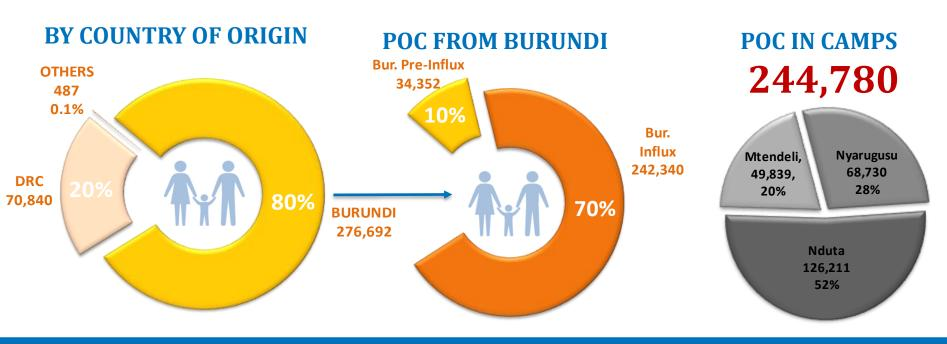




CONTEXT: TANZANIA RP (POC)

REFUGEES & ASs IN TANZANIA > 348,019

(As of 30 June 2017)





CONTEXT: TANZANIA RP (2017 PROJECTION)

POC IN CAMPS

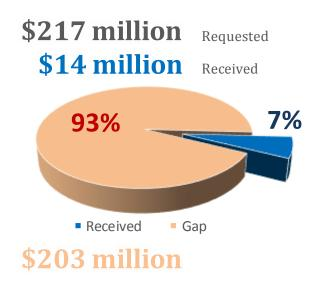
244,780

TANZANIA RESPONSE
Projection end Dec
319,000

EXPECTING NEW ARRIVAL

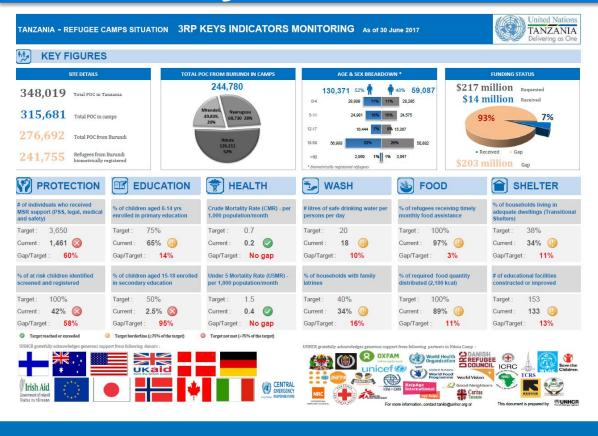
74,000







RRRP Key Indicators Monitoring Dashb



Achievement Rating

- Target reached or exceeded
- Target borderline (≥75% of the target)
- **⊘** Target not met (<75% of the target)

Gap

% needed to reached target

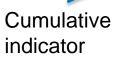


RRRP Key Indicators Monitoring: Global









of individuals who received MSR support (PSS, legal, medical and safety)

Target: 3,650

Current: 1,461 (X)

Gap/Target: 60%

% of at risk children identified screened and registered

Target: 100%

Current: 99.8% ()

Gap/Target: 0.2%

% of children aged 6-14 yrs enrolled in primary education

Target: 75%

Current: 65% (

Gap/Target: 14%

% of children aged 15-18 enrolled in secondary education

Target: 50%

Current: 2%

Gap/Target: 95%

Crude Mortality Rate (CMR) - per 1,000 population/month

Target: 0.7

Current: 0.2

Gap/Target: No gap

Under 5 Mortality Rate (U5MR) per 1,000 population/month

Target: 1.5

Current: 0.4

Gap/Target: No gap



3RP Key Indicators Monitoring: Global



WASH



FOOD



SHELTER

litres of safe drinking water per persons per day

20 Target:

18 Current:

10% Gap/Target:

% of refugees receiving timely monthly food assistance

100% Target :

97% Current:

3% Gap/Target:

% of households living in adequate dwellings (Transitional Shelters)

38% Target:

Current: 34%

11% Gap/Target:

% of households with family latrines

40% Target:

34% () Current:

16% Gap/Target:

% of required food quantity distributed (2,100 kcal)

100% Target :

89% (1) Current:

11% Gap/Target:

of educational facilities constructed or improved

153 Target :

133 Current:

13% Gap/Target:

RRRP IM EDUCATION (3 CAMPS)



% of children aged 6-14 yrs enrolled in primary education

75% Target:

65% Current:



Gap/Target: 14%

% of children aged 15-18 enrolled in secondary education

50% Target:

2% Current:



Gap/Target: 95% Mtendeli



EDUCATION

% of children aged 6-14 vrs enrolled in primary education

75% Target:

67% Current:



Gap/Target: 11%

% of children aged 15-18 enrolled in secondary education

50% Target:

Current:



94% Gap/Target:

Nduta



EDUCATION

% of children aged 6-14 yrs enrolled in primary education

75% Target:

62% Current:

17% Gap/Target:

% of children aged 15-18 enrolled in secondary education

Target: 50%

Current:

Gap/Target: 98% Nyarugusu



EDUCATION

% of children aged 6-14 vrs enrolled in primary education

75% Target:

88% Current:

Gap/Target: No gap

% of children aged 15-18 enrolled in secondary education

50% Target:

11% Current:

78% Gap/Target:



RRRP IM WASH (3 CAMPS)



WASH

litres of safe drinking water per persons per day

Target: 20

Current: 18



Gap/Target: 10%

% of households with family latrines

Target: 40%

Current: 34%

Gap/Target: 16%

Mtendeli



WASH

litres of safe drinking water per persons per day

Target: 20

Current: 14



Gap/Target: 32%

% of households with family latrines

Target: 40%

Current: 31% (



Gap/Target: 23%

Nduta



WASH

litres of safe drinking water per persons per day

Target: 20

Current: 19



Gap/Target: 5%

% of households with family latrines

Target: 40%

Current: 15%

Gap/Target: 61%

Nyarugusu



WASH

litres of safe drinking water per persons per day

Target: 20

Current: 19




Gap/Target: 6%

% of households with family latrines

Target: 40%

Current: 51%



Gap/Target: No gap



RRRP IM FOOD (3 CAMPS)

FOOD

% of refugees receiving timely monthly food assistance

Target: 100%

Current: 97%



Gap/Target: 3%

% of required food quantity distributed (2,100 kcal)

Target: 100%

Current: 89%



Gap/Target: 11%

Mtendeli



FOOD

% of refugees receiving timely monthly food assistance

Target: 100%

Current: 93%



Gap/Target: 7%

% of required food quantity distributed (2,100 kcal)

Target: 100%

Current: 89%



Gap/Target: 11%

Nduta



FOOD

% of refugees receiving timely monthly food assistance

Target: 100%

Current: 98%

Gap/Target: 2%

% of required food quantity distributed (2,100 kcal)

Target: 100%

Current: 89%

Gap/Target: 11%

Nyarugusu



Ы FOOD

% of refugees receiving timely monthly food assistance

Target: 100%

Current: 99.9% ()

Gap/Target: 0.2%

% of required food quantity distributed (2,100 kcal)

Target: 100%

Current: 89%

Gap/Target: 11%



RRRP IM SHELTER (3 CAMPS)



SHELTER

% of households living in idequate dwellings (Transitional Shelters)

Target: 38%

Current: 34%



Gap/Target: 11%

of educational facilities constructed or improved

Target: 153

Current: 133



Gap/Target: 13%

Mtendeli



SHELTER

% of households living in adequate dwellings (Transitional Shelters)

Target: 27%

Current: 23%



Gap/Target: 15%

of educational facilities constructed or improved

Target: 74

Current: 74

 \mathcal{C}

Gap/Target: No gap

Nduta



SHELTER

% of households living in adequate dwellings (Transitional Shelters)

Target: 36%

Current: 34%

Gap/Target: 6%

of educational facilities constructed or improved

Target: 29

Current: 9

Gap/Target: 69%

Nyarugusu



SHELTER

% of households living in adequate dwellings (Transitional Shelters)

Target: 51%

Current: 42%



Gap/Target: 18%

of educational facilities constructed or improved

Target: 50

Current: 50

 \bigcirc

Gap/Target: No gap



SUMMARY: CRITICAL ISSUES

SECTOR	INDICATOR	GAP	MOST CRITICAL CAMP
EDUCATION	% of children aged 15-18 enrolled in secondary education	95%	NDUTA (98%)
WASH	# litres of safe drinking water per persons per day	10%	MTENDELI (32%)
FOOD	% of required food quantity distributed (2,100 kcal)	11%	3 CAMPS (11%)
SHELTER	% of households living in adequate dwellings (Transitional Shelters)	11%	MTENDELI (15% Vs 27% Target)

MTENDELI > Most Critical Camp



ANY QUESTION?

THANK YOU

