

2,000 Estimated number of UAC currently in Greece based on analysis from referrals to EKKA (as of 3 April 2017)

1,382 Total number of places available in UAC shelters (filled, pending assigned cases as of 3 April, including 209 vacant places in the process to be filled)

952 Total number of UAC
on waiting list for shelter
(as of 3 April) including:
184 in Reception and
Identification Centers
31 in protective custody

Waiting list does not include referrals of unknown location carried out during pre-registration exercise. Waiting list includes also separated children.

6,189 Total number of UAC referrals to EKKA from 1 Jan 2016 to 17 March 2017.

Out of the total:

- •5,709 boys (92%)
- •480 girls (8%)
- •398 <14 years old (6%)

Figures dynamically change and may be adjusted based on verification by EKKA.

Situation Update: Unaccompanied Children (UAC) in Greece



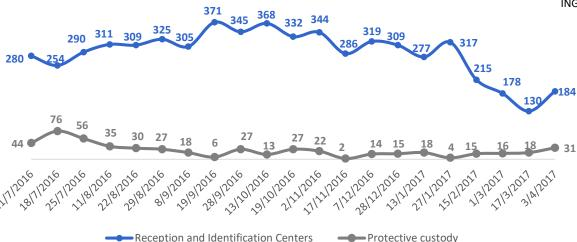
3 April 2017



11 August 2016- 3 April 2017



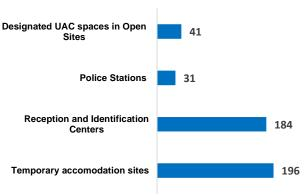
Number of UAC placed in Protective custody/Reception and Identification Centers
11 July 2016 – 3 April 2017 (based on requests by referral agents)



Number of UAC on the waiting list by location (Safe spaces, Police Stations, RICs, Temporary accommodation sites)

as of 3 April 2017

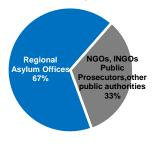
(based on requests by referral agents*)



*Referrals from open facilities are carried out by referral agents including Asylum Service, NGOs, INGOs, Public Prosecutors.

Other referrals by referral agent

as of 3 April 2017



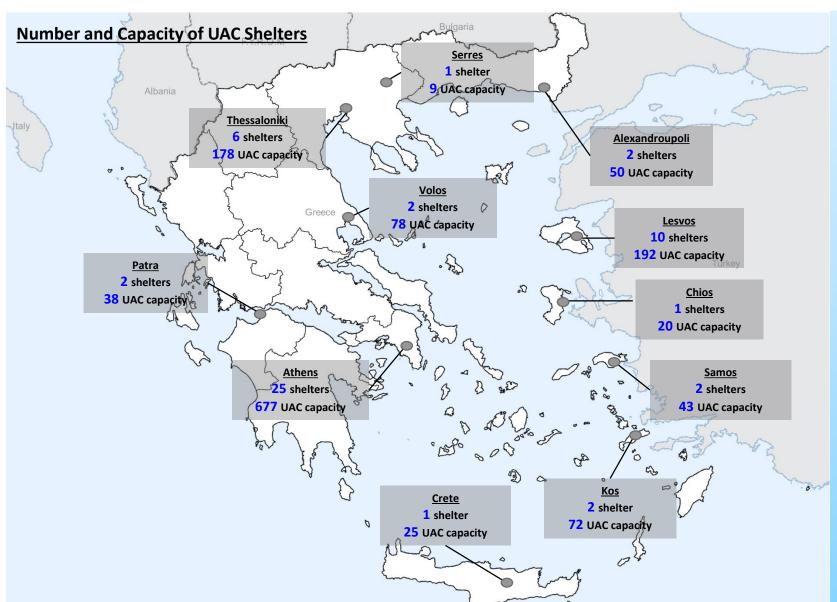
With support from:



Situation Update: Unaccompanied Children (UAC) in Greece

3 April 2017







Key Facts
as of 3 April 2017

54 Total number of shelters for UAC (Longterm and transit).

1,382 places for UAC accommodation in shelters (increased from capacity of 423 in March 2016).

182 places planned additional capacity for UAC including in:

- •Athens
- •Thessaloniki

With support from:

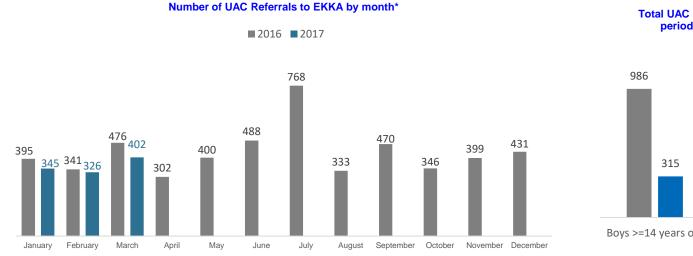


Situation Update: Unaccompanied Children (UAC) in Greece

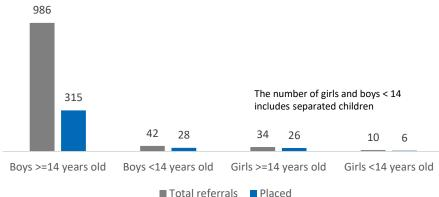
March 2017

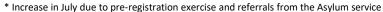


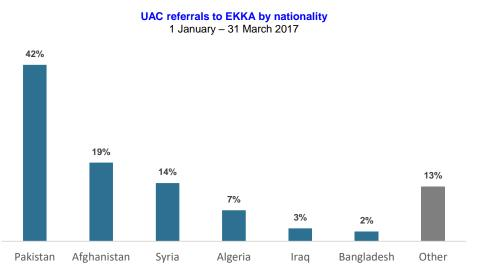
National Center for Social Solidarity



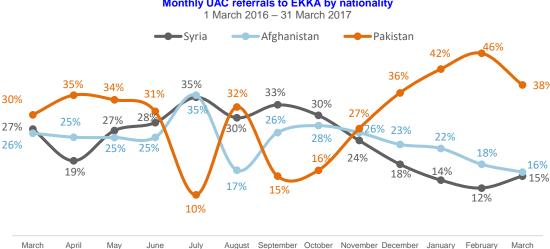
Total UAC referrals to EKKA vs. Total UAC placed in shelters during the period 1 January to 31 March 2017 - disaggregated by Sex/Age 1 January 2016 - 31 March 2017







Monthly UAC referrals to EKKA by nationality



With support from: