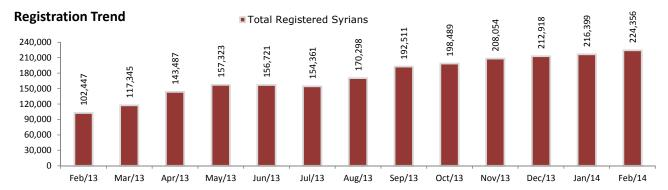


**Total Registered Up to Date** 

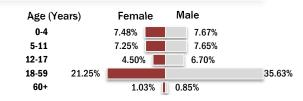
Individuals Households 221,791 79,429

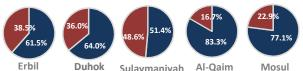


This profile is based on and The total is 201,785 20,006 221,791

proGres registered persons (Level 2) level 1 registration \* individuals

## Age and Gender Breakdown





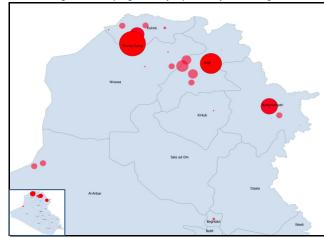
■ % Women and Children ■ % of Adults

Duhok Al-Qaim Mosul Sulaymaniyah

**Place of Origin** Al-hasakeh 61.66% 17.78% Aleppo Damascus 10.07% Deir-ez-zor 2.83% Ar-raqqa 2.58% **Rural Damascus** 0.33% 0.26% Homs Dar'a 0.09% 0% 20% 40% 60% 80%

56.71% 43.29%	Camp and non-camp population comparison			
	56.71%	43.29%		

\* Level 1 registration is progressively replaced by level 2 registration



Governorate	Individuals	Households	% Total
Duhok	108,209	36,850	48.79%
Erbil	81,901	30,284	36.93%
Sulaymanniyah	24,784	10,361	11.17%
Anbar	4,915	1,235	2.22%
Mosul	686	211	0.31%
Kirkuk	400	130	0.18%
Other	896	358	0.40%
Total Iraq	221,791	79,429	100%

Camps Population					
Camp	Individuals	Households	% Total		
Domiz Camp	58,500	10,000	60.93%		
Al-Obaidi Camp	1,781	385	1.85%		
Kawergosk Camp	13,339	3,662	13.89%		
Darashakran Camp	7,500	1,800	7.81%		
Qushtapa Camp	4,541	1,012	4.73%		
Basirma Camp	3,180	762	3.31%		
Arbat Camp	2,999	853	3.12%		
Akre Camp	1,446	358	1.51%		
Gawilan Camp	2,727	721	2.84%		
Total	96,013	19,553	100%		