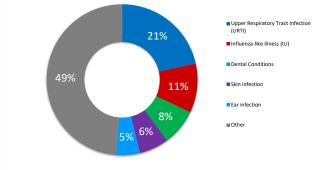


Indicators at a glance

1 Health utilisation rate	3.7	\checkmark
2 Number of consultations per clinician per day	25	\checkmark
3 Referral rate (/1,000/month)	4.6	
4 Crude Mortality Rate (CMR) (/1000/month)	0.1	\checkmark
5 Under-five Mortality Rate (U5MR) (/1000/month)	0.3	\checkmark
6 Neonatal Mortality Rate (NNMR) (/1000 livebirths)	13.2	\checkmark

Morbidity

Acute health conditions (%)



Top 5 acute health conditions

	% morbidity	# of cases
1 Upper Respiratory Tract Infection (URTI)	22%	11,434
2 Influenza-like illness (ILI)	11%	5,612
3 Dental Conditions	8%	4,122
4 Skin infection	6%	3,378
5 Ear infection	5%	2,718
- Other	49%	25,880

Breakdov

wn of acute heal by age	th conditions	by gender	
27%	■ 0-4 ■ 5 to 17 ■ 18 to 59 ■ > 60	50%	50%
			100

UNHCR gratefully acknowledges the support of the following partners:

Notes

IMC Clinic
 IMC ER Center
 JHAS Clinic
 Moroccan Field Hospital
 Qatari Clinic
 Saudi Clinic
 UDC Clinic

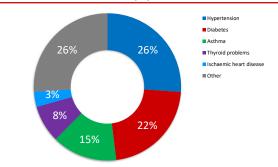
data from the following partners:

- IRC Clinic
 AMR Clinic 2 (Maternity and Childhood center)
 SAMS Clinic

Data is collected using standardised Health Information System (HIS) data collection and reporting tools and aims to be as accurate as possible.

This public health profile for Za'atri refugee camp is compiled from health facility

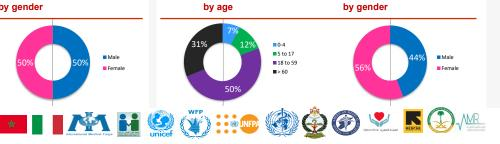
Chronic health conditions (%)



Top 5 chronic health conditions

	% morbidity	# of cases
1 Hypertension	26%	2,875
2 Diabetes	22%	2,421
3 Asthma	14%	1,577
4 Thyroid problems	8%	904
5 Ischaemic heart disease	3%	365
- Other	26%	2,870

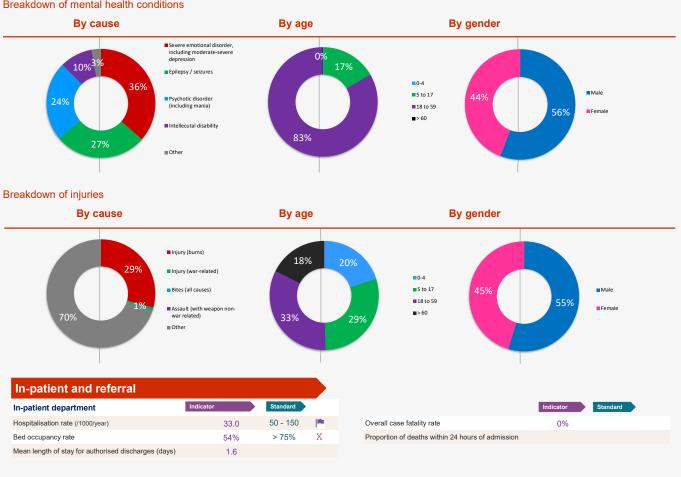
Breakdown of chronic health conditions



Public Health			
Health Impact	Indicator	Standard	
Crude Mortality Rate (CMR) (/1,000/month)	0.1	< 0.51	\checkmark
Under-five Mortality Rate (U5MR) (/1,000/month)	0.3	< 1.5	\checkmark
Neonatal Mortality Rate (NNMR) (/1,000 livebirths)	13.2	< 14.9	\checkmark
Access and utilization			
No. of health facilities	1 . 8566	1 · < 10 000	

Total number of consultations	70,416		
Health utilisation rate	3.7	1 - 4	\checkmark
No. of consultations per trained clinician per day	25	< 50	\checkmark

Breakdown of mental health conditions



Antenatal care	Indicator	Standard	
Coverage of antenatal care (4 or more visits)	99%	≥ 90%	\checkmark
Coverage of TT vaccination	99%	≥ 90%	\checkmark
Coverage of anaemia screening in pregnancy	99%	≥ 90%	\checkmark
Delivery care			
Proportion of deliveries attended by skilled personnel	100%	≥ 90%	\checkmark
Proportion of deliveries performed by caesarean section	35%	5 - 15%	Х
Proportion of low birth weight deliveries (<2500g)	0.3%	< 15%	\checkmark
Maternal mortality			
Number of maternal deaths reported	0		
% of maternal deaths investigated		100%	

Legend:

Postnatal care	Indicator	Standard	
Coverage of postnatal care	68%	≥ 90%	Х

Sexual and Gender-based Violence				
Incidence of rape (reported cases/10,000/year)*	0.5		^	
% of rape survivors who received PEP** < 72 hours	100%	100%	^	1
% of rape survivors who received ECP*** < 120 hours	100%	100%	^	1
% of rape survivors who received STI**** prophylaxis < 2 wks	100%	100%	^	1
*Only includes rapes reported at health facilities **Post-exposure proph ****Sexually transmitted infection	ylaxis ***Emergency	contraceptive pill		



http://twine.unhcr.org

Standard met A Standard border ? Interpret data with care Data missing

Standa rline

