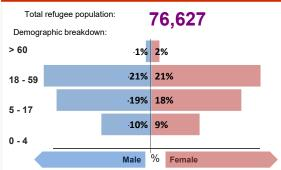
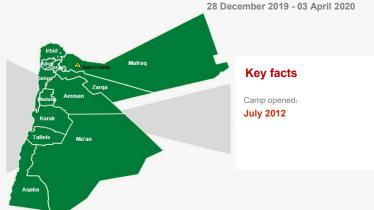
Public Health Profile First Quarter 2020

Refugee population





Indicators at a glance 1 Health utilisation rate 6.6 Χ $\sqrt{}$ 2 Number of consultations per clinician per day 39 3 Referral rate (/1,000/month) 5.1 4 Crude Mortality Rate (CMR) (/1000/month) 0.1 $\sqrt{}$ 5 Under-five Mortality Rate (U5MR) (/1000/month) 0.3 6 Neonatal Mortality Rate (NNMR) (/1000 livebirths) 13.1

Notes

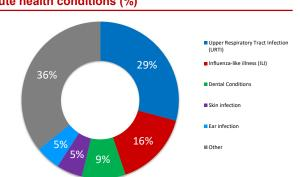
This public health profile for Za'atri refugee camp is compiled from health facility data from the following partners:

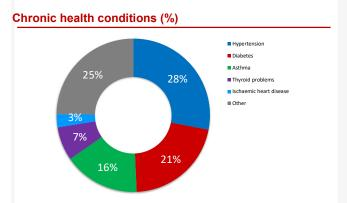
- JHAS Clinic
- Moroccan Field Hospital Qatari Clinic Saudi Clinic
- IRC Clinic
- AMR Clinic 1 (Comprehensive Charitable Medical Center)
 AMR Clinic 2 (Maternity and Childhood center)
- · SAMS Clinic

Data is collected using standardised Health Information System (HIS) data collection and reporting tools and aims to be as accurate as possible.

Morbidity

Acute health conditions (%)





Top 5 acute health conditions

	% morbidity	# of cases
1 Upper Respiratory Tract Infection (URTI)	29%	27,593
2 Influenza-like illness (ILI)	16%	14,656
3 Dental Conditions	9%	8,464
4 Skin infection	5%	5,025
5 Ear infection	5%	4,856
- Other	36%	33.747

Top 5 chronic health conditions

Breakdown of chronic health conditions

1 Hypertension 2 Diabetes	28% 21%	4,116
2 Diahetes	21%	
Z Diabotos	2170	3,114
3 Asthma	16%	2,359
4 Thyroid problems	7%	1,043
5 Ischaemic heart disease	3%	406
- Other	25%	3,634

Breakdown of acute health conditions

by age

7% 25% 39%	0.4 ■5 to 17 ■18 to 59 ■>60	53%	47% Male Female

by age by gender ■5 to 17 ■ Male ■ 18 to 59 **■** > 60



UNHCR gratefully acknowledges the support of the following partners:



by gender

















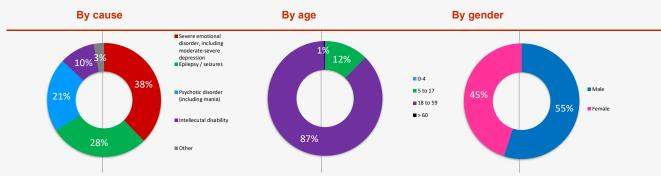




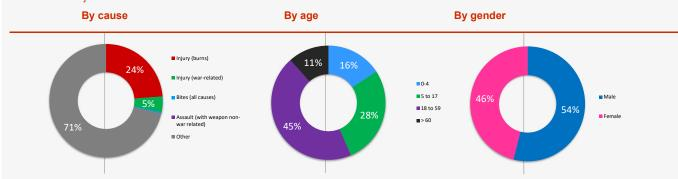


Public Health Health Impact Crude Mortality Rate (CMR) (/1,000/month) < 0.51 Under-five Mortality Rate (U5MR) (/1,000/month) 0.3 < 1.5 Neonatal Mortality Rate (NNMR) (/1,000 livebirths) 13.1 < 14.9 Access and utilization 1:8515 1:<10,000 √ No. of health facilities Total number of consultations Health utilisation rate 6.6 1 - 4 No. of consultations per trained clinician per day 39 < 50

Breakdown of mental health conditions



Breakdown of injuries



In-patient and referral			
In-patient department	Indicator	Standard	
Hospitalisation rate (/1000/year)	43.9	50 - 150	Mar
Bed occupancy rate	3%	> 75%	Χ
Mean length of stay for authorised discharges (days)	1.2		

	Indicator	
Overall case fatality rate	0%	
Proportion of deaths within 24 hours of admission	#DIV/0!	

Reproductive Health			
Antenatal care	Indicator	Standard	
Coverage of antenatal care (4 or more visits)	95%	≥ 90%	1
Coverage of TT vaccination	95%	≥ 90%	1
Coverage of anaemia screening in pregnancy	95%	≥ 90%	1
Delivery care			
Proportion of deliveries attended by skilled personnel	100%	≥ 90%	
Proportion of deliveries performed by caesarean section	36%	5 - 15%	Χ
Proportion of low birth weight deliveries (<2500g)	0.6%	< 15%	
Maternal mortality			
Number of maternal deaths reported	0		
% of maternal deaths investigated		100%	

Sexual and Gender-based Violence				
ncidence of rape (reported cases/10,000/year)*	0.0		^	
% of rape survivors who received PEP** < 72 hours		100%	^	100
% of rape survivors who received ECP*** < 120 hours		100%	^	100
% of rape survivors who received STI**** prophylaxis < 2 wks		100%	^	100









Postnatal care Coverage of postnatal care



110%

≥ 90%

