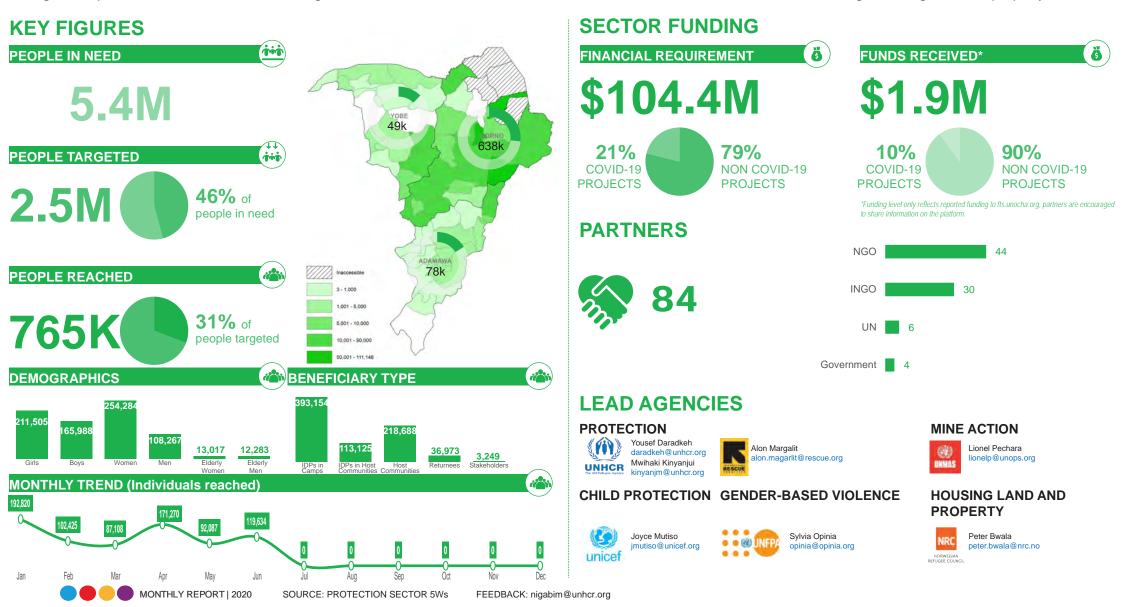
Protectionsector NIGERIA PROTECTION: MONTHLY UPDATE January - June 2020

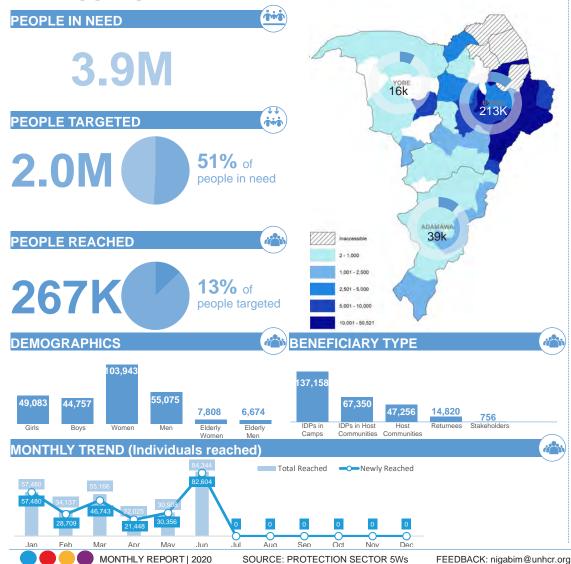


The conflict in the BAY states is first and foremost a protection crisis and the Protection Sector response aims to provide an environment where IDPs, returnees and host communities can enjoy their rights and are enabled to re-establish their lives thorugh child protection, gender-based violence, mine action and housing land and properties. The sector targeted 2.5 million people comprising of internally displaced persons (IDPs), IDPs and Refugee Returnees, and Host Communities initially the sector had a financial requirement of \$82.5M to implement 76 projects this was reviewed upward to \$104.4M to cover for new needs resulting from the COVID-19 pandemic. As of ending June, the sector has reached 765,000 of the people targeted with different humanitarian assistance, this includes 267,000 through general protection activities, 297,000 through child protection activites, 319,000 with gender based violence activities, 67,000 with mine action activites and 11,000 through housing land and property activities.



Protectionsector North-East NIGERIA GENERAL PROTECTION

General Protection outlined 3 objectives for 2020 which will be achieved through a set of interventions to prevent and/or address violations of human rights including abduction, arbitrary detention, forced displacement, restricted freedom of movement, lack of documentation, human trafficking and access to justice. The specific activities will include human rights monitoring, vulnerability screening, referral mechanisms, provision of documentation and legal advice, awareness creation. As of ending June the 267,000 of the people targeted has been reached through activities in the HRP. **KEY FIGURES**



January - June 2020



OVERVIEW BY SECTOR OBJECTIVES AND INDICATORS

1. Enhance civilians' protection from harm and respond to specific needs and risks with timely and comprehensive protection services.

Number of vulnerable ID nonitored			
<mark>1</mark> 2,158	387,842	400,000	3%
Number of vulnerable wo	omen, girls, boys and men referred for inter-sectoral assistance the	at	
25,508	74,492	100,000	26%
Number of women, girls, protection-specific assist	boys and men with identified protection needs provided with tance		
11,551	128,449	140,000	8%
	omen, girls, boys and men provided with general information abou ervices and complaints mechanisms	t	
	470,088 rsons' access to their rights and strengthen the overall protect		
2. Improve affected per		ction enviro	
2. Improve affected per	rsons' access to their rights and strengthen the overall protec	ction enviro	onment.
2. Improve affected per Number of women, girls, 68,293	rsons' access to their rights and strengthen the overall protect boys and men provided with access to legal and land documenta	tion enviro tion 1,000,000	onment.
2. Improve affected per Number of women, girls, 68,293	rsons' access to their rights and strengthen the overall protect boys and men provided with access to legal and land documenta 931,707	tion enviro tion 1,000,000	onment. 7%
2. Improve affected per Number of women, girls, 68,293 Number of women, girls, 1,496 Number of persons (IDP	rsons' access to their rights and strengthen the overall protect boys and men provided with access to legal and land documenta 931,707 boys and men provided with legal aid services for access to justic	tion enviro tion 1,000,000 ce 25,000	onment. 7%
2. Improve affected per Number of women, girls, 68,293 Number of women, girls, 1,496 Number of persons (IDP	rsons' access to their rights and strengthen the overall protect boys and men provided with access to legal and land documenta 931,707 boys and men provided with legal aid services for access to justic 23,504 and returnees, host community members, Government officials, s	tion enviro tion 1,000,000 ce 25,000	onment. 7%
2. Improve affected per Number of women, girls, 68,293 Number of women, girls, 1,496 Number of persons (IDP providers and humanitar 1,389 3. Promote the creation	rsons' access to their rights and strengthen the overall protect boys and men provided with access to legal and land documenta 931,707 boys and men provided with legal aid services for access to justic 23,504 and returnees, host community members, Government officials, s ian workers) provided with training on protection principles	etion enviro tion 1,000,000 ce 25,000 eervice 10,000	onment. 7% 6% 14%
2. Improve affected per Number of women, girls, 68,293 Number of women, girls, 1,496 Number of persons (IDP providers and humanitar 1,389 3. Promote the creation movement.	rsons' access to their rights and strengthen the overall protect boys and men provided with access to legal and land documenta 931,707 boys and men provided with legal aid services for access to justic 23,504 and returnees, host community members, Government officials, s ian workers) provided with training on protection principles 8,611 n of conditions for safe, voluntary and durable solutions and boys and men receiving protection information and assistance to	tion enviro tion 1,000,000 e 25,000 ervice 10,000 enhance fro	7% 6% 14%

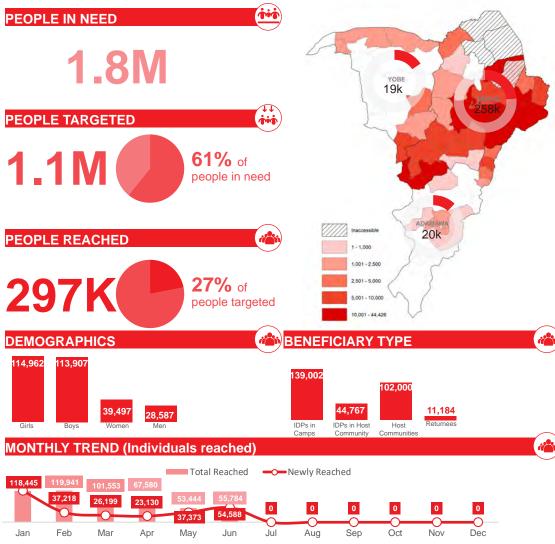


CHILD PROTECTION



At least 1 million girls (53per cent) and boys (47 per cent) in need of care and protection from abuse, discrimination, exploitation, neglect and violence in north-east Nigeria are targeted with child protection interventions. Prevention and response priorities will focus on vulnerable children, their caregivers and communities amongst IDPs, returnee and host communities most affected by the conflict, and based on the level of needs, vulnerabilities and coping mechanisms. Girls and boys between the age of 6 to 17 years, including adolescents, form 28 per cent and 25 per cent of the estimated population in need of child protection services respectively. The Sub-Sector response has prioritised localities most affected by the conflict, with Adamawa State representing 13 per cent, Borno State 77 per cent and Yobe State 10 per cent of the targeted population.

KEY FIGURES



OVERVIEW BY SECTOR OBJECTIVES AND INDICATORS

1. Conflict-affected children, adolescents and caregivers' well-being is enhanced through provision of quality mental health and psychosocial support services and information on child care and protection.

Number of children and adolescents benefiting fro	m psychosocial support services.	TARGET	COVERAGE
179,494	364,506	544,000	33%
Number of children and adolescents benefiting fro	m mental health services.		
73	1,427	1,500	5%
Number of caregivers benefiting from psychosocia	al support services and mental health se	ervices.	
15,680	9,320	25,000	63%
Number of community members and caregivers of information on child care and protection.	f conflict-affected children who benefit fr	om	
46,481 2	03,519	250,000	19%
2. Girls and boys facing protection risks have	access to comprehensive case mana	igement ser	vices
Number of girls and boys affected by protection ris	sks who receive specialized support ser	vices.	1
2,072	1428	3,500	45%
Number of unaccompanied and separated girls ar	nd boys reunified with their families.		
327	573	900	37%
Number of children affected by protection risks (fa placed in alternative care arrangements.	mily separation, violence, neglect, abus	se, etc.)	
1,009	3,391	4,400	23%
Number of girls and boys living with disabilities aff support services.	ected by protection risks who receive sp	pecialized	

 27
 223
 250
 12%

 3: Grave violations against children are monitored and reported; and children and adolescents who have

suffered from such violations, including those formerly associated with armed groups or those returning from captivity, are supported to successfully reintegrate into their communities.

Number of children and adolescents suffering from grave child rights violations, including those formerly associated with armed groups or returning from captivity, who benefited from socio-economic assistance to successfully reintegrate into their communities.

2,153	2,247	4,400	49%	
Number of conflict-affected girls, boys, women and men and young people affected by grave child rights violations who benefit from information on grave child rights violations.				
24,1 <mark>7</mark> 7	275,823	300,000	8%	

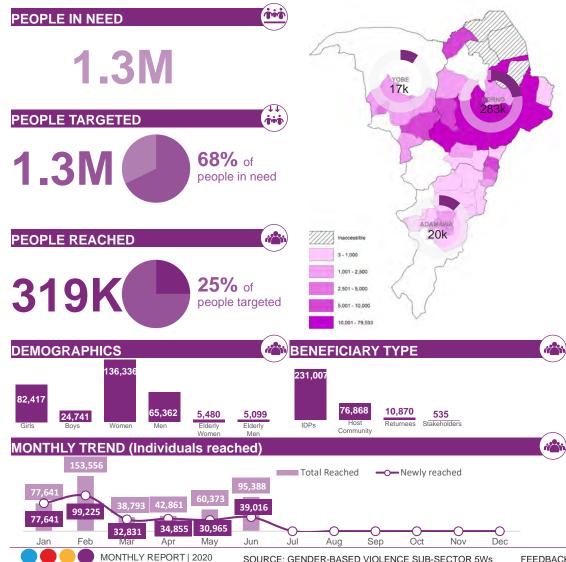


GENDER BASED VIOLENCE



The overarching goal of the GBV Sub-Sector response plan is to provide safe and comprehensive services to those affected by genderbased violence and facilitate the recognition that GBV programming is the responsibility of all humanitarian actors and needs to be addressed with adequate, comprehensive and coordinated actions. The response plan is guided by three approaches: Life-saving response to survivors and those at risk of violence; GBV prevention and integration of GBV risk mitigation aimed at promoting dignity and safety in humanitarian action. Promotion of women leadership and participation in camp oversight groups will be prioritised. Emphasis is also placed on upholding the zero tolerance for Sexual Exploitation and Abuse (SEA) across the humanitarian system through promoting accountability, prevention measures and support to survivors.

KEY FIGURES



OVERVIEW BY SECTOR OBJECTIVES AND INDICATORS

1. Improved access to individuals at risk.	quality lifesaving a	and well-coordinated GBV response servi	Ces for Surviv	
		e management and specialized services (me services, access to justice, safety options an		
25,969		174,031	200,000	13%
Number of individuals at	risk who receive im	mediate material assistance including dignity	y kits	
13,408		236,592	250,000	5%
Number of practitioners to increased knowledge in i	Ũ	ning/capacity building initiatives, who demons y of service provision	strate	
	1,	242	0 1,000	124%
provision and GBV risk	c mitigation efforts	vulnerable individuals through survivor c into humanitarian response efforts.		: :e
Number of beneficiaries coaching, skills building		nproved capacity from peer support, mentorin programs	ng/	
23,617		126,383	150,000	16%
	•	en/girls formerly abducted/associated with th cessfully reintegrated into a healthy social er		
600	99),400	100,000	1%
Number of frontline responsibility to make safe refer		strate awareness on services for GBV/TIP/W. assistance	AFAAG and	
	3	3,475	25 3,500	99%
Number of relevant instit increased capacity in pro	,	te services and humanitarian partners) that d entred services	lemonstrate	
7		193	200	4%
3: Strengthened comm based violence includi		nd systems/institutions that prevent and research	espond to ge	nder-
Number of beneficiaries generation opportunities.		ed social and safe economic/livelihood/incor	ne	
6,176		93,824	100,000	6%
	,	that are enabled (either established and/or s rammes that prevent and respond to GBV, in	0 ,	
		15	15	0%
Number of persons reacl GBV prevention and prin	0	zation, community engagement and capacity negative social norms	building on	
233,92	3	248,798	482,721	48%
				·

SOURCE: GENDER-BASED VIOLENCE SUB-SECTOR 5Ws FEEDBACK: ambarma@immap.org, opinia@unfpa.org Protectionsector North-East NIGERIA





The target population will benefit from life-saving risk education, mapping and marking of hazardous areas, development of community-owned protection and resilience mechanisms and identification and referral of survivors and affected IDP, returnees and host communities. The Sub-Sector response will target 17 LGAs across the BAY states.

HOUSING LAND AND PROPERTY

The HLP sub-sector is coordinating and strengthening HLP interventions for the displaced and conflict-affected population. This objective responds to the common HLP challenges of insecure tenure on temporary settlements, poor housing conditions and inability to pay rent, and limited knowledge and capacity to access HLP rights.

