Total Active Registered Persons Of Concern

748,461



Age

Male

Female

0-4

46,746

49,322 96,068

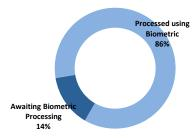
12.8%

623,158 83.3%



125,303 16.7%

	Standa	ard Age ar	nd Gender			
5-11	12-17	18-35	36-59	60+	Total	%
73,390	50,311	107,434	70,454	20,128	368,463	49.2%
77,893	52,821	115,995	68,497	15,470	379,998	50.8%
151,283	103,132	223,429	138,951	35,598	748,461	100%
20.2%	13.8%	29.9%	18.6%	4.8%		



	Origion Country*		
SYR	658,486	88.0%	
IRQ	66,843	8.9%	
YEM	14,691	2.0%	
SUD	6,085	0.8%	
SOM	746	0.1%	
Other**	1,610	0.2%	

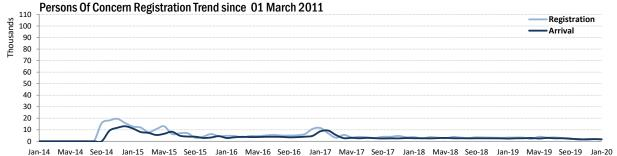
	R	egistration Tren	d
2011		134,986	11.6%
2012		675,226	58.1%
2013		15,699	1.4%
2014		133,008	11.4%
2015		57,260	4.9%
2016		66,653	5.7%
2017		40,877	3.5%
2018		37,947	3.3%
2019		23,085	2.0%
2020		5.150	0.4%
	_		

Specific Needs		
Serious medical condition	72,825	9.7%
Specific legal and physical protection needs	36,427	4.9%
Disability	29,612	4.0%
Child at risk	29,021	3.9%
Single parent	18,262	2.4%
Woman at risk	14,792	2.0%
Older person at risk	7,140	1.0%
Unaccompanied or separated child	2,521	0.3%
Individuals with Specific Needs	151,375	20.2%
Total	210,600	28.1%

* An individual can have more than one specific nee	d	nood	cnacific	ono	than	moro	havo	can	individual	* An

	Arrivals	
Pre-2011	25,695	3.4%
2011	24,238	3.2%
2012	152,850	20.4%
2013	255,299	34.1%
2014	77,286	10.3%
2015	25,159	3.4%
2016	34,395	4.6%
2017	10,664	1.4%
2018	10,118	1.4%
2019	1,243	0.2%
2020	26	0.0%

^{*} The new arrivals excludes newborn babies who will be represented under the registration trend.





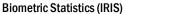
^{**} Other nationalities include among others (ARE,LBY,LEB,ETH, RUS....)

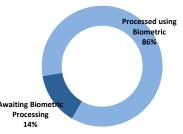
DAG Jordan

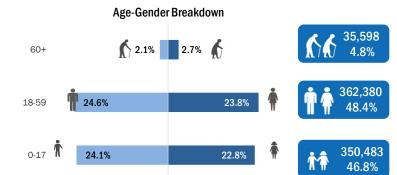
Interagency Portal: http://data.unhcr.org/Syrianrefugees
UNHCR on the web: http://www.unhcr.jo; http://www.unhcr.org

UNHCR on Social network; http://www.facebook.com/UNHCRJordan: http://twitter.com/ZaatariCamp


Prepared by Data Analysis Group | Jordan







UNHCR Jordan



* Coloured map only reflects refugees living outside camps.