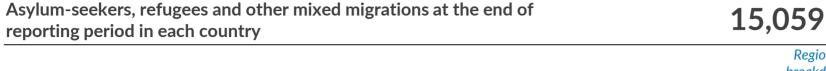


South Eastern Europe - Refugees, asylum-seekers and other mixed migrations

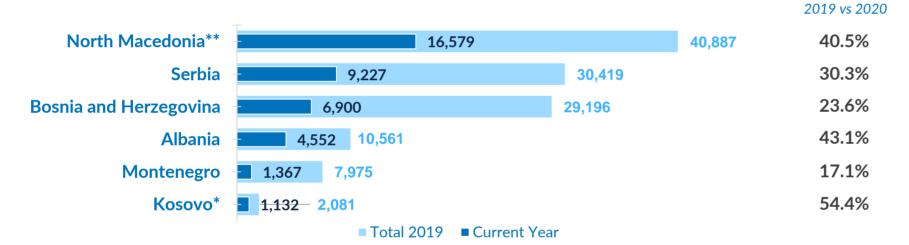
as of end June 2020

Key figures at Regional level

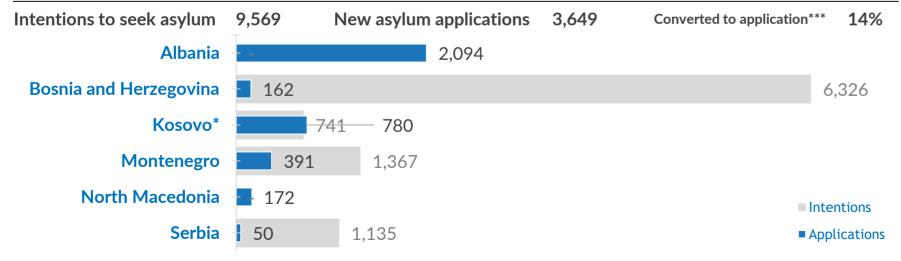




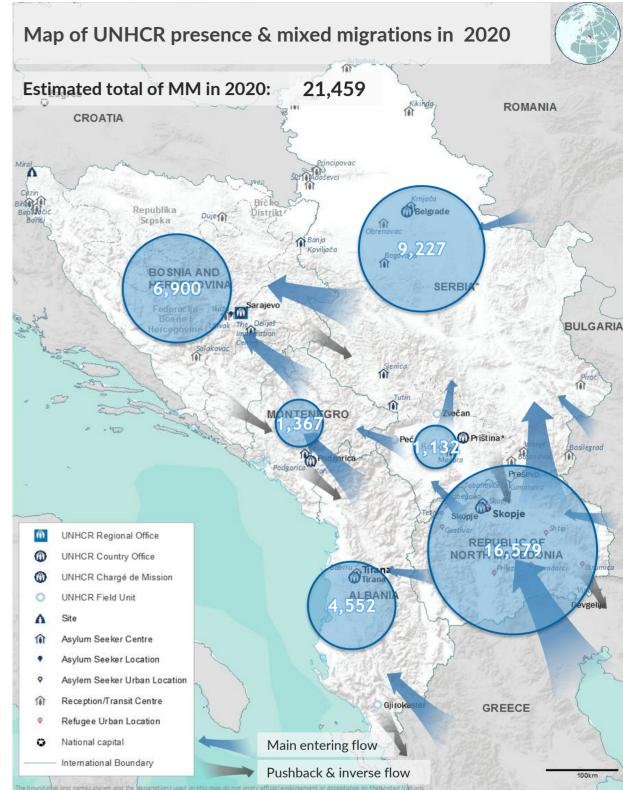
Mixed migrations "new arrivals" comparison between current year and total of 2019



Asylum statistics in the S.E.E. in 2020



^{*** 4} countries are having an asylum policy with a procedure including Intention before the application to asylum. The percentage is reflacting this information for only the concerned countries.



This dashboard contains data and information collected by the UNHCR in the South Eastern Europe (S.E.E.) based on several databases. Data sources include Information Management and Public Information focal points at UNHCR country offices in the region. Relevant information was also collected through Border Protection Monitoring, as well as from Asylum monthly statistics, as provided by official sources in each country. The information presented in the dashboard can change, in line with the latest updates made available by the authorities in charge, as the official figures are released at the end of each month.

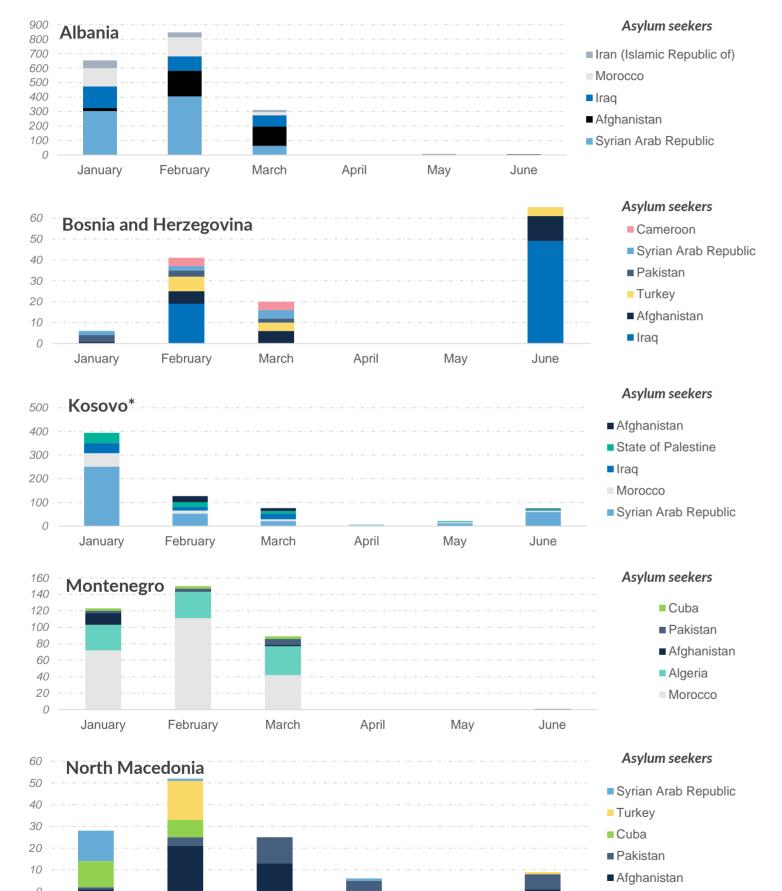
Mixed Migrations (MM) are considered as "new arrivals" or new entries of populations. However, it is not possible to add them up in order to establish how many individuals are transiting or arriving in the region. Partners gathering information for the Border Protection Monitoring are receiving information on the people on the move through direct contact/communication. UNHCR aims to collect, at regional level, accurate information, mainly from agreed and official sources. Asylum procedures in the region differ. In some countries, before formally lodging asylum claims, asylum-seekers need to express their intention to do so. In others, people in search of international protection directly register their applications. In order to compare them, if a country is not applying an intention procedure before, the applications are considered as intentions as well.

* Security Council Resolution 1244 (1999) / ** for North Macedonia, data on arrivals are not official government data, they are UNHCR estimation based on different sources and do not imply official endorsement by UNHCR.

Regional



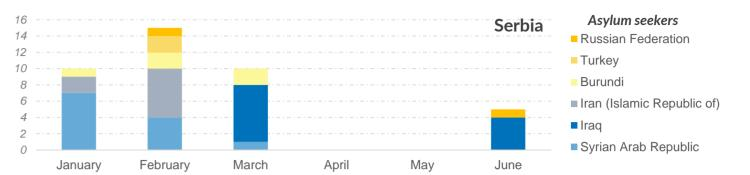
Asylum seekers, Refugees and other mixed migrations present at end of period - Demographic and nationality of origins

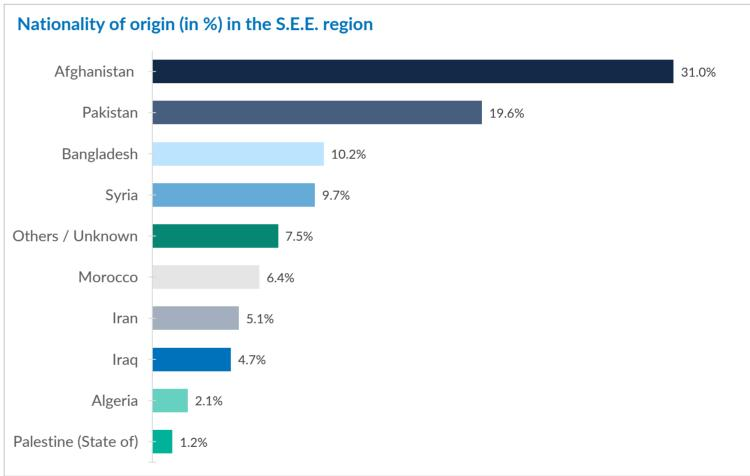


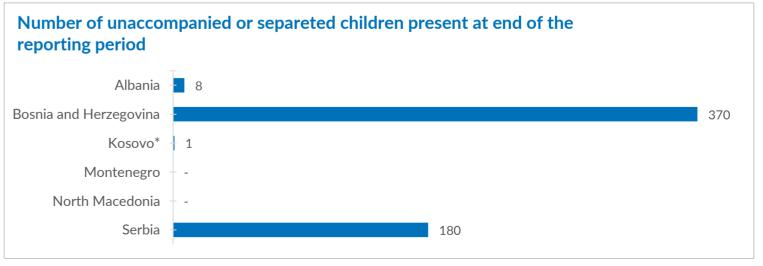
May

June

April







January

February

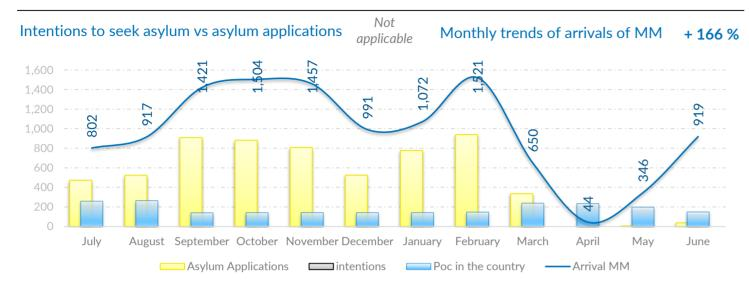
March

Contact: mathieu@unhcr.org Data as of: 30-06-2020

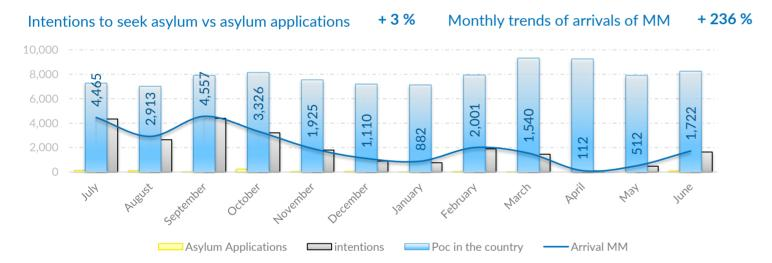


Evolution of mixed migrations & asylum applications during the last 12 months

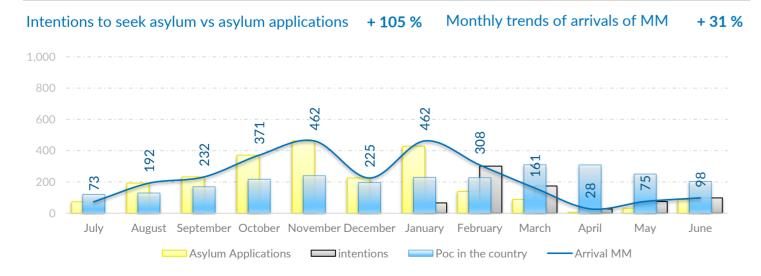
Albania



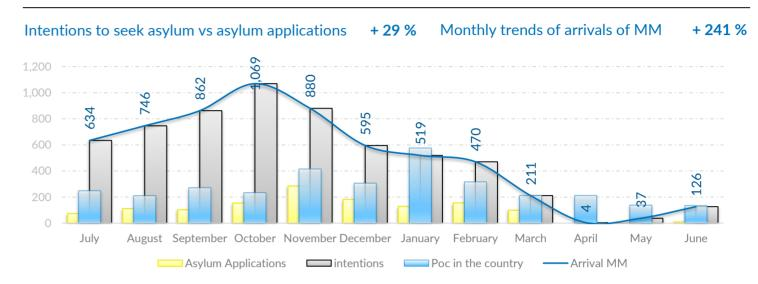
Bosnia and Herzegovina



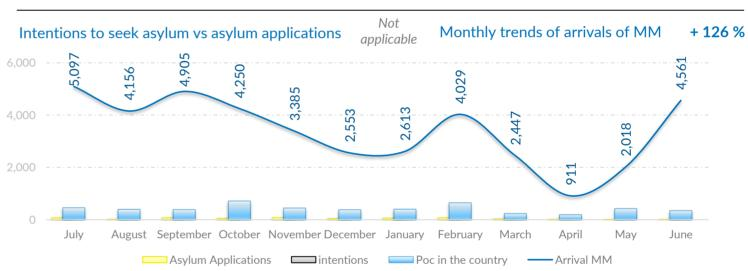
Kosovo*



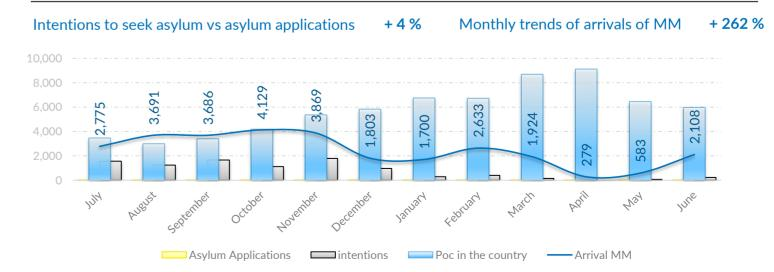
Montenegro



North Macedonia



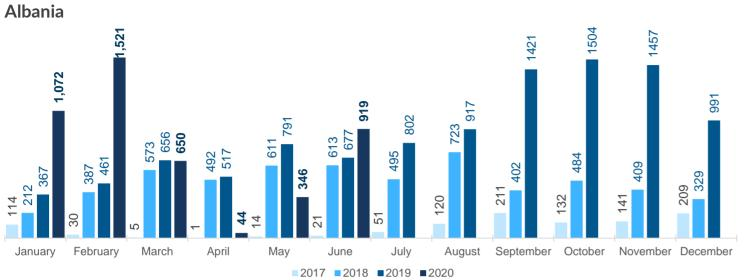
Serbia



Contact: mathieu@unhcr.org Data as of: 30-06-2020

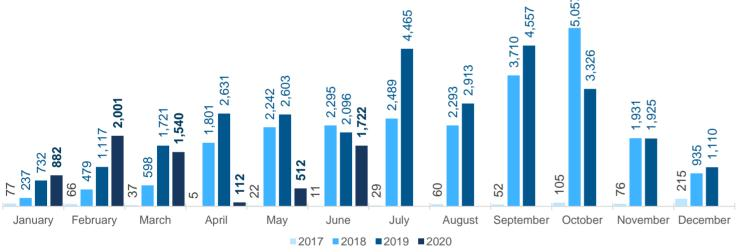


Monthly mixed migrations (new arrivals) 2017 - 2018 - 2019 - 2020

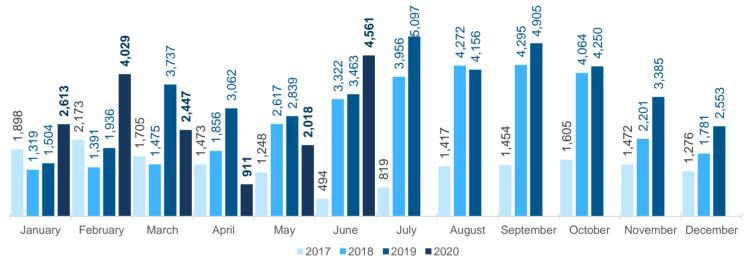


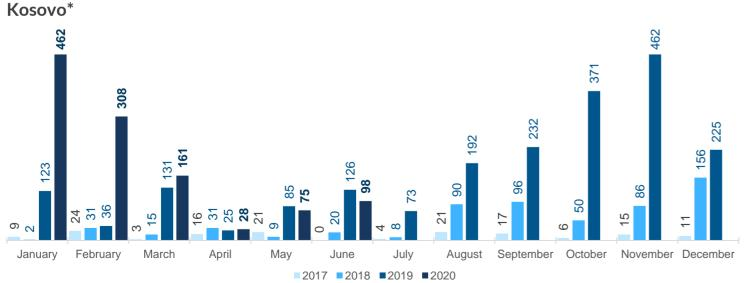


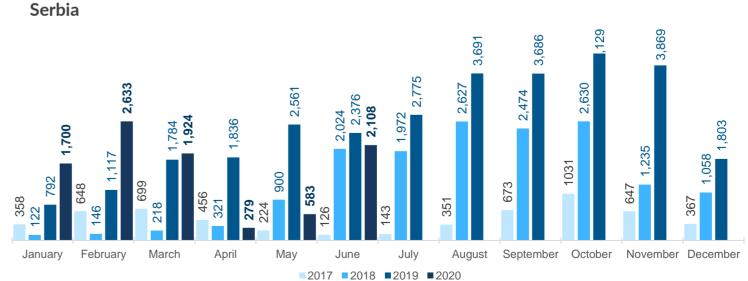
Bosnia and Herzegovina



North Macedonia







Data from the above graphics are coming from the Information Management reports from each countries. the data sources can be various from BPM, to border police, official sources or UNHCR protection partners. * Security Council Resolution 1244 (1999)