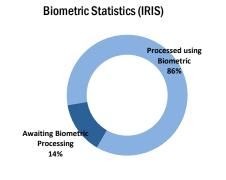
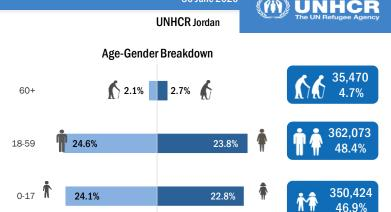


| | Standard Age and Gender | | | | | | | | | |
|--------|-------------------------|---------|---------|---------|---------|--------|---------|-------|--|--|
| Age | 0-4 | 5-11 | 12-17 | 18-35 | 36-59 | 60+ | Total | % | | |
| Female | 46,960 | 73,310 | 50,183 | 107,439 | 70,293 | 20,048 | 368,233 | 49.2% | | |
| Male | 49,474 | 77,846 | 52,651 | 116,012 | 68,329 | 15,422 | 379,734 | 50.8% | | |
| Total | 96,434 | 151,156 | 102,834 | 223,451 | 138,622 | 35,470 | 747,967 | 100% | | |
| | 12.9% | 20.2% | 13.7% | 29.9% | 18.5% | 4.7% | | | | |





30 June 2020

| | Ongion Country | | | | |
|--------------------|----------------|-------|--|----|--|
| SYR | 657,960 | 88.0% | | Se | |
| IRQ | 66,845 | 8.9% | | S | |
| YEM | 14,727 | 2.0% | | D | |
| SUD | 6,080 | 0.8% | | C | |
| SOM | 746 | 0.1% | | Si | |
| Other** | 1,609 | 0.2% | | W | |
| | | | | 0 | |
| Registration Trend | | | | | |
| Registration Henu | | | | | |

134,986

675.226

15.699

133,008

57.260

66.653

40,877

37,947

23,085

4.537

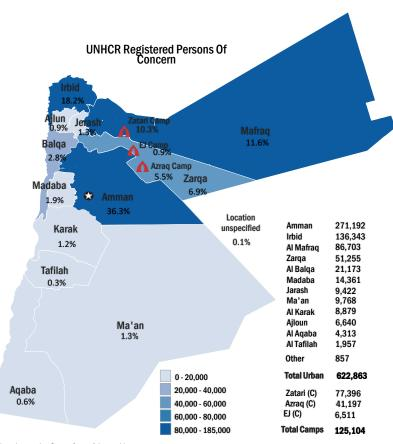
Arigion Country*

| | | Specific Needs | |
|---|-------|----------------------------------------------|---------|
| | 88.0% | Serious medical condition | 72,589 |
| | 8.9% | Specific legal and physical protection needs | 36,438 |
| | 2.0% | Disability | 29,502 |
| | 0.8% | Child at risk | 29,006 |
| | 0.1% | Single parent | 18,291 |
| | 0.2% | Woman at risk | 14,853 |
| | | Older person at risk | 7,128 |
| 4 | | Unaccompanied or separated child | 2,519 |
| L | | Individuals with Specific Needs | 151,143 |
| | 11.6% | Total | 210,326 |

* An individual can have more than one specific need



* The new arrivals excludes newborn babies who will be represented under the registration trend.



Persons Of Concern Registration Trend since 01 March 2011

58.1%

1.4%

11.4%

4.9%

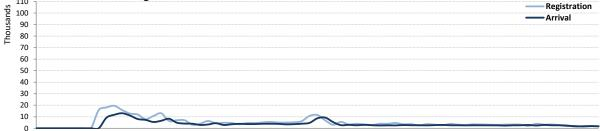
5.7%

3.5%

3.3%

2.0%

0.4%



Jan-14 Mav-14 Sep-14 Jan-15 Mav-15 Sep-15 Jan-16 Mav-16 Sep-16 Jan-17 Mav-17 Sep-17 Jan-18 Mav-18 Sep-18 Jan-19 Mav-19 Sep-19 Jan-20 * Total nationalities represented in this report equal to 57 nationality.

** Other nationalities include among others (ARE,LBY,LEB,ETH, RUS....)

DAG Jordan

2011

2012

2013

2014

2015

2016

2017

2018

2019

2020

Interagency Portal: http://data.unhcr.org/Syrianrefugees UNHCR on the web: http://www.unhcr.jo; http://www.unhcr.org

UNHCR on the web: http://www.unhcr.org UNHCR on Social network: http://twitter.com/ZaatariCamp Prepared by Data Analysis Group | Jordan * Coloured map only reflects refugees living outside camps.