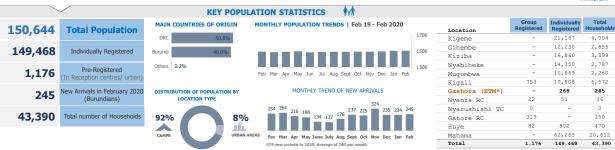
## **UNHCR Rwanda - Monthly Population Statistics**

as of 29th February 2020







#### DEMOGRAPHICS



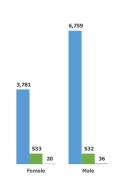


Age (year	0-4	5-11	12-17	18-59	60+	Total	Percentage
Female	12,362	14,048	10,733	35,248	3,201	75,592	51%
Male	12,525	14,509	10,911	33,524	2,407	73,876	49%
Total	24,887	28,557	21,644	68,772	5,608	149,468	
	16.7%	19.1%	14.5%	46.0%	3.8%	Average f 3.5	amily size

#### COUNTRIES OF ORIGIN

	0 - 4 years		5 - 11 years		12 - 17 years		18 - 59 years		60+ years	Total	
untry of Origin	F	М	F	М	F	М	F	М	F	М	Total
Afghanistan	0	0	0	0	0	0	1	1	0	0	2
Angola	2	0	0	0	0	0	4	1	1	0	8
Burundi**	6,503	6,559	6,333	6,822	4,278	4,412	15,557	20,091	1,149	899	72,603
Chad	0	0	0	0	0	1	1	3	0	0	5
Central Afric	0	0	0	0	0	0	0	1	0	0	1
Cameroon	0	0	1	0	1	1	1	2	0	0	6
DR Congo	5,851	5,960	7,707	7,684	6,433	6,388	19,646	13,307	2,051	1,506	76,533
Eritrea*	2	4	2	0	20	89	24	81	0	0	222
Ethiopia*	0	0	0	0	1	2	3	3	0	1	10
Guinea	0	0	0	0	0	0	0	1	0	0	1
Haiti	0	0	0	1	0	0	0	0	0	0	1
Kenya	0	0	0	0	0	0	0	1	0	0	1
Somalia*	3	1	2	1	0	14	9	11	0	1	42
South Sudan	0	1	1	0	0	1	1	7	0	0	11
Sudan*	0	0	0	1	0	3	1	13	0	0	18
Tanzania	1	0	1	0	0	0	0	1	0	0	3
Uganda	0	0	1	0	0	0	0	0	0	0	1
Total	12,362	12,525	14,048	14,509	10.733	10,911	35,248	33,524	3,201	2,407	149,46

#### URBAN POPULATION (SEX AND NATIONALITY)



■ Burundian ■ Congolese ■ Other

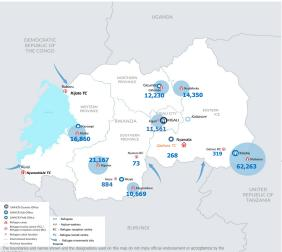
### REFUGEES\* FROM DEMOCRATIC REP. OF THE CONGO

Areas of original	in	
North Kivu	67,544	88.3%
South Kivu	6,694	8.7%
Haut-Katanga	1,285	1.7%
Ituri	145	0.2%
Maniema	127	0.2%
Kasai Orient	21	0.0%
Mai-Ndombe	11	0.0%
Equateur	7	0.0%
Kongo Centra	7	0.0%
Other	692	0.9%
Total	76,533	

REFUGEES*	FRO	OM BURUNDI
Areas	of	origin

OGEES TROM BOROW	,,	
Areas of origin		
Kirundo	42,373	58.4%
Bujumbura Mairie	11,793	16.2%
Muyinga	8,818	12.1%
Ngozi	2,856	3.9%
Karuzi	1,317	1.8%
Cibitoke	789	1.1%
Kayanza	866	1.2%
Ruyigi	529	0.7%
Gitega	500	0.7%
Bubanza	309	0.4%
Other	2,453	3.4%
Total	72,603	

# POPULATION DISTRIBUTION BY LOCATION IN RWANDA



SPF	CTF	IC I	DRO.	TEC	TION	I NE	FDS

SPECIFIC PROTECTION NEEDS					
Specific Need					
Child at risk	859	4.4%			
Disability	4,493	22.9%			
Family unity	523	2.7%			
Older person at risk	2,057	10.5%			
Serious medical condi	3,317	16.9%			
SGBV	968	4.9%			
Single parent caregiv	2,534	12.9%			
Legal & physical prot	218	1.1%			
Torture	585	3.0%			
Unaccompanied or sepa	2,087	10.6%			
Woman at risk	2,016	10.3%			
Total	19,657				

An individual may have more than one specific need

## FAMILY SIZE BREAKDOWN 2 9% 3 10% 4 11% 5 **9%** 6 8% 7 6% 8 4% 9 3%

## ETM BREAKDOWN BY COO AND GENDER

Country of Origin (ETM)	Female	Male	Total
Eritrea	46	165	211
Somalia	11	22	33
Sudan	1	15	16
South Sudan	0	1	1
Ethiopia	4	3	7
Total	62	206	268

<sup>\*\*</sup>Total number of Burundians is the individually registered plus the group registered (72603 + 1176 = 73779)

10 1% >10 | 1%

There are 934 Rwandan spouses of registered refugees. They are not included in the above breakdowns.

For More Information: http://data.unhcr.org/drc/country.php?id=182 and http://data2.unhcr.org/en/situations/burundi/location/2006
Contact: Philip Kibui (E-mail: kibui@unhcr.org)

\* ETM: Emergency Transit Mechanism