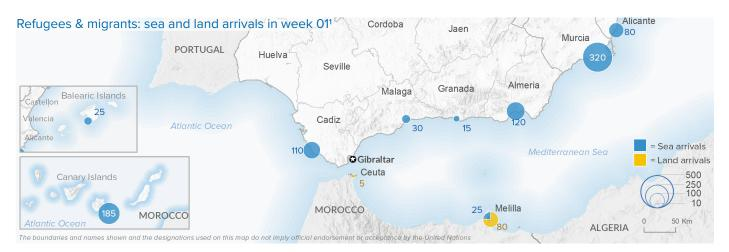


SPAIN Weekly snapshot - Week 01 (30 Dec 2019 - 05 Jan 2020)

The charts below are based on figures from the Ministry of Interior and UNHCR estimates. All figures are provisional and subject to change



Total Sea and Land 930 Arrivals as of Dif. 2019 05 Jan 2020² 996 Arrivals Week 11 Dif. last week: -9% Dif. 2019: -4%

Avg. daily arrivals Week 11 Dif. 2019: -4%

Avg. weekly arrivals in Jan so far1 Dif. 2019: -

Sea Arrivals as of Dif. 2019 05 Jan 2020² Arrivals Week 1 Dif. last week: -8% Dif. 2019: -2% 130 Avg. daily arrivals Week 11 Dif. 2019: -2% Avg. weekly arrivals in Jan so far1

Land (Ceuta & Melilla)

Arrivals as of 05 Jan 2020² Dif. 2019

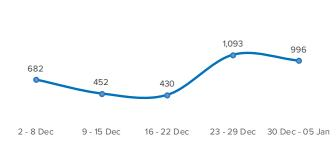
Arrivals Week 1 Dif. last week: -16% Dif. 2019: -27%

as of 05 Jan

Avg. daily arrivals Week 11 Dif. 2019: -27%

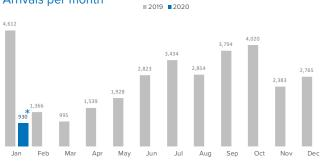
Avg. weekly arrivals in Jan so far1 Dif. 2019: -

Sea and land arrivals during the last five weeks¹



Arrivals per month²

Dif. 2019: -



Demographic breakdown, Jan - Oct 2019²

Most common nationalities. Jan - Oct 2019²

