

## **Asylum Statistical Overview in 2019**

as of 30 November 2019

#### 447

Asylum applications

#### 0

Decisions on granting refugee status

#### 1

Decisions on granting complementary protection

### 370

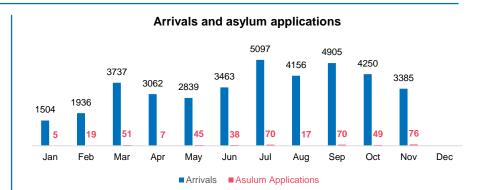
Otherwise closed

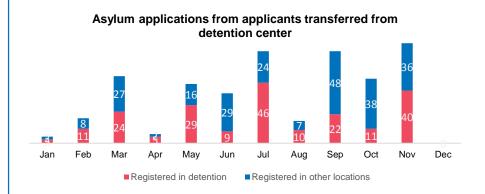
### 0%

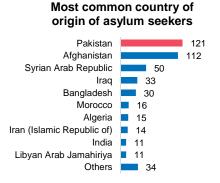
Recognition rate

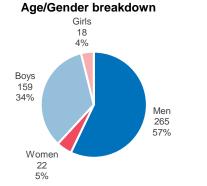
#### 47%

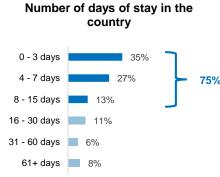
Asylum applications were processed through detention

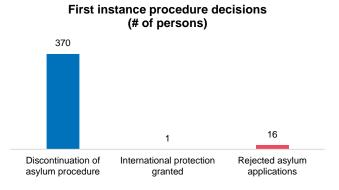




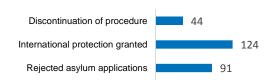








# Estimated average length of rendering decision (number of days)



- One positive decision in 2019
- Average length of rendering positive decision in 2018 was 300 days