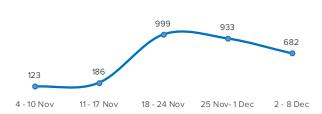




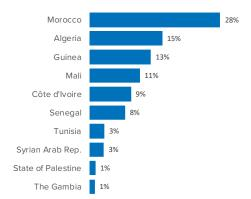
SPAIN Weekly snapshot - Week 49 (2 - 8 Dec 2019) The charts below are based on figures from the Ministry of Interior and UNHCR estimates. All figures are provisional and subject to change Alicante Refugees & migrants: sea and land arrivals in week 491 Cordoba Jaen Murcia PORTUGAL Huelva Seville Almeria Granada Malaga Cadiz Sea arrivals 80 Gibraltar = Land arrivals 10 Ceuta 500 Canary Islands 30 250 100 10 10 Melilla MOROCCO MOROCCO 50 Km ALGERIA The boundaries and names shown and the designations used on this map do not imply official endorsement or a ceptance by the United Nations **Total Sea and Land** Sea Land (Ceuta & Melilla) -55% 30,517 -50% 24,625 Arrivals as of 5,892 -9% Arrivals as of Dif. 2018 Dif. 2018 Arrivals as of Dif. 2018 8 Dec 2019² 8 Dec 2019² 1 Dec 2019² 682 534 148 Arrivals Week 49 Arrivals Week 49¹ Arrivals Week 49 Dif. last week: -27% Dif. last week: -34% Dif. last week: +19% Dif. 2018: -46% Dif. 2018: -54% Dif. 2018: +39% 97 21 76 Avg. daily arrivals Week 49¹ Avg. daily arrivals Week 49¹ Avg. daily arrivals Week 49 Dif. 2018: -46% Dif. 2018: -54% Dif. 2018: +39% 673 530 151 Avg. weekly arrivals in Dec so far¹ Avg. weekly arrivals in Dec so far¹ Avg. weekly arrivals in Dec so far¹ Dif. 2018: -46% Dif. 2018: -54% Dif. 2018: +42%

.....

Sea and land arrivals during the last five weeks¹



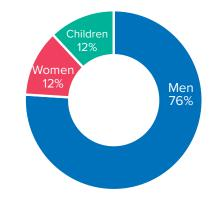
Most common nationalities, Jan - Oct 2019²



Arrivals per month²



Demographic breakdown, Jan - Oct 2019²



UNHCR / Dec 11 2019

Source: UNHCR Spain data portal

¹Proportion of arrivals is based on UNHCR estimates from data collected in the field ²Based on figures from the Spanish Ministry of Interior and UNHCR estimates.