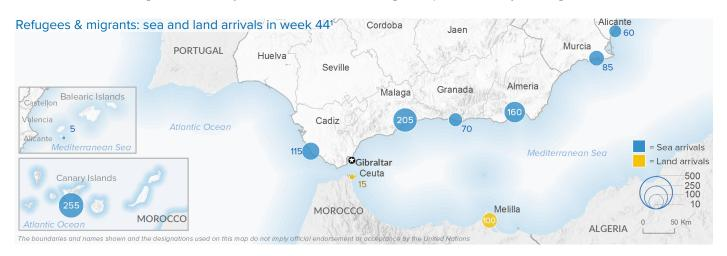


SPAIN Weekly snapshot - Week 44 (28 Oct - 3 Nov 2019)

The charts below are based on figures from the Ministry of Interior and UNHCR estimates. All figures are provisional and subject to change



Total Sea and Land

27,488

Arrivals as of
3 Nov 2019²

1,073

Arrivals Week 44¹

Dif. last week: -6%
Dif. 2018: -46%

153

Avg. daily arrivals Week 44¹

Dif. 2018: -43%

Avg. weekly arrivals in Nov so far¹

22,393 Arrivals as of 3 Nov 2019²

960
Arrivals Week 44¹
Dif. 2018: -47%
Avg. daily arrivals Week 44¹
Dif. 2018: -45%

Avg. weekly arrivals in Nov so far¹
Dif. 2018: -%

Land (Ceuta & Melilla)

5,095Arrivals as of 3 Nov 2019²

-12% Dif. 2018

Arrivals Week 44¹
Dif. last week: 15%

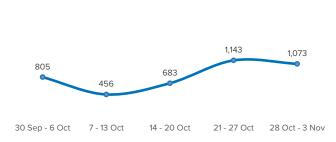
Dif. last week: 15% Dif. 2018: -25%

Avg. daily arrivals Week 44¹ Dif. 2018: -27%

Avg. weekly arrivals in Nov so far¹
Dif. 2018: -%

Sea and land arrivals during the last five weeks¹

Dif. 2018: -%



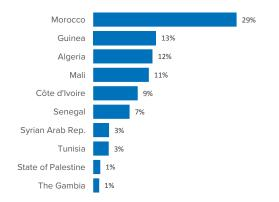
Arrivals per month²

Sea

-55%



Most common nationalities, Jan - Sep 2019²



Demographic breakdown, Jan - Sep 2019²

