COLLECTIVE EVICTIONS*

ActivityInfo report covering 2018





* A collective eviction is the simultaneous eviction of five households or more.

TOTAL ACTIVITYINFO RECORDS	75
KEY FIGURES	
Number of individuals affected	8,213
Number of families affected	1,538
Number of shelter units affected	1,336

Alleged reason of eviction linked to: **Authorities** Authority's order based on security reasons 0.0% Authority's order based on environmental reasons Municipal Development Plan 14.7% MoIM Directive 6.7% Alleged reason of eviction linked to: Not abiding by municipality curfew 0.0% Landlord/owner 4.0% Tension with landlord 14.7% Non-compliance with landlord's exploitative conditions 24.0% Owner reappropriating property for personal use Authorities Other breach of contract by landlord(s) 1.3% ■ Landlord/owner Host community Host community Tension with host community 5.3% Complaints from neighbours 1.3% ■ Inability to pay 6.7% Not abiding by political group's curfew 0.0% Other Syrian refugee committed a crime in area 0.09 Inability to pay 46.7% Inability to pay rent 8.0% Inability to pay for regularization of residency 0.0% Inability to pay unlawful taxes **Other** 4.0% Contract expired Other breach of contract by tenant(s) 0.0% Discrimination (nationality/religion) 1.3%

9.3% Unknown Main actors involved in ordering eviction and/or publicizing eviction notice Lebanese Armed Forces (LAF) 0.0% Main actors involved in ordering eviction and/or Internal Security Forces (ISF) 0.0% publicizing eviction notice Municipality officials 26.7% 10.7% Military Intelligence 5.3% 0.0% General Security Office **District Commissioner** 0.0% Governor 0.0% Mokhtar 0.0% Other state agent 0.0% Authorities 37.3% Landlord/owner Landlord/owner 56.0% Landlord Non-state actor ■ Non-state actor Political party/entity 0.0% 56.0% Religious authority 0.0% Unknown Family member 0.0% Other non-state agent 0.09 <u>Unknown</u> Unknown 5.3%

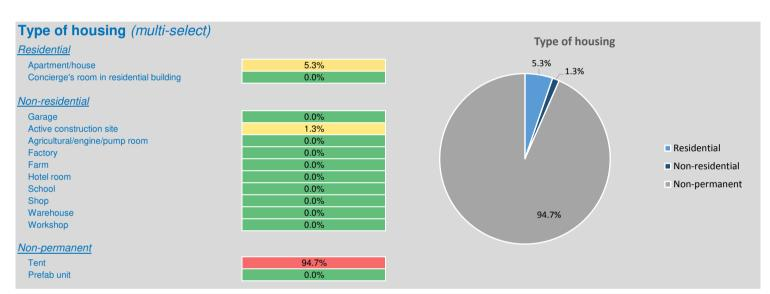
COLLECTIVE EVICTIONS*

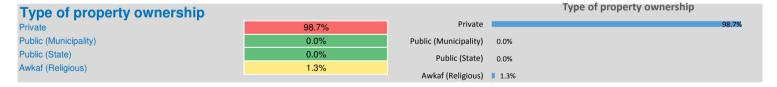
ActivityInfo report covering 2018











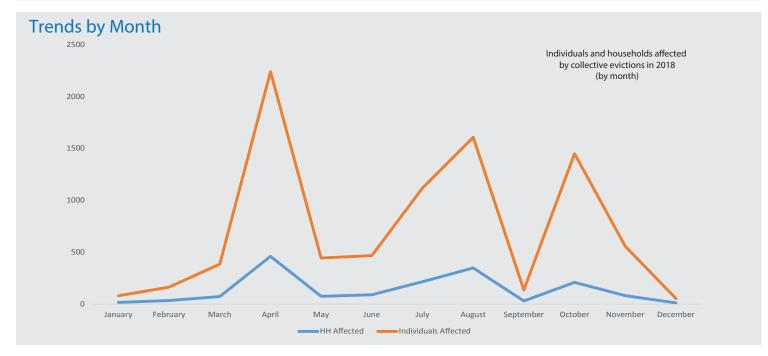
Type of eviction notice			Type of eviction notice
		Verbal notice	96.0%
Verbal notice	96.0%		
Written notice	1.3%	Written notice 1.3%	
No notice	2.7%		
		No notice 2.7%	

Type of assistance	# households benefitting		Type of assistance				
Negotiation with authorities during eviction notice period	642	642	1270	276	640		
Mediation with landlord during eviction notice period	640	Negotiation with authorities during eviction notice period					
Legal support/counselling during eviction notice period	1270		■ Relocation to temporary shelter ■ Core relief items (CRI) ■ Emergency cash assistance (ECA) after eviction ■ Legal support/counselling during eviction notice period				
Emergency cash assistance (ECA) during eviction notice period	0						
Relocation to temporary shelter	17	■ l					
Core relief items (CRI)	16		■ Legal support/counselling after eviction				
Emergency cash assistance (ECA) after eviction	15	<u> </u>	■ Mediation with landlord during eviction notice period				
Legal support/counselling after eviction	276						

Overview of Collective Evictions in 2018







Trends by Quarter

