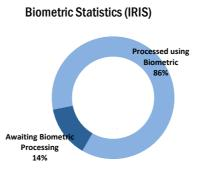
Registered Persons Of Concern Refugees and Asylum Seekers in Jordan

Total Active Registered Persons Of Concern 753,376 Image: Base of the second sec

			_					
			Standa	rd Age and	d Gender			
Age	0-4	5-11	12-17	18-35	36-59	60+	Total	%
Female	51,847	74,820	48,431	108,266	68,803	19,093	371,260	49.3%
Male	55,071	79,039	51,056	115,921	66,440	14,589	382,116	50.7%
Total	106,918	153,859	99,487	224,187	135,243	33,682	753,376	100%
	14.2%	20.4%	13.2%	29.8%	18.0%	4.5%		



Pre-2011

2011

2012

2013

2014

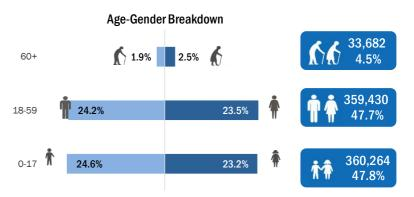
2015

2016

2017

2018

2019



30 June 2019

UNHCR Jordan

UNHCR Registered Concern	Persons Of		
Irbid 18.4% Ajlun Jerash 1.3% Balqa 2.9% Zatan Camp 10.2% EScamp 0.9% Azraq	Camp		
Madaba 1.9% ★ Amman 36.3%	7.0% Location	A	070 050
Karak 1.2% Tafilah	unspecified 0.1%	Amman Irbid Al Mafraq Zarqa Al Balqa	273,358 138,923 86,671 52,426 21,632
0.3% Ma'an		Madaba Jarash Ma'an Al Karak Ajloun	14,509 9,825 9,539 9,319 6,903
1.3%		Al Aqaba Al Tafilah Other	4,193 1,906 790
	0 - 20,000	Total Urban	629,994
Aqaba 0.6%	20,000 - 40,000 40,000 - 60,000 60,000 - 80,000	Zatari (C) Azraq (C) EJ (C)	76,896 39,925 6,561
ured map only reflects refugees living outside camps.	80,000 - 185,000	Total Camps	123,382

C	rigion Country*	
SYR	662,569	87.9%
IRQ	67,527	9.0%
YEM	14,654	1.9%
SUD	6,141	0.8%
SOM	775	0.1%
Other**	1,710	0.2%

	Registration Trend	
2011	10,988	0.9%
2012	135,620	11.6%
2013	674,695	57.7%
2014	145,652	12.4%
2015	55,248	4.7%
2016	67,721	5.8%
2017	41,339	3.5%
2018	38,822	3.3%
2019	11,529	1.0%

Specific Needs		
Serious medical condition	67,708	9.0%
Child at risk	33,259	4.4%
Specific legal and physical protection needs	30,655	4.1%
Disability	27,217	3.6%
Single parent	19,959	2.6%
Woman at risk	16,599	2.2%
Older person at risk	7,059	0.9%
Unaccompanied or separated child	2,722	0.4%
Individuals with Specific Needs	148,761	19.7%
Total	205,178	27.2%

* An individual can have more than one specific need

* The new arrivals excludes newborn babies who will be represented under the registration trend.

Arrivals

3.5%

3.4%

21.6%

35.1%

10.6%

3.4%

4.6%

1.4%

1.4%

0.1%

26,680

25,293

162,363

264,706

79,553

25,734

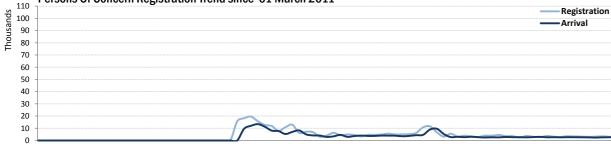
34,872

10,852

10,304

521

Persons Of Concern Registration Trend since 01 March 2011



Aor-12 Aug-12 Dec-12 Aor-13 Aug-13 Dec-13 Aor-14 Aug-14 Dec-14 Aor-15 Aug-15 Dec-15 Aor-16 Aug-16 Dec-16 Aor-17 Aug-17 Dec-17 Aor-18 Aug-18 Dec-18 Aor-19

* Total nationalities represented in this report equal to 57 nationality.

** Other nationalities include among others (ARE,LBY,LEB,ETH, RUS....)

* Coloured map only reflects refugees living outside camps