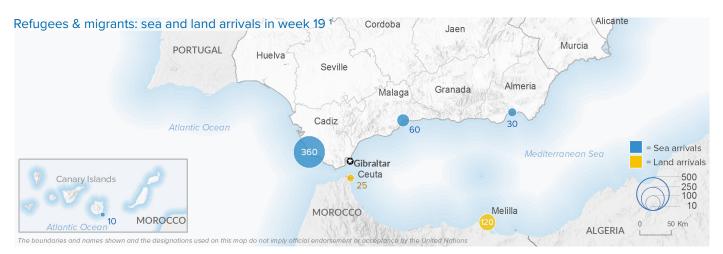


# SPAIN Weekly snapshot - Week 19 (6 - 12 May 2019)

The charts below are based on figures from the Ministry of Interior and UNHCR estimates. All figures are provisional and subject to change



### Total Sea and Land

9,725 Arrivals as of 12 May 2019<sup>2</sup> +19% Dif. 2018

605 Arrivals Week 19 Dif. last week: -18% Dif. 2018: -32%

Avg. daily arrivals Week 19<sup>1</sup>
Dif. 2018: -32%

**708**Avg. weekly arrivals in May so far<sup>1</sup>
Dif. 2018: -20%

7,720

Arrivals as of 12 May 2019<sup>2</sup>

462 Arrivals Week 19<sup>1</sup> Dif. last week: -27% Dif. 2018: -42%

Sea

Dif. 2018

+30%

Avg. daily arrivals Week 19<sup>1</sup>
Dif. 2018: -42%

586 Avg. weekly arrivals in May so far<sup>1</sup> Dif. 2018: -26%

## Land (Ceuta & Melilla)

2,005 Arrivals as of 12 May 2019<sup>2</sup> -10% Dif. 2018

143
Arrivals Week 19¹
Dif. last week: +36%
Dif. 2018: +54%

20 Avg. daily arrivals Week 19<sup>1</sup> Dif. 2018: +57%

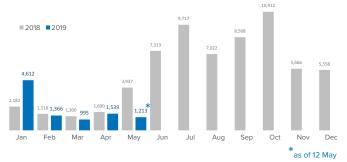
**122**Avg. weekly arrivals in May so far<sup>1</sup>

Dif. 2018: +31%

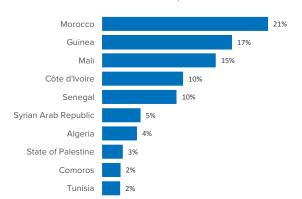
### Sea and land arrivals during the last five weeks <sup>1</sup>



# Arrivals per month <sup>2</sup>



#### Most common nationalities, Jan-Mar 2019 <sup>2</sup>



### Demographic breakdown, Jan-Mar 2019 <sup>2</sup>

