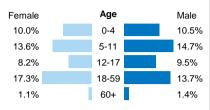
## **SOMALIA** Somali returnees from Kenya at 31 October 2018



**\*\*\***82,664 refugee returnees (2014 - 2018)

## Age, gender composition

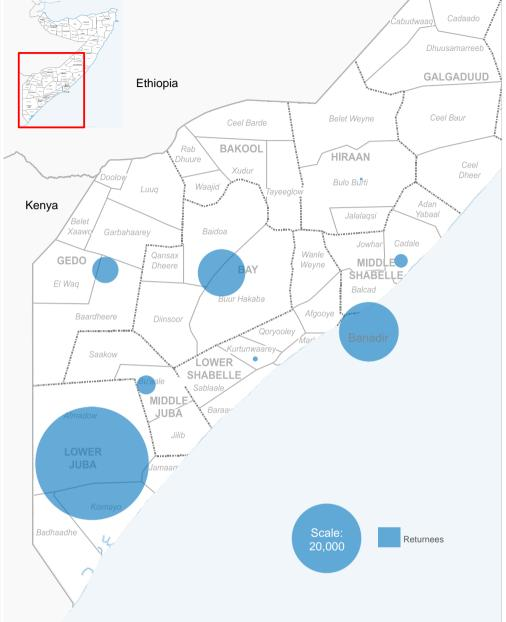


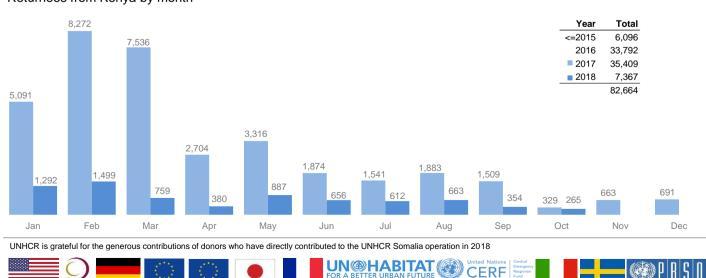
Women and children combined represent 85% of all returnees to date

## Somali returnees by destination

| Region          | Individuals |        | Percent |
|-----------------|-------------|--------|---------|
| Lower Juba      |             | 53,097 | 64%     |
| Banadir         |             | 14,763 | 18%     |
| Bay             |             | 9,318  | 11%     |
| Gedo            |             | 2,922  | 4%      |
| Middle Juba     |             | 1,541  | 2%      |
| Middle Shabelle |             | 798    | 1%      |
| Lower Shabelle  |             | 117    | 0%      |
| Hiraan          |             | 42     | 0%      |
| Bari            |             | 12     | 0%      |
| Nugaal          |             | 13     | 0%      |
| Woq. Galbeed    |             | 18     | 0%      |
| Other           |             | 23     | 0%      |
| TOTAL           |             | 82,664 | 100%    |
|                 |             |        |         |

Data on destinations for returnees from Kenya are generally based on the place of initial return. In the case of arrivals by road convoy in 2017, the final destination declared on arrival is used.





Returnees from Kenya by month

tar Charity

Sources:UNHCR. UNDP

otection and the Pe

From ople of Japan