

Returns from Greece to Turkey

In the framework of the EU-TUR Statement. Source: Press Releases, Greek Ministry of Citizen Protection.

Overview

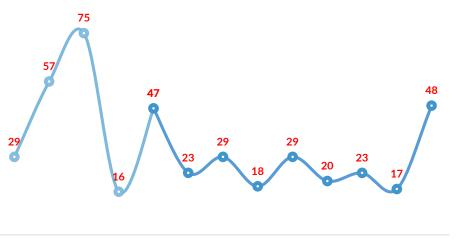
The majority of those returned to Turkey are **Pakistani nationals (38 percent of total)**. **Syrians** constitute **19 percent** of the total number of those returned, and are followed by **Algerians**, **Afghans** and **Bangladeshis**.

In total, **337 Syrians** have been returned to Turkey to date. **36** of them have been returned on the basis that their asylum claims were found inadmissible at 2nd instance.

Of all those returned, **47 percent** did not **express a will to apply for asylum** or **withdrew their will to apply for asylum** or **withdrew their asylum claims** in Greece.

Return trend – September 2017 to September 2018

2016: 801 2017: 683

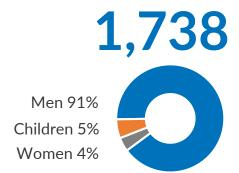


Sep-17 Oct-17 Nov-17 Dec-17 Jan-18 Feb-18 Mar-18 Apr-18 May-18 Jun-18 Jul-18 Aug-18 Sep-18

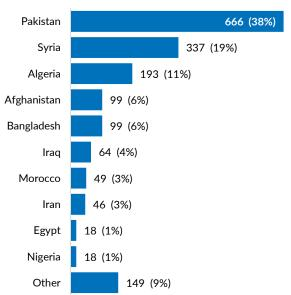
Reason for returns – by month and total (based on available data)

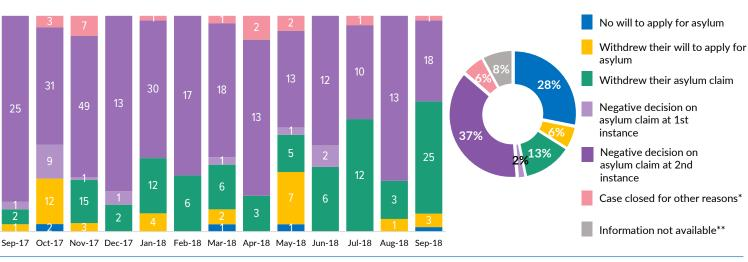
Total returns by age and gender

April 2016 to 30 September 2018



Nationality of those returned





Published on 04 October 2018

*Applications discontinued and/or filed according to the relevant provisions of the Law 4375/2016 regarding implicit or explicit withdrawal or no appearance for registration. **Greek Ministry of Citizen Protection started publishing relevant data from 16 September 2016 onward. For feedback please contact UNHCR GREECE Information Management Unit, greatim@unhcr.org