

SECOND QUARTER 2018 - RESILIENCE COMPONENT

Funding Status **26% - \$79m**

of the total requested funds have been received under **Resilience** component

Total Requested (USD)	298,468,683
Funds Received (USD)	79,691,750
Requested but not funded (USD)	218,776,933

Distribution of received funds per Sector

Sector	Total Required (in USD)	Received (in USD)	% Received
BASIC NEEDS	\$3,321,215	\$1,137,377	34%
EDUCATION	\$86,500,768	\$34,691,234	40%
ENERGY	\$13,012,235	\$1,860,726	14%
ENVIRONMENT	\$5,250,000	\$1,000,000	19%
FOOD SECURITY	\$23,110,939	\$2,414,786	10%
HEALTH	\$14,374,678	\$3,772,418	26%
JUSTICE	\$14,375,000	\$2,243,558	16%
LGMS*	\$37,992,156	\$2,000,000	5%
LIVELIHOODS	\$46,846,681	\$18,834,203	40%
PROTECTION	\$28,730,815	\$8,054,719	28%
SHELTER	\$2,250,000	\$2,069,095	92%
TRANSPORT	\$13,635,000	\$0	0%
WASH	\$9,069,196	\$1,613,634	18%
Grand Total	\$298,468,683	\$79,691,750	26.7%

^{*}Local Governance and Municipals Services

Participating Agencies (Reporting Status in 1st Quarter)

39 Requested

35 Reported (90% of total appeal)

4 Not Reported (10% of total appeal)

Agencies without funding

8 Agencies without funding





For more contact:

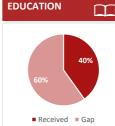
90% ■ Received ■ Gap

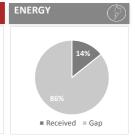
FOOD SECURITY

For more information on FTS bouldon@unhcr.org, dioufg@unhcr.org

BASIC



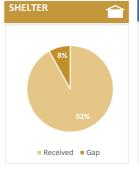


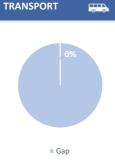


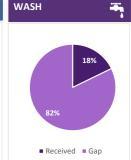


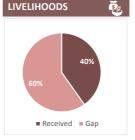
















Disclaimer: This FTS is based on funds received by Refugee response partners in Jordan. It only covers the inter-agency appeal for the Resilience component of the 3RP in support of the Jordan Response Plan (JRP). The JRP FTS remains the authoritative source for funds pledged and allocated to the JRP log-frame. For more information, see http://www.jrpsc.org/irpfts/.