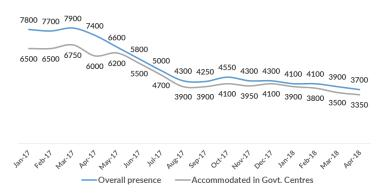


Serbia

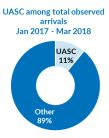
March 2018

New refugees, asylum-seekers and migrants - presence and shelter

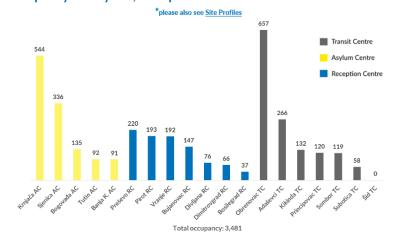




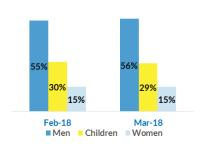
Total (observed) arrivals - March: Total (observed) arrivals - February:	389 1 260
Total (observed) arrivals of unaccompanied/separated children - March: Total (observed) arrivals of unaccompanied/separated children - February:	36 27
Total occupancy of government centres – end March: Total occupancy of government centres - end February:	3,500 3,800
Total presence of refugees/migrants/asylum-seekers – end March: Total presence of refugees/migrants/asylum-seekers – end February:	3,900 4,100

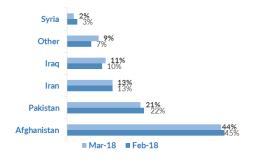


Occupancy of Asylum, Reception and Transit Centres - end March



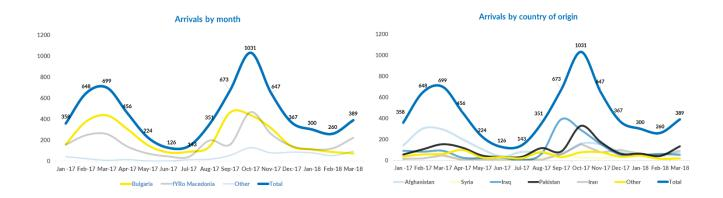
Profile of refugees/migrants/asylum-seekers







Observed new arrivals - demographics and country of transit



Asylum processing

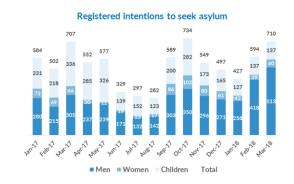
Applications for asylum submitted - March:
Applications for asylum submitted - February:

14

Substantive first-instance decisions - March:
Substantive first-instance decisions - February:

2

Positive decisions - March:
O
Positive decisions - February:
2



Observed pushbacks

55

235 213

52

50

234

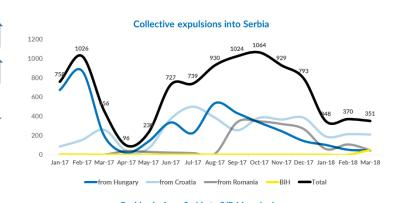
144

Collective expulsions from Hungary - March:
Collective expulsions from Hungary - February:

Collective expulsion from Croatia - March:
Collective expulsions from Romania - February:

Collective expulsions from Romania - February:

Collective expulsions from BiH - March:
Collective expulsions from BiH - February:



Pushbacks from Serbia - March: Pushbacks from Serbia - February: Pushbacks from Serbia to fYR Macedonia

1200

1000

800

600

400

225

238

293

299

224

200

Jan-17 Feb-17 Mar-17 Apr-17 May-17 Jun-17 Jul-17 Aug-17 Sep-17 Oct-17 Nov-17 Dec-17 Jan-18 Feb-18 Mar-18

Non-voluntary Voluntary Total