





High Return Areas National Profile	Afghanistan N	lational Profile	Date generated dd / mm / yyyy 30/09/2012				
Country Code	93	Completion Percentage	100%				
1. DEMOGRAPHIC AND SOCIAL PROFILE							

NB: Figures and values in the profile only represent the population surveyed in household survey, not the total Afghanistan population, unless stated otherwise.

# Summary 5 1 1

Of the 9,227 households surveyed in 22 high return area all over Afghanistan, 3,540 (38.4%) were local community households, 3,466 (37.6%) were returnee households and 2,221 (24.1%) were IDP households. The households encompass a combined total of 80,156 individuals with a gender ratio of 1.1 males for each female.

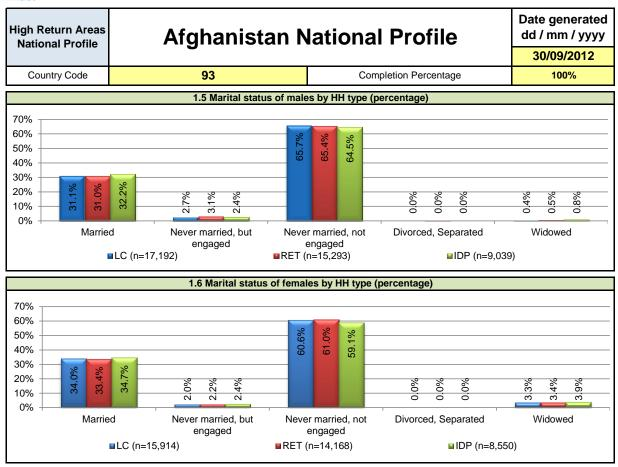
The average household size was revealed by the survey to be 9.4 of the local community, 8.5 persons among returnees and 7.9 persons among IDPs. Children (0-17 years) account for over half the average household size across all three groups with a gender ratio of 1.1 boys for each girl.

The elderly (aged 60+) were found to constitute 3%-5% of the population across all three household types. Approximately 2% of the population reported to be widowed, with six times as many widows as widowers.

	1.1 Type of household (HH)							1.2 Household size and composition					
							Size of	Numbe	r of Hou	seholds	Numbe	r of Indi	viduals
						Household	LC	RET	IDP	LC	RET	IDP	
					1 - 3 persons	170	186	145	467	501	404		
24.	1%						4 - 6 persons	754	965	703	3,921	4,990	3,596
					(n ) E / (	)	7 - 9 persons	1,162	1,171	796	9,267	9,313	6,300
	/	38	3.4%		(n=3,540	))	10 - 12 pers	795	719	373	8,577	7,708	4,006
	n=9,2	227		■RF	T (n=3,4	66)	13 - 15 pers	407	274	144	5,752	3,881	2,052
					i (ii=0, ii	00)	16+ persons	252	151	60	5,122	3,068	1,231
				■IDF	o (n=2,22	21)	Total	3,540	3,466	2,221	33106	29461	17589
						-		Averag	je housel	nold size	9.4	8.5	7.9
	37.6%						Average number of children (0-17)/HH 5.4 4.9					4.4	
	-						Average number of elderly (60+) / HH 0.4 0.3 0.4					0.4	
							% children (0-17) 57.2% 57.9%					56.1%	
									% elde	rly (60+)	4.1%	3.9%	4.6%
	1.3 Age d	ietributio	n hy UU	type: M	alo		1.4 Age distribution by HH type: Female						
	1.5 Age u		qe Grou		ale		Age Group						
Male	0-4	5-11	12-17	18-59	60+	Total	Female	0-4	5-11	12-17	18-59	60+	Total
	2,901	4,201	2,777	6,512	801	17,192		2,785	3,710	2,576	6,297	546	15,914
LC	16.9%	24.4%	16.2%	37.9%	4.7%	100%	LC	17.5%	23.3%	16.2%	39.6%	3.4%	100%
	2,531	3,800	2,523	5,753	686	15,293		2,520	3,477	2,214	5,482	475	14,168
RET	16.6%	24.8%	16.5%	37.6%	4.5%	100%	RET	17.8%	24.5%	15.6%	38.7%	3.4%	100%
IDD	IDP 1,467 2,171 1,392 3,513 496 9		3,513	496	9,039	IDD	1,437	2,098	1,308	3,397	310	8,550	
IDP			100%	IDP	16.8%	24.5%	15.3%	39.7%	3.6%	100%			
Tetal	6,899	10,172	6,692	15,778	1,983	41,524	Tatal	6,742	9,285	6,098	15,176	1,331	38,632
Total	16.6%	24.5%	16.1%	38.0%	4.8%	100%	Total	17.5%	24.0%	15.8%	39.3%	3.4%	100%







UNHCR

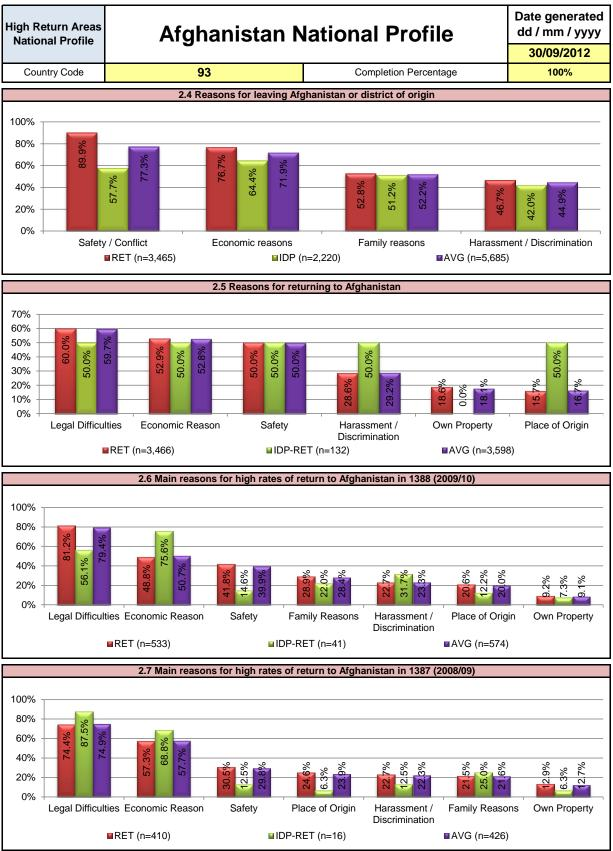




High Return Areas National Profile	Afgh	nanista	an Na	ationa	l Prof	ile	dd /	generated mm / yyyy			
Country Code	0	3		Com	plation Dara	ntogo	30/	09/2012 100%			
Country Code	9	3		COIL	pletion Perce	entage		100%			
2. MIGRATION PROFILE											
Afghanistan with 5 witnessed the larg Since then, on ave (2012/13), an ave Of returnee and ID quarter of both ret returnee and IDP All returnee house	Among the households surveyed, the year 1388 (2009/10) witnessed the largest number of returnee arrivals in Afghanistan with 533 returnee households choosing to settle in different HRAs. Also, the year 1391 (2012/13) witnessed the largest number of IDP arrivals with 429 IDP households choosing to settle in different HRAs. Since then, on average, 292 returnee households per year have chosen to settle in the area. Prior to 1391 2012/13), an average 184 IDP households per year have chosen to settle in 22 HRAs in previous years. Of returnee and IDP households that have settled in Afghanistan in the last two years, approximately one-quarter of both returnee and IDP households stated that they did so voluntarily. Of these, 97.5% of both eturnee and IDP households stated that they intend to remain in the area.										
Among IDP house as the main reaso having influenced because of harass Three-fifths of hou Further, two-quart	e-quarters cited fam sholds, approximate ns for having fled t their decision to m sment/discriminatio useholds stated tha ers of households quarter also stated mination.	ely three-fif heir district ove. A furth on. t legal diffic stated ecor	ths cited s of origi ner, two-f culties we	economic r n. Over two iffths stated ere the mair d safety rea	easons an -quarters a that they h n reason of sons as ha	d safety co also cited fa ave fled th f returning aving influe	amily reasoner districts	ons as s of origin ghanistan.			
	2	.1 Year house	eholds set	tled in current	location						
600					533						
500	384	484	395	410	~			429			
400		~ ~				272	307	319			
300 193	191 155	162	169	168	206	h	005				
100 125	111 1	2	24	16	41	257 21	285 9	18			
0 1382 (2003/04) (	1383 1384 2004/05) (2005/06) RET (n=3,466)	1385 (2006/07)	1386 (2007/08)	1387 (2008/09) =2,089)	1388 (2009/10)	1389 (2010/11) IDP-RET	1390 (2011/12) (n=132)	1391 (2012/13)			
2.2 Percentage of HI	Is that settled in last 2 remain	e years and in	itend to	2.3 Coun	tries of asyl	um from whi	ch HHs have	returned			
98% 97% 96% RET (n=6	504) IDP (n=763)	■ RET (n= ■ IDP (n=7	,		0.1%	.5%	= Iran (n=48 = Pakistan = Other cou	(n=3,109)			

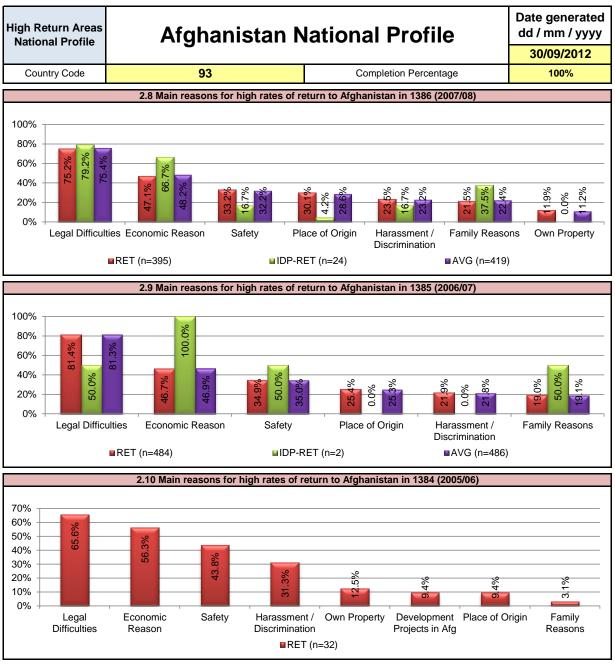














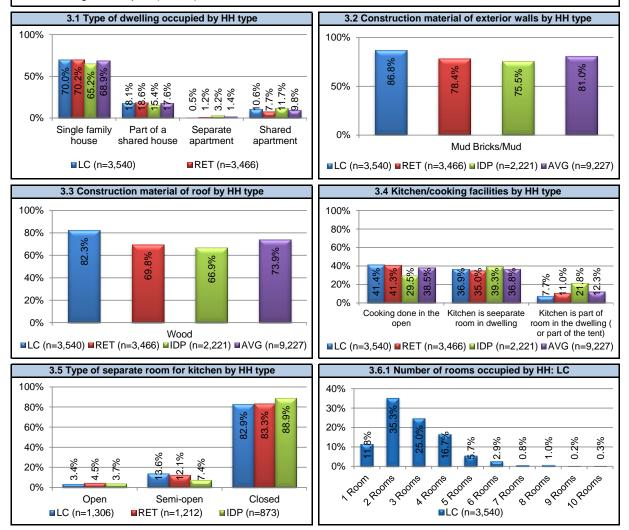


Afghanistan National Profile		Date generated dd / mm / yyyy					
	•		30/09/2012				
Country Code	93	93 Completion Percentage					

Survey findings reveal that 65.2% of IDP households and 70.0% of local community and 70.2% of returnee households live in single family houses. Part of a shared house was the second most common dwelling type among all three types of households. Vast majority of dwellings were mud-brick or mud construction with wooden roof.

Two-room dwellings were the most common type, with 35.3% of local community and 45.3% of returnee and 44.6% of IDP households residing in such dwellings. Three-room dwellings were the second most common dwelling type among 25.0% of local community and among 19.8% of IDP households and 19.1% of returnee households.

Among both local community (41.4%) and returnee households (41.3%), cooking in the open is most common. A further 36.9% of local community households and 35.0% of returnee households have kitchen as separate room in the dwelling. Vast majority in IDP households (39.3%) have kitchen as separate room in the dwelling while cooking in the open (29.5%) is the second most common in the IDP households.







High Return Areas National Profile	Afghanistan N	Date generated dd / mm / yyyy 30/09/2012	
Country Code	93	Completion Percentage	100%
50% 40% 30% 20% 10% 40%	er of rooms occupied by HH: RET	3.6.3 Number of rooms occupied 50% 40% 30% 20% 10% 0% 10% 0% 20% 10% 0% 10% 0% 20% 10% 0% 10% 0% 10% 0% 10% 0% 10% 0% 10% 0% 10% 0% 10% 1	0.6%





High Return Areas National Profile	Afghanistan N	lational Profile	Date generated dd / mm / yyyy 30/09/2012					
	22							
Country Code	93	Completion Percentage	100%					
4. WATER. ELECTRICITY. FUEL AND SANITATION								

**Water**: Hand pump is the main source of water for 55.3% of local community households, 46.9% of returnee households and 37.9% of IDP households and it is located on average approximately 7 minutes away from both local community and returnee households while 9 minutes away from IDP households. Open Well is the second most principal source of drinking water for 32.3% of local community households, 23.9% of returnee households and 27.7% of IDP households located on average 3 minutes away from all household types. The other important sources are piped, open body of water and bored wells.

**Electricity**: Of the 9,227 households surveyed, a total of 6,658 (72.2%) reported to have had access to an electricity supply in the 30 days prior to being surveyed. Solar power was the most important source of electricity among 52.6% of local community households, 58.1% of returnee and 52.8% of IDP households. With 29.6% of local community households, 18.4% of returnee and 26.3% of IDP households having access to electric grid as their electric source, makes it the second most common source for electricity. Small percentages among all three household types use battery and community generator (engine) as electric source.

**Fuel**: During the winter months, Firewood is the main source of heating for approximately two-fifths of all three household types. Bushes (ping), twigs/branches and straw heat the homes of 22.3% of local community households, 24.9% of returnee and 20.5% of IDP households. A further, 11.7% of local community households, 9.2% of returnee and 12.9% of IDP households use animal dung for heating their homes. In addition, 14.9% of local community, 18.0% of returnee households and 8.7% of IDP households have no heating in the house during winter.

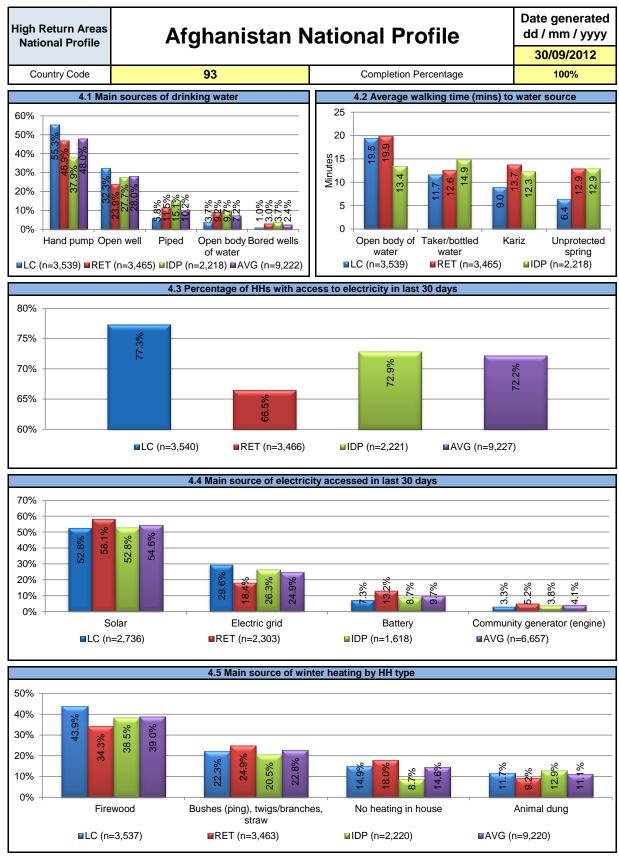
The main source of cooking fuel in past 30 days for local community (35.7%) and returnee households (35.8%), is Bushes (ping), twigs/branches and straw but Gas is the main source among IDP (39.1%) using gas for cooking. A further 32.9% of local community households, 29.3% returnee households and 22.7% of IDP households use firewood for cooking. A small percentages of all three household types use animal dung as their cooking fuel source.

**Sanitation**: Approximately three-quarters of household surveyed have access to a traditional covered latrine. A further, 12.4% of local community, 11.5% of returnee and 12.9% of IDP households use open field, bushes or sahrahi as their toilet. A small number of families are using open pit and flush latrines also.

Surveyors took note of whether any garbage or pools of stagnant water were observed in close proximity to the households they interviewed. 43.0% of local community households, 49.0% of returnee households and 49.1% of IDP households didn't have any garbage near their dwellings. A further, 53.7% of local community households, 47.7% of returnee households and 44.9% of IDP households had little garbage near their dwellings. Approximately less than 6% of all three households had a lot of garbage near their dwellings. Also, 81.0% of local community households, 90.6% of returnee households and 92.8% of IDP households didn't have any stagnant water near their dwellings. In addition, 17.9% of local community households, 8.9% of returnee households and 6.8% of IDP households had little stagnant water near their dwellings. Only in the range of 1% of all three household types had a lot of stagnant water near their dwellings.



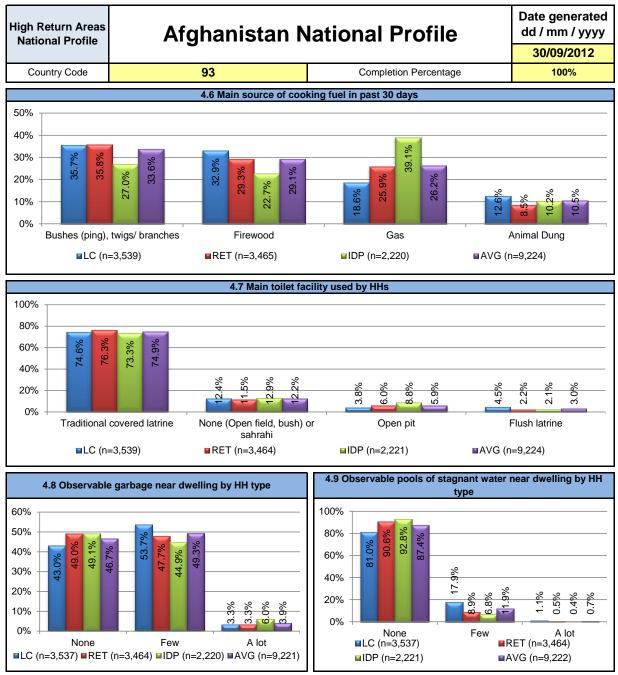




UNHCF







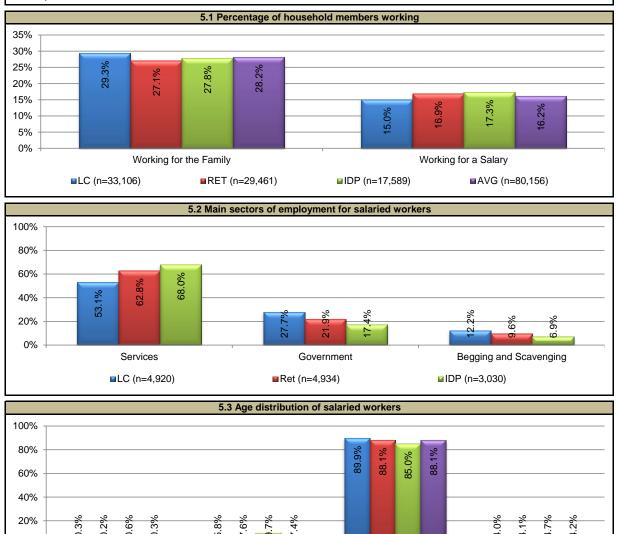




High Return Areas National Profile Afghanistan National Profile			Date generated dd / mm / yyyy				
	•		30/09/2012				
Country Code	e <b>93</b> Completion Percentage						
5. LABOUR & LIVELIHOODS							

According to survey findings, 29.3% of local community members, 27.1% of returnee and 27.8% of IDP are engaged in working for the family of which 75.7% of local community, 80.0% of returnee and 77.5% of IDP members are female. A further 15.0% of local community members, 16.9% of returnee and 17.3% of IDP members are working for a salary of which over 93% in all groups are male. Services represent the main employment sector for 53.1% of local community, 62.8% of returnees and 68.0% of IDP members. With providing employment for 27.7% of local community members, 21.9% of returnee and 17.4% of IDP members, government sector is the second most common sector. More local community members (12.2%) are reported to be in begging and scavenging sector compared to returnee (9.6%) and IDP members (6.9%).

Among those aged 12-17 years, 284 local community, 376 returnee members and 293 IDPs were reported to be working. A further, 13 local community members, 10 returnee members and 17 IDPs aged 5-11 years was also reported to be in work.



5-11

■LC (n=4,920)

0%

18-59

■IDP (n=3,030)

12-17

Ret (n=4,934)

60+

■AVG (n=12,854)





High Return Areas National Profile	Afghanistan N	lational Profile	Date generated dd / mm / yyyy
	•		30/09/2012
Country Code	93	Completion Percentage	100%

#### 6. HOUSEHOLD INCOME, DEBT, ASSETS AND EXPENDITURES

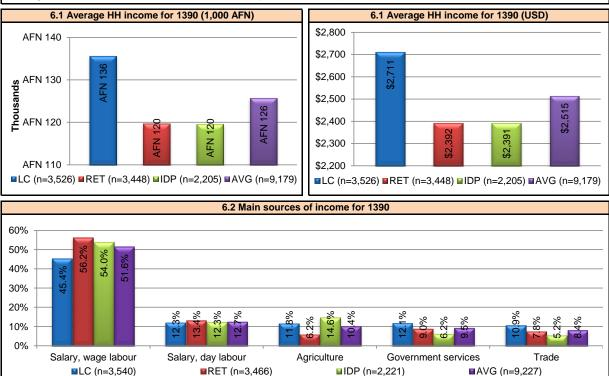
#### Summary

**Income:** Average household income in 1390 was USD 2,711 among local community households, USD 2,392 among returnee households and USD 2,391 among IDP households. Wage labour was the primary source of income for 54.0% of IDP households, 56.2% of returnee households and 45.4% of local community households. Day labour was also a significant income source for 13.4% of returnee households and 12.3% of both local community households and IDP households. Remaining households all relied upon trade, agriculture and government services in varying proportions.

Average household debt was revealed to be USD 1,926 among IDP households, USD 2,033 among local community households and USD 1,766 among returnee households.

**Expenditure:** Average household expenditure in the month prior to being surveyed was USD 205 among local community households, USD 174 among returnee households and USD 162 among IDP households. A marginally larger proportion of monthly expenditure was spent on food supplies between (65 – 70%) by all three household types.

**Assets:** With regard to ownership of key household assets, 76.0% of local community households, 75.9% of returnee households and 73.6% of IDP households own a stove/gas balloon. A mobile telephone is owned by 92.5% of local community households, 89.0% of returnee households and 88.7% of IDP households. A radio was owned by proportionally more local community households (50.0%) than returnee (45.2%) and IDP (43.3%) households. A further, 39.6% of Local community households, 36.6% of returnee and 37% of IDP households reported owning a car which is less than local community households (10.9%).









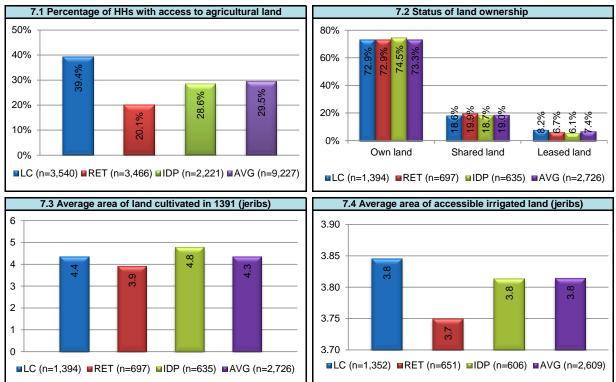




High Return Areas National Profile			Date generated dd / mm / yyyy					
	•		30/09/2012					
Country Code	93	Completion Percentage	100%					
7. AGRICULTURE & LIVESTOCK								

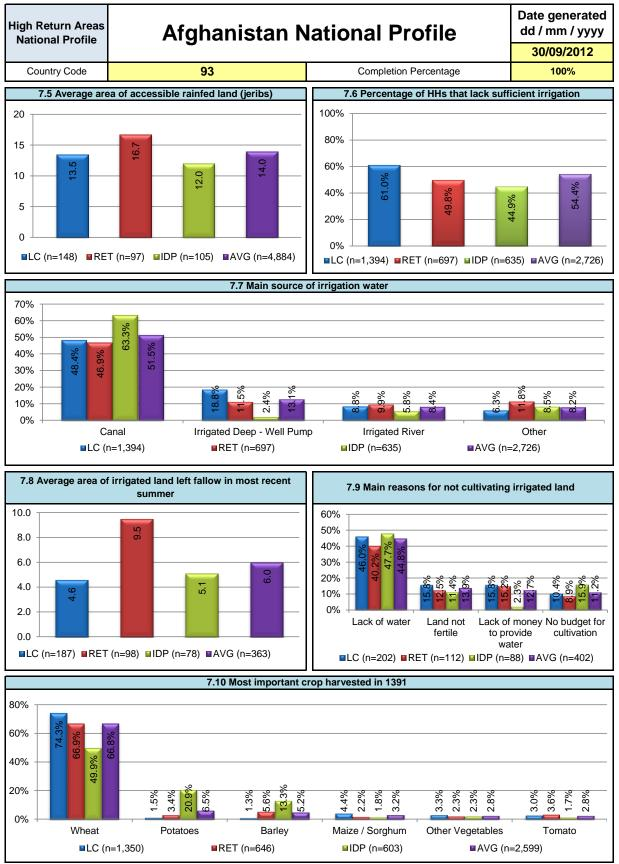
**Agriculture**: Of surveyed households, 28.6% of IDP households, 39.4% of local community households and 20.1% of returnee households have access to agricultural land. In 1391, on average, 4.8 jeribs of land were cultivated by IDP households and 4.4 jeribs were cultivated by local community and 3.9 jeribs were cultivated by returnee households, respectively. Wheat was the most important crop for 74.3% of local community households, 66.9% of returnee households and 49.9% of IDP households, while potatoes and barley were more important among IDP households than returnee and local community households. Also maize, other vegetables and tomato were also important among all three household types. Proportionally more local community households (9.1%) households have access to garden plot compared to returnee (6.6%) and IDP households (6.2%).

**Livestock**: Some form of livestock is owned by 44.7% of IDP households, 57.5% of local community households and 45.4% of returnee households. Among households that do, 74.9% of local community households, 44.4% of IDP households and 44.1% of returnee households own cows and. A further 59.4% of returnee households, 56.0% of local community and 50.5% of IDP households own chickens. Among IDP households, 39.2% own sheep, 34.8% own goats and 44.3% own donkeys are significantly more likely than other household types to own these.



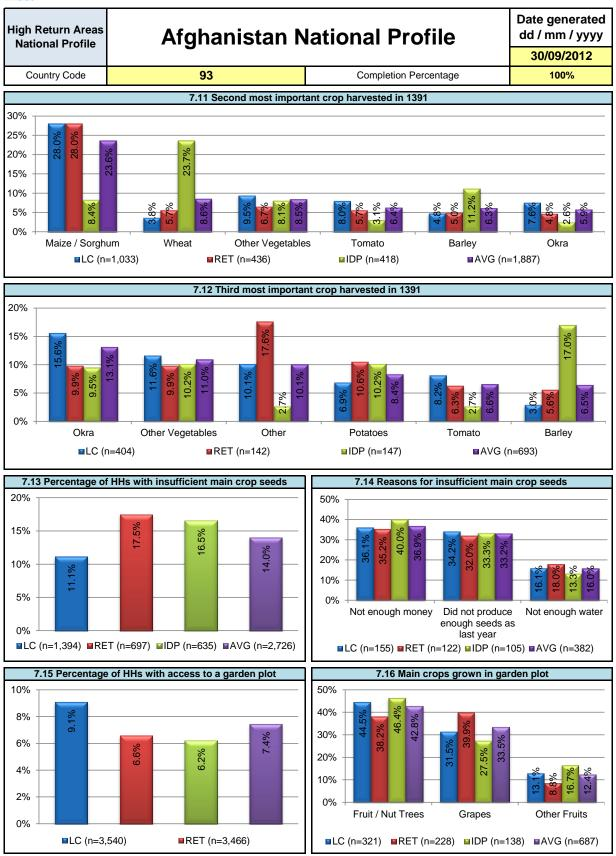






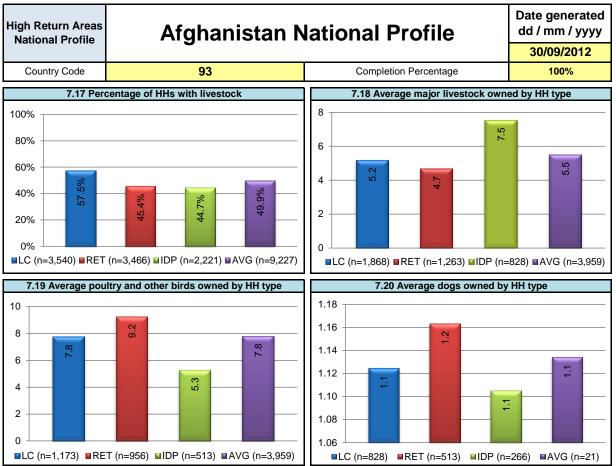












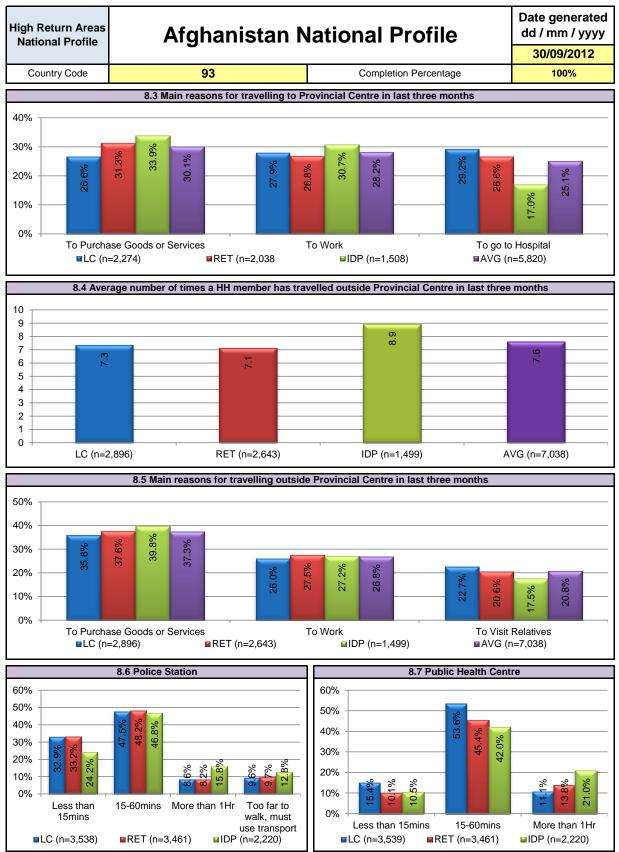




UNHCR										
High Return Areas National Profile	Afghanistan N	National Profile	Date generated dd / mm / yyyy							
		30/09/2012								
Country Code	93	Completion Percentage	100%							
8. ACCESS TO SERVICES PROFILE										
the last three mor were to purchase three household ty Over two-quarters 42.0% of IDP hous vast majority in all minutes away. The Over two-fifths of a For 62.5% of retu	olders in all three community groups oths, the main reasons for travelling goods or services, to work or to go pes stated that the nearest police st (53.6%) of local community househ scholds stated that the nearest pub three community groups, the nearest e nearest hospital is too far to walk to all three household types stated that three households, 64.3% of local of ccessed less than 15 minutes away 50 minutes away.	g to the Provincial Centre for al to hospital. Moreover, approxim ation is 15-60 minutes away on f olds, over two-fifths (45.4%) of re- lic health centre is located 15-60 st private health clinic is either to o for all three household types. their place of employment is less community households and 54.	I three household types lately two-quarters of all oot. eturnee households and 0 minutes away. For the o far to walk to or 15-60 s than 15 minutes away. 4% of IDP households,							
For all three hous located 15-60 minu		secondary and high schools for	both boys and girls are							
85%	o. I Average time taken to wa									
80% 75% 70% 65%	70.3%	8	78.1%							
60% +■ ■LC	Too far to w (n=3,537) ■ RET (n=3,459)	alk, must use transport IDP (n=2,217)	AVG (n=9,213)							
8.2 A	verage number of times a HH member has	travelled to Provincial Centre in last th	nree months							
12										
	0.0°									
LC (n=2	RET (n=2,038	IDP (n=1,508)	AVG (n=5,820)							





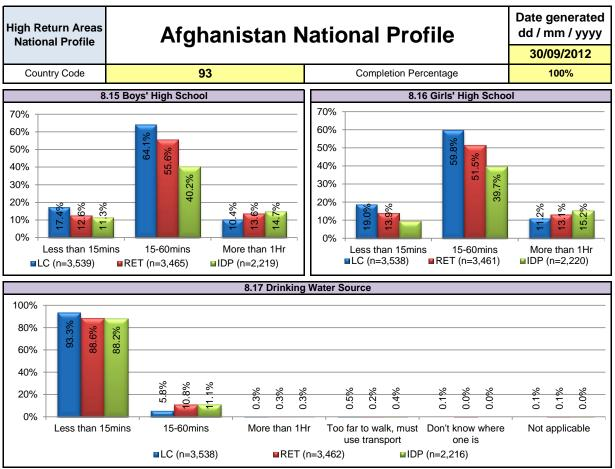
















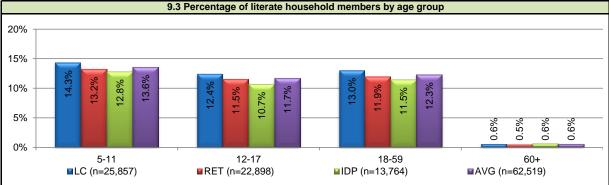
High Return Areas National Profile	Afghanistan N	lational Profile	Date generated dd / mm / yyyy 30/09/2012			
Country Code	93	93 Completion Percentage				
9 EDUCATION PROFILE						

Among those aged five years and over, 40.4% of the local community, 37.1% of returnees and 35.6% of IDPs reported to be literate. Of these, 55.8% of local community males, 50.8% of returnee males and 47.0% of IDP males reported to be literate. Similarly, 23.6% of local community females, 22.1% of returnee females and 23.5% of IDP females reported to be literate.

Among adults aged eighteen years and over, 83.3% of local community males, 88.2% of returnee males and 89.6% of IDP males did not achieve any school grade. Similarly, 97.3% of local community females, 97.9% of returnee females and 97.4% of IDP females had not achieved any school grade.

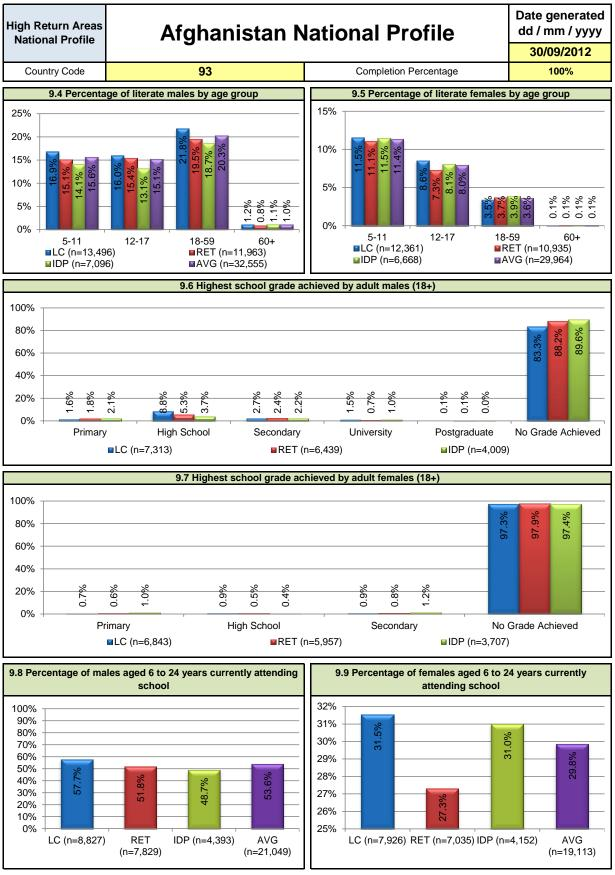
Among males aged 6 to 24 years, 57.7% of local community, 51.8% of returnees and 48.7% of IDPs males reported to be currently attending school. Among females aged 6 to 24 years, 31.5% of local community females, 27.3% of returnees and 31.0% of IDP females reported to be currently attending school. The main reason for not attending school given by those aged 6 to 24 years across all three groups was because the family did not permit them to. A further 15.6% of those aged 6 to 24 years across all three groups do not attend school because they don't like it/didn't learn enough.

9.1	9.1 Male literacy rate within each age group by household type				9.	2 Female li	teracy rate	within each type	age grou	p by hous	sehold		
	Male		Age Gr	oup		Total		Fomolo		Age Gr	oup		Total
	wale	5-11	12-17	18-59	60+	Total		Female	5-11	12-17	18-59	60+	Total
	Total	3,419	2,772	6,505	800	13,496		Total	2,978	2,568	6,270	545	12,361
Ľ	Yes	2,275	2,157	2,941	159	7,532	С	Yes	1,426	1,057	429	8	2,920
	%	66.5%	77.8%	45.2%	19.9%	55.8%		%	47.9%	41.2%	6.8%	1.5%	23.6%
	Total	3,023	2,517	5,738	685	11,963		Total	2,796	2,203	5,463	473	10,935
REI	Yes	1,808	1,841	2,331	98	6,078	ШШ	Yes	1,215	795	401	7	2,418
Ľ.	%	59.8%	73.1%	40.6%	14.3%	50.8%	œ	%	43.5%	36.1%	7.3%	1.5%	22.1%
	Total	1,718	1,382	3,501	495	7,096		Total	1,667	1,300	3,392	309	6,668
Ы	Yes	1,000	933	1,324	80	3,337	Ы	Yes	764	537	257	6	1,564
_	%	58.2%	67.5%	37.8%	16.2%	47.0%	_	%	45.8%	41.3%	7.6%	1.9%	23.5%
	Total	8,160	6,671	15,744	1,980	32,555		Total	7,441	6,071	15,125	1,327	29,964
ALL	Yes	5,083	4,931	6,596	337	16,947	ALL	Yes	3,405	2,389	1,087	21	6,902
	%	62.3%	73.9%	41.9%	17.0%	52.1%	1	%	45.8%	39.4%	7.2%	1.6%	23.0%
			9	3 Percent	ane of lite	rate hou	seho	d members	s by age gro	un			



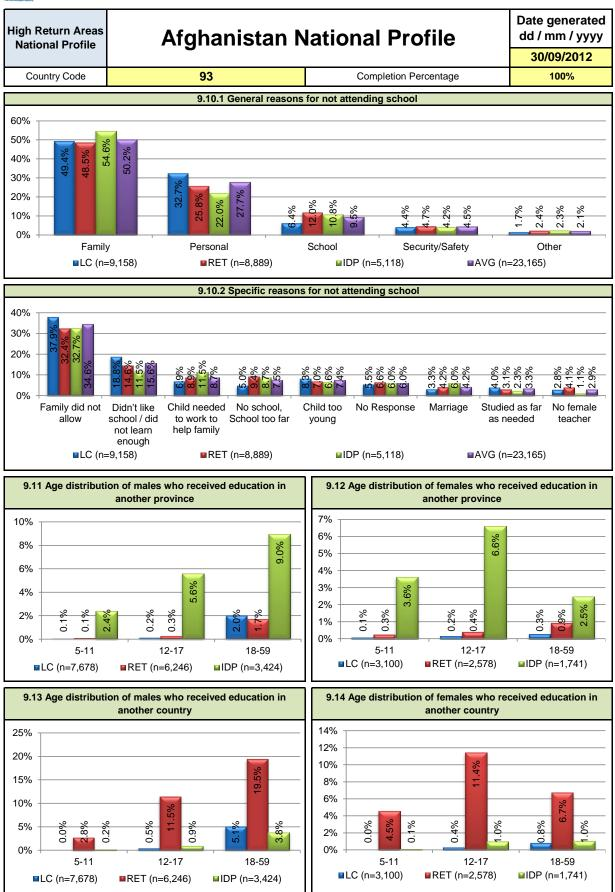














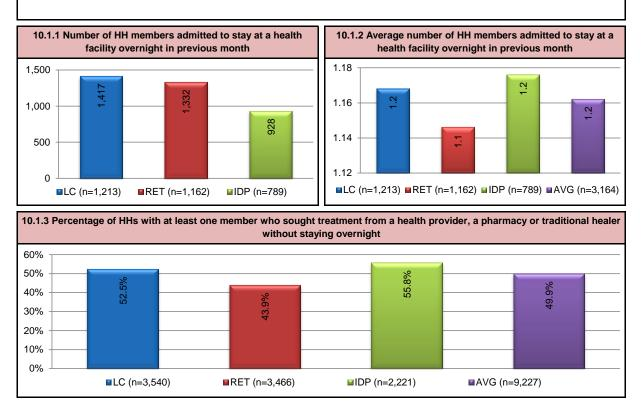


High Return Areas National Profile	Afghanistan N	Date generated dd / mm / yyyy 30/09/2012				
Country Code	untry Code 93 Completion Percentage					

One-third (34.2%) of local community households, 33.5% of returnee households and 35.5% of IDP households had between one and two household members admitted to a health facility as an inpatient over the course of the previous month. Over two-quarters (52.5%) of local community, over two-fifths (43.9%) of returnee and 55.8% of IDP households also had at least one member receive care from a health provider, a pharmacy or traditional healer without having to stay overnight. The private health facility was visited most by all three household groups, followed by the Regional Hospital and comprehensive health center. The most common reasons for seeking medical treatment by local community households were Infection diseases (22.3%), digestive problems (18.4%) and respiratory problems (18.3%). Similarly, for returnee households the most common reasons were Infection diseases (22.9%), digestive problems (19.2%). Among IDP households, the main reasons for seeking medical treatment were digestive problems (19.2%), infection problems (19.0%) and respiratory problems (17.8%).

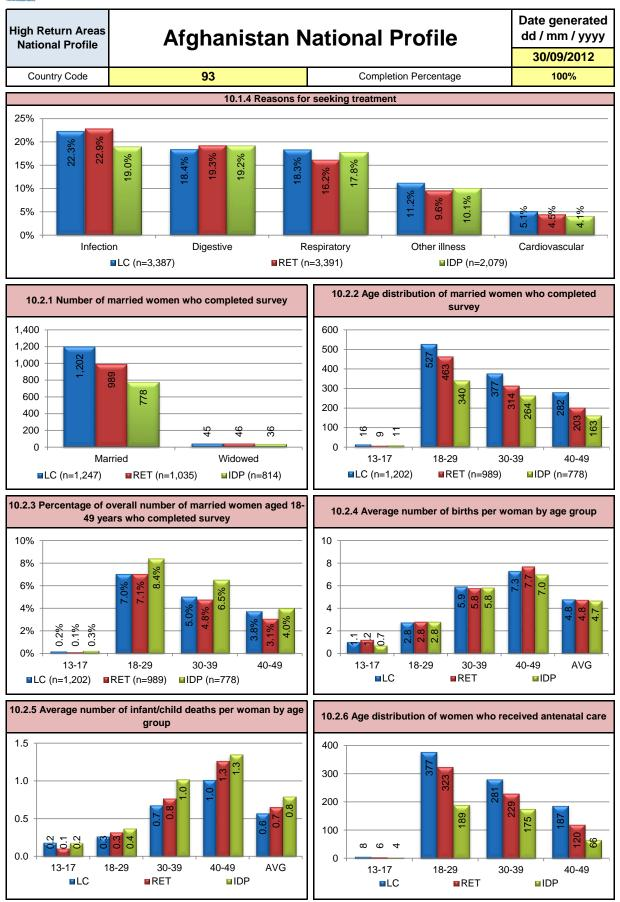
Of the 18,116 females aged 13-49 years that were included in the survey, a total of 2,969 were reported to be married among local community households (n=1,202), returnee households (n=989) and IDP households (n=778). Based on this data, the average number of births stands at 4.8 for local community females, 4.8 for returnee females and 4.7 for IDP females. Correspondingly, the average number of infant/child deaths is 0.6 for local community females, 0.7 for returnee females and 0.8 for IDP females. Of the 2,806 females aged 13-49 years that have given birth, 75.6% of local community females, 71.9% of returnee and 59.1% of IDP females received antenatal care during their last pregnancy with an average of 3.3 antenatal care visits per mother, and one-third (34.7%) had the assistance of a midwife during delivery.

With regard to children under the age of five, 75.9% of local community children, 64.9% of returnee children and 59.0% of IDP children have been registered with the civil authorities. Over the course of the previous month, 89.3% of local community under-fives, 74.4% of returnee under-fives and 64.6% of IDP under-fives have received a Vitamin A capsule, and in the region of one quarter across all three household types have suffered from diarrhea. Furthermore, approximately one-fifth of all three groups have a persistent cough.



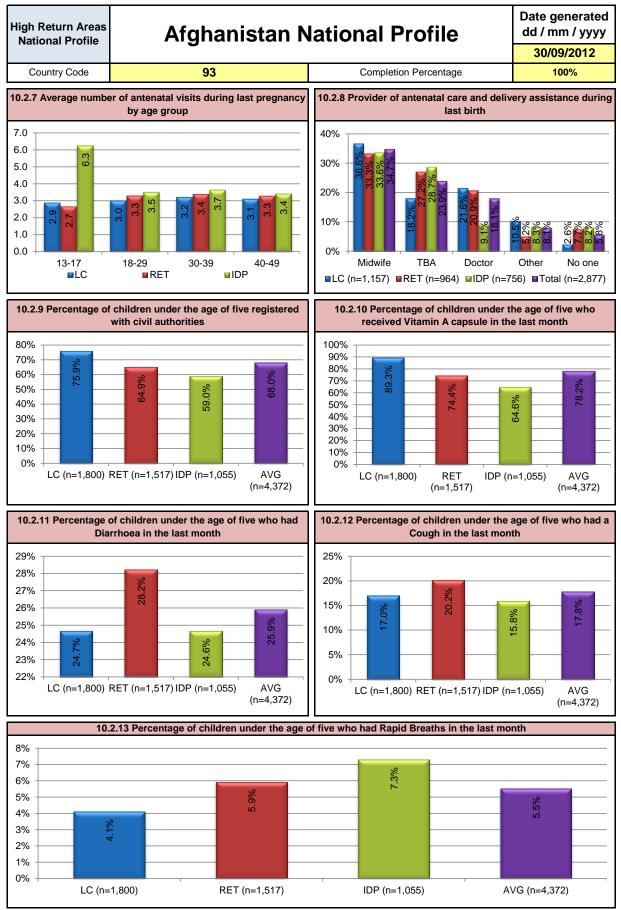












# **UN**OPS



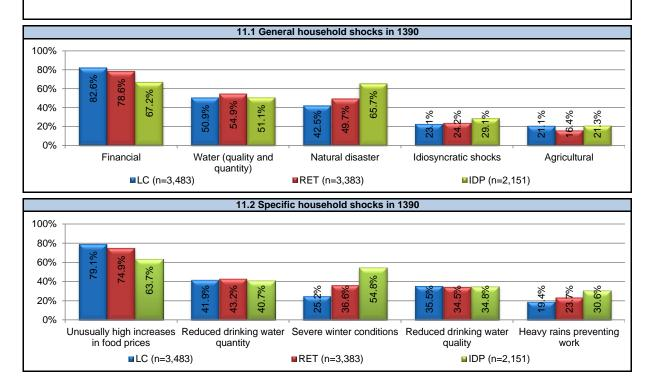


High Return Areas National Profile	Afghanistan N	Date generated dd / mm / yyyy				
	)	30/09/2012				
Country Code	93	Completion Percentage	100%			
11. HOUSEHOLD SHOCKS AND COPING STRATEGIES						

Four-fifths (79.1%) of local community households were affected by unusually high increases in food prices. A further, 41.9% of local community households were affected by reduced drinking water quantity, 25.2% by severe winter conditions, 35.5% by reduced drinking water quality and 19.4% by heavy rains that prevented work. Over four-fifths (85.5%) of local community households responded to these shocks by decreasing expenditures. A further, 35.6% of local community households took loans, 41.0% reduced quality of diet, 39.8% reduced quantity of diet and 23.1% of households received help from others in the community.


74.9% of returnee households were affected by unusually high increases in food prices. A further, 43.2% of returnee households were affected by reduced drinking water quantity, 36.6% by severe winter conditions, 34.5% by reduced drinking water quality and 23.7% by heavy rains that prevented work. Approximately four-fifths (78.6%) of returnee households responded to these shocks by decreasing expenditures. A further, 43.5% of returnee households took loans, 34.2% reduced quality of diet, 31.6% reduced quantity of diet and 25.3% of households received help from others in the community.

63.7% of IDP households were affected by unusually high increases in food prices. A further, 40.7% of IDP households were affected by reduced drinking water quantity, 54.8% by severe winter conditions, 34.8% by reduced drinking water quality and 30.6% by heavy rains that prevented work. Approximately four-fifths (79.6%) of IDP households responded to these shocks by decreasing expenditures. A further, 48.2% of IDP households took loans, 32.5% reduced quality of diet, 28.4% reduced quantity of diet and 28.9% of households received help from others in the community.









UNHCR





High Return Areas National Profile	Afghanistan N	Afghanistan National Profile				hanistan National Profile			
Country Code	Country Code 93 Completion Percentage								

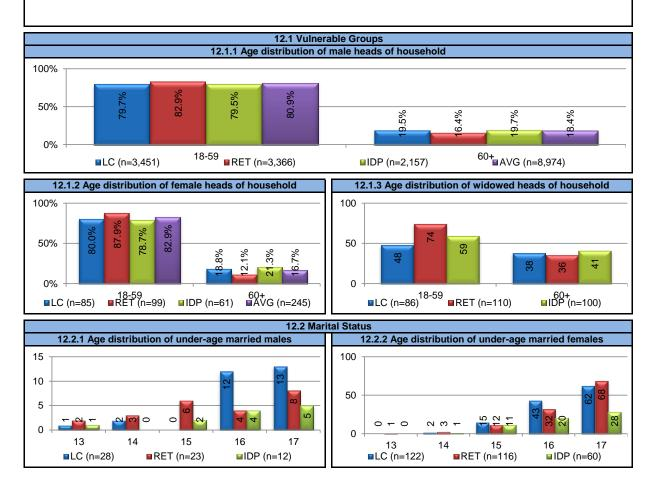
Of the 9,219 households surveyed, 80.9% had an adult male aged 18-59 years as head of household. The head of household of 26 local community households, 23 returnee households and 17 IDP households were a male aged 12-17 years, and 82.9% of all three household types were headed by females aged 18-59 years. Furthermore, one local community household was headed by a female aged 12-17 years. A total of 1,693 households had an elderly (aged 60+) head of household of whom 2.5% were female. 86 local community households and 100 IDP households were headed by a widow or widower.

28 local community males, 122 local community females, 23 returnee males, 116 returnee females, 12 IDP males and 60 IDP females aged 13-17 years were reported to be married. Among married adults, a total of 728 local community females, 564 returnee and 470 IDP females reported to have been under-18 years of age at the time of marriage.

In the region of 8.0% of all three household types contained more than one wife.

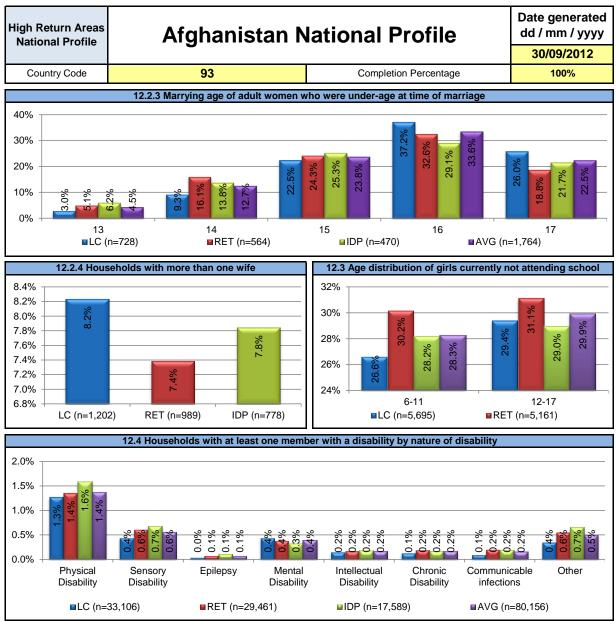
The survey found 2,704 people living with a disability of which 59.7% were male. The most common disabilities were reported to be either physical (40.6%) or sensory (16.5%) in nature. 54.4% of disabled local community, 55.1% of disabled returnees and 56.7% of disabled IDPs were adults aged 18-59 years. In the region of one-fifth of disabled people in all three groups were aged 60 years and over.

Of the 13,909 females aged 6-17 years, 29.0% of IDP females, 29.4% of local community females and 31.1% of returnee females are currently not attending school.













High Return Areas National Profile	Afghanistan N	Afghanistan National Profile					
Country Code	Country Code 93 Completion Percentage						

Among households surveyed, a total of 993 children were reported to be working and include 13 children aged 5-11 years and 284 children aged 12-17 years among local community households, 10 children aged 5-11 years and 376 children aged 12-17 years among returnee families, and 17 children aged 5-11 year and 293 children aged 12-17 years among IDP families.

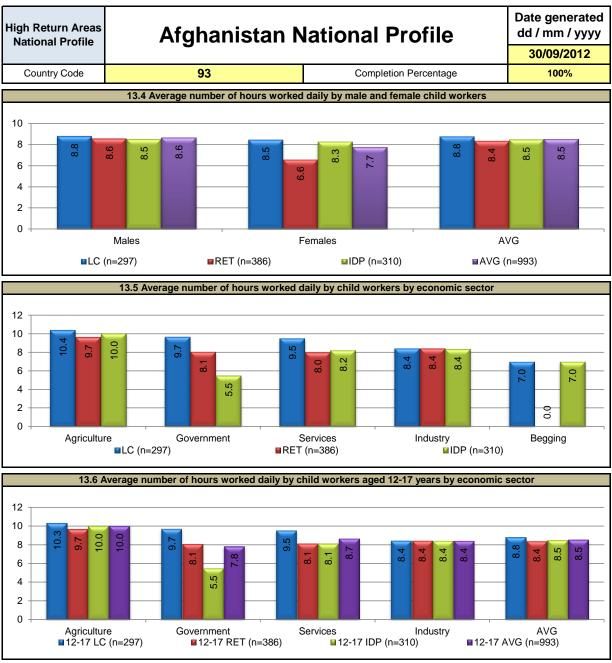
Child workers belonging to local community households were reported to be working on average of 8.8 hours per day with 50.5% of them were reported to be day labourers and 40.1% were self-employed. Child workers belonging to returnee households were reported to be working an average of 8.4 hours per day with 54.6% of returnee child workers reported to be day labourers and 32.2% were self-employed. Child workers of IDP families work an average of 8.5 hours per day and 45.2% were reported to be day labourers and 44.9% were self-employed.

Vast majority of children of each type of household were engaged in industry sector. The second most common sector for child workers among local community and returnee households is services sector and agriculture for IDP households

13.1 Distribution of child workers by age and gender													
100% 80% 60%							88.9%	88.1% 76.8%	84.8%				
40% 20% 0%	1.0%	2.9%	0.3%	1.6%	1.3%						o./%	17.7%	1.2%
Male 5-11		■RE	Female 5-11 Ma   ET (n=386) IDP (n=		ale 12-17 =310) ■AV		Female 12-17 G (n=993)						
		13.	2 Distrik	oution of	male ch	ild worke	ers by ag	ge and se	ector				
Mala Children		Day Labourer Salaried Worker			Employed Own Business		Unpaid Family		Total				
Male Children	Age Group	Number	%	Number	%	Number	%	Number	%	Number	%	Number	%
	5-11	5	38.5%	0	0.0%	7	53.8%	0	0.0%	0	0.0%	12	92.3%
LC (n=297)	12-17	142	50.0%	23	8.1%	96	33.8%	3	1.1%	0	0.0%	264	93.0%
	Total Children	147	49.5%	23	7.7%	103	34.7%	3	1.0%	0	0.0%	276	92.9%
	5-11	1	10.0%	0	0.0%	3	30.0%	0	0.0%	0	0.0%	4	40.0%
RET <i>(n</i> =386)	12-17	203	54.0%	33	8.8%	91	24.2%	11	2.9%	2	0.5%	340	90.4%
	Total Children	204	52.8%	33	8.5%	94	24.4%	11	2.8%	2	0.5%	344	89.1%
	5-11	2	11.8%	0	0.0%	11	64.7%	0	0.0%	0	0.0%	13	76.5%
IDP (n=310)	12-17	134	45.7%	23	7.8%	80	27.3%	1	0.3%	0	0.0%	238	81.2%
. ,	Total Children	136	43.9%	23	7.4%	91	29.4%	1	0.3%	0	0.0%	251	81.0%
	5-11	8	20.0%	0	0.0%	21	52.5%	0	0.0%	0	0.0%	29	72.5%
Total <i>(n</i> =993)	12-17	479	50.3%	79	8.3%	267	28.0%	15	1.6%	2	0.2%	842	88.4%
	Total Children	-	49.0%	79	8.0%	288	29.0%	15	1.5%	2	0.2%	871	87.7%
												<u> </u>	
	1			ution of f				<u> </u>		r		I -	
Female Children	Age Group	Day La		Salaried			<u> </u>	Own B		Unpaid	,		otal
		Number	%	Number	%	Number	%	Number	%	Number	%	Number	%
LO (n. 207)	5-11	0	0.0%	0	0.0%	1	7.7%	0	0.0%	0	0.0%	1	7.7%
LC <i>(n=297)</i>	12-17 Tatal Children	3	1.1%	1	0.4%	15	5.3%	1	0.4%	0	0.0%	20	7.0%
	Total Children	3	1.0%	1	0.3%	16	5.4%	1	0.3%	0	0.0%	21	7.1%
	5-11	0	0.0%	0	0.0%	6	60.0%	0	0.0%	0	0.0%	6	60.0%
RET <i>(n=386)</i>	12-17	7	1.9%	5	1.3%	24	6.4%	0	0.0%	0	0.0%	36	9.6%
	Total Children	7	1.8%	5	1.3%	30	7.8%	0	0.0%	0	0.0%	42	10.9%
IDP (n=310)	5-11	0	0.0%	0	0.0%	4	23.5%	0	0.0%	0	0.0%	4	23.5%
	12-17	4	1.4%	3	1.0%	44	15.0%	4	1.4%	0	0.0%	55	18.8%
	Total Children		1.3%	3	1.0%	48	15.5%	4	1.3%	0	0.0%	59	19.0%
	5-11	0	0.0%	0	0.0%	11	27.5%	0	0.0%	0	0.0%	11	27.5%
Total <i>(n</i> =993)	12-17	14	1.5%	9	0.9%	83	8.7%	5	0.5%	0	0.0%	111	11.6%
	Total Children	14	1.4%	9	0.9%	94	9.5%	5	0.5%	0	0.0%	122	12.3%











High Return Areas National Profile	Afghanistan N	Date generated dd / mm / yyyy				
	)	30/09/2012				
Country Code	93	Completion Percentage	100%			
14. SAFETY AND SECURITY						

The security Situation in the district was described as "moderately secure" by 80.1% of local community households, 77.7% of returnee households and 69.5% of IDP households. IDP households (22.7%) were more likely to describe the district as either "not secure, not insecure" or "moderately insecure" compared to 15.5% of local community and 16.4% of IDP households.

With regard to safety, 75.3% of local community households, 72.2% of returnee and 69.6% of IDP households either "rarely" or "sometimes" fear for their personal safety and security or that of family. A further 14.9% of local community households, 21.6% of returnee and 21.5% of IDP households "never" fear for their personal safety and security or that of family. More local community households (9.8%) and IDP households (8.8%) "Mostly" or "often" fear for their personal safety and security or that of family bouseholds (8.8%) (6.2%).

On the subject of policing, 78.9% of local community households, 75.5% of returnee households and 70.4% of IDP households are "moderately satisfied" with the police. Proportionally more IDP households (21.1%) are "not satisfied/not dissatisfied" or "moderately dissatisfied" compared to 14.7% of local community households and 16.6% of returnee households.

Of the 9,227 households surveyed in Afghanistan, 194 local community households, 91 IDP households and 174 returnee households had experienced some form of violence in the three months prior to being surveyed.

