M UNHCR The UN Refugee Agency

TANZANIA - Nyarugusu Camp Profile - 30 June 2017

Population of Concern : 139,631

BURUND

0-4

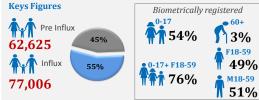
Burundi

DR Congo

Camp overview



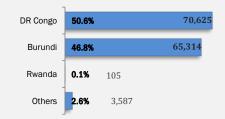
Demography



Biometrically Registered Population Growth

70,177	71,179	72,245	72,789	73,542	77,006
35,721	36,200	36,720	36,993	37,383	39,151
34,456	34,979	35,525	35,796	36,159	37,855
22,809	22,944	23,011	23,267	23,364	23,497
Jan-17	Feb-17	Mar-17	Apr-17	May-17	Jun-17
	- Individua	I — F	·N	і — н	н

Countries of Origin of Population of Concern

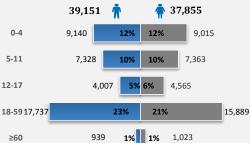


5 BURUND Geita Nyarugusu Kigoma DEMOCRATI Tabo REPUBLIC OF CONGO Kigoma Average Number of New Arrivals per Day

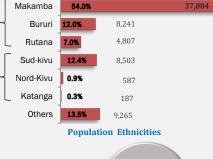
Situation

Kagera

MAR-17 IAN-17 FFB-17 APR-17 MAY-17 IIIN-17 Age & Gender Breakdown of Biom. Reg. Refugees



Localites of Origin of Registered Refugees



Camp Opened: 16 November 1996

Background

The Camp was opened in November 1996 to host Persons of Concern fleeing conflicts in DRC. Prior to April 2015, the camp hosted 65,000 DRC and 2.400 Burundian Persons of Concern. 84.961 Burundians arrived between April and October 2015 were being hosted in Nyarugusu before relocation of close to 40,000 Burundian refugees to Nduta and Mtendeli between October 2015 and February 2016 respectively. The camp continues to receive Asylum Seekers mainly from DRC, amidst a resettlement process that is mainly targeting Congolese who arrived in Tanzania between 1994 and 2005.

Sector overview

						Repor	ting Period : June 2017	
	Sector	Indicator	Minimum Standard	Target	Achieved		Actors	
🚮 сссм	CCCM	% of families receiving CRIs	100%	60%	0	100%	UNHCR, NRC	
	CCCM	% of actors regularly participating in CCCM meetings		100%	0	79%		
Protection	Protection	% of PoCs registered and documentation issued according to UNHCR standards	100%	100%	Ø	100%	UNHCR, IRC	
	# of individuals who received SGBV MSR support		1,550	8	658			
Shelter	% of households living in adequate dwellings (Transitional Shelters)		51%	0	42%	AIRD		
	# of Km of road constructed and maintained		43.3	\bigcirc	43.3			
wash	# litres of safe drinking water per persons per day	15	20	0	19	OXFAM		
	% of households with family latrines		40%	\bigcirc	51%			
Food	Food	% of refugees receive timely monthly food assistance	100%	100%	0	99.9%	ADRA. WFP	
	% of required food quantity distributed (2,100 kcal)	100%	100%	0	88.8%	ADIA, WFF		
Tealth #	Crude Mortality Rate (CMR) - per 1,000 population/month	<1	0.7	\bigcirc	0.3	MSF-CH,		
	Consultation per clinician per day	<50	50	\bigcirc	46	TRCS		
Education	% of children aged 6-14 yrs enrolled in primary education	100%	75%	\bigcirc	88%	IRC		
	% of children aged 15-18 enrolled in secondary education	100%	50%	8	11%			
Livelihood	Livelihood	# of start-up kits/cash provided		1,343	8	332	GNTZ, IRC,	
	# of refugee micro entrepreneurs supported		4,400	8	897	OXFAM		
\odot	Target reach	ed or exceeded () Target borderline (≥75% of the target)	🙆 Targ	et not met ([<75%	of the tar	get)	

Current Services

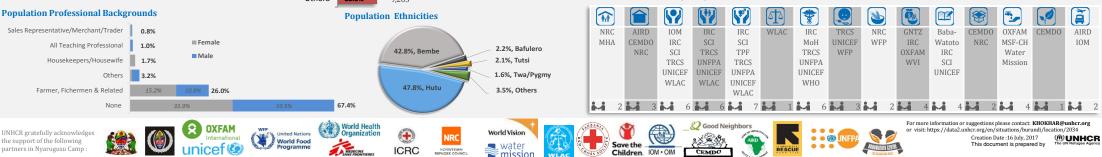
Following Services are available in the camp:

One (1) Hospital, two (2) Health Centers, five (5) Health Posts; Twenty (20) Primary Schools (12 for the congolease population and 8 for the burudian population); Six (6) Secondary Schools (4 for the congolese population and 2 for the burundian population); Three (3) Youth and two (2) Women's Centers; Three (3) Distribution Centers; Two (2) Police Posts; One (1) Common Market; Two (2) Community based Rehabilitation Centers; 148 Solars Streets lights.

Community Organization

The camp community is organized around 3 levels of entities (Zones, Villages and Clusters) and managed by an Excutive Commit tee. We have one Leader for each community entity and a total of 783 community Leaders.

Who does What and Where (3W)



United Nations TANZANIA

Camp Phase : Emergency

